


REACHING NEW





LIVE ON CLOUD NINE

Two exquisite towers close to vibrant Downtown Dubai with high-end finishes and a unique charm that is truly unparalleled.



THE HIGHEST BENCHMARKS

As a renowned developer, we endeavour to curate highly desirable locations, to realize our vision of elevating the lives of residents through thoughtfully crafted living spaces.






GET HIGH ON LIFE

Whether marvelling at the golden sunset glistening on Dubai Canal during the day, or the city lights sparkling at night, life has never looked or felt so sensual.



ENHANCE YOUR ASPIRATIONS

Relish a new level of luxury at a pre-eminent address. The height of contemporary living in 64 stories of world-class craftsmanship.



THE PEAK OF



P E R F E C T I O N




THE HEIGHT OF SHEER CLASS

Bespoke residences that feature full-height windows to maximize all-encompassing views.

BEAT THE SUN AS YOU TAKE A DIP

Take a plunge in a state-of-the art swimming pool or work on those tan lines by the poolside, the choice is yours.





UPLIFT YOUR SPIRITS

Be your best self, courtesy of a fully equipped gym that promises exceptional facilities, designed to relieve the stresses of the day, every day.

RELAX YOUR BODY. REFINE YOUR SENSES

Elegant, opulent yet still practical, a premium apartment featuring a new level of refinement awaits you, every day.





RAISE A TOAST AMONGST FRIENDS

Capture the pulse of the city, where leisure and pleasure seamlessly blend into magical moments within the Hartland community.

HOP A LITTLE, JUMP A LITTLE

Specially carved out areas for the little ones in the family to play to their hearts' content. Uninterrupted.





IDEAL SPACES TO SOCIALISE

Connect with people as discerning as you are. Meet others who share the same interest as you do, or simply enjoy the feeling of being part of a community.



1-3.5 Bedroom Bespoke Luxury Apartments Starting from

AED 1.22 Million*

PAYMENT PLAN

60%

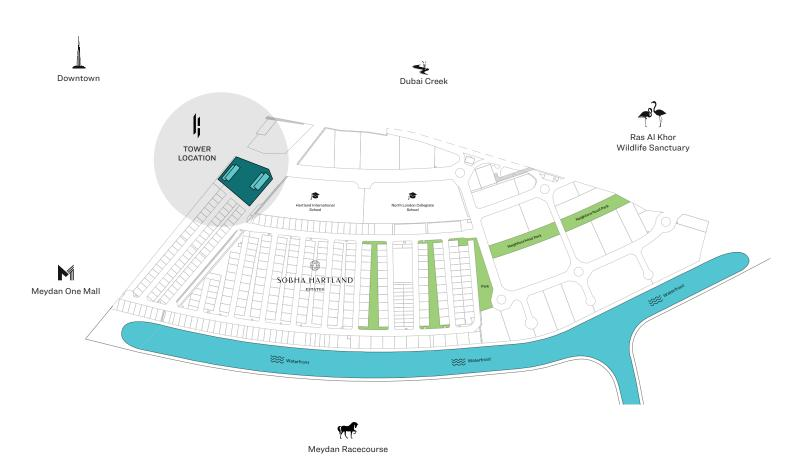
 $\hbox{During Construction}$

40%

On Completion







APARTMENT FEATURES



Landmark views



Covered car parking

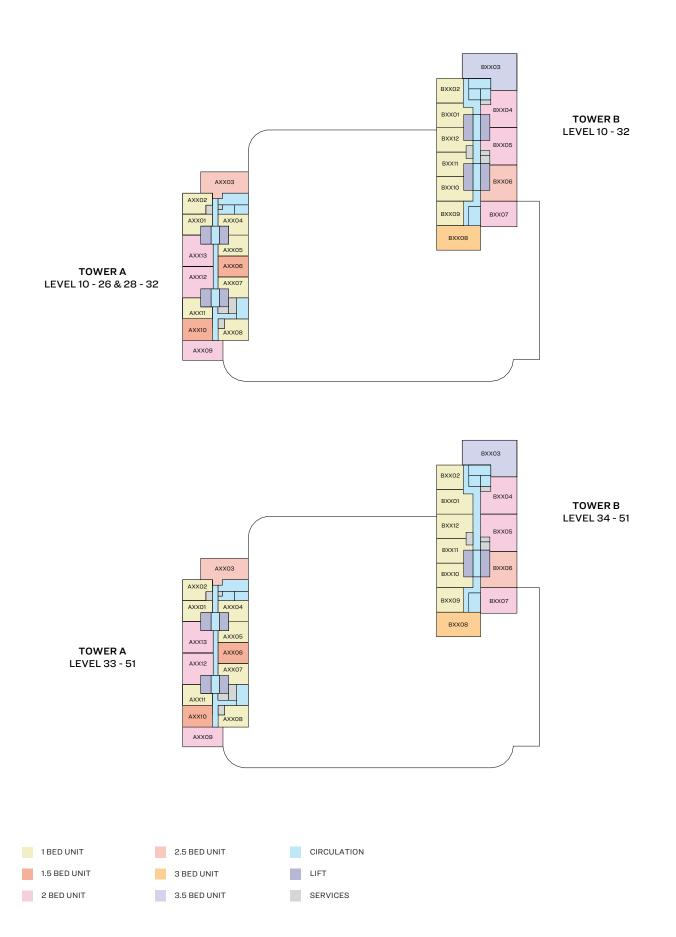


Fully fitted kitchens



Bedroom wardrobe in all units





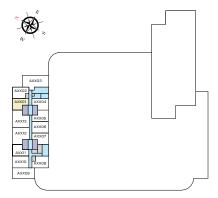
TOWER AUNIT PLANS

TOTAL SALEABLE AREA

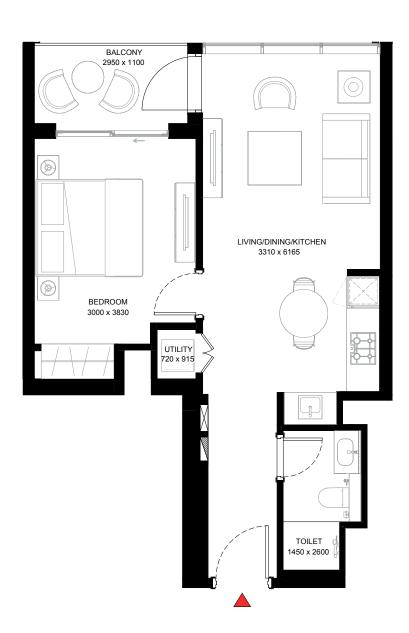
SUITE = 553.48 SQ.FT. BALCONY = 57.59 SQ.FT. TOTAL = 611.07 SQ.FT.

UNIT

TYPE A (with balcony)



LEVEL 10 - 26 & 28 - 51



List of unit numbers with this unit plan:

VIEWS

Burj Khalifa, Downtown, Dubai Water Canal

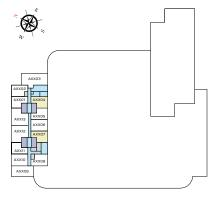
A1001, A1101, A1201, A1301, A1401, A1501, A1601, A1701, A1801, A1901, A2001, A2101, A2201, A2301, A2401, A2501, A2601, A2601, A2801, A2901, A3001, A3101, A3201, A3301, A3401, A3501, A3601, A3701, A3801, A3901, A4001, A4101, A4201, A4301, A4401, A4501, A4601, A4701, A4801, A4901, A5001, A5101, A3201, A3201,

TYPE A (with balcony) - VARIANT 1

TOTAL SALEABLE AREA

SUITE = 553.48 SQ.FT. BALCONY = 57.59 SQ.FT. TOTAL = 611.07 SQ.FT.

UNIT



LEVEL 10 - 26 & 28 - 51



VIEWS

Ras Al Khor Sanctuary, Hartland, Amenities A1004, A1007, A1104, A1107, A1204, A1207, A1304, A1307

Ras Al Khor Sanctuary, Hartland

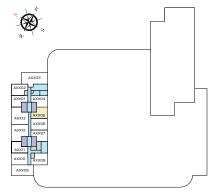
A1404, A1407, A1504, A1507, A1604, A1607, A1704, A1707, A1804, A1807, A1904, A1907, A2004, A2007, A2104, A2107, A2204, A2207, A2304, A2307, A2404, A2407, A2504, A2507, A2604, A2607, A2804, A2807, A2904, A2907, A3004, A3007, A3104, A3107, A3204, A3207, A3304, A3307, A3404, A3407, A3504, A3507, A3604, A3607, A3704, A3707, A3804, A3807, A3904, A3907, A4004, A4007, A4104, A4107, A4204, A4207, A4304, A4307, A4404, A4407, A4504, A4507, A4604, A4607, A4704, A4707, A4804, A4807, A4904, A4907, A5004, A5007, A5104, A5107

Disclaimer: 1. All dimensions are in metric, measured to wall finishes. 2. All materials, dimensions & drawings are approximate. 3. Information is subject to change without notice, at developer's absolute discretion. 4. Actual area may vary from the stated area. 5. Drawing are not to scale. 6. All images used are for illustrative purpose only and do not represent the actual size, features, specifications, fittings and furnishings. 7. The developer reserves the right to make revisions/ alterations, at its absolute discretion, without any liability whatsoever.

TYPE A (with balcony) - VARIANT 2

TOTAL SALEABLE AREA

SUITE = 553.48 SQ.FT. BALCONY = 57.59 SQ.FT. TOTAL = 611.07 SQ.FT.



LEVEL 10 - 26 & 28 - 51



UNIT



List of unit numbers with this unit plan:

VIEWS

Ras Al Khor Sanctuary, Hartland, Amenities A1005, A1105, A1205, A1305

Ras Al Khor Sanctuary, Hartland

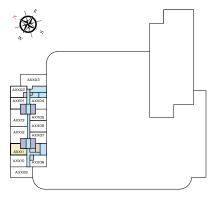
A1405, A1505, A1605, A1705, A1805, A1905, A2005, A2105, A2205, A2205, A2305, A2405, A2505, A2605, A2805, A2905, A3005, A3105, A3205, A3305, A3405, A3505, A3605, A3605, A3705, A3805, A3905, A4005, A4105, A4205, A4305, A4405, A4505, A4605, A4705, A4805, A4905, A5005, A5105, A5105,

TYPE A (with balcony) - VARIANT 3

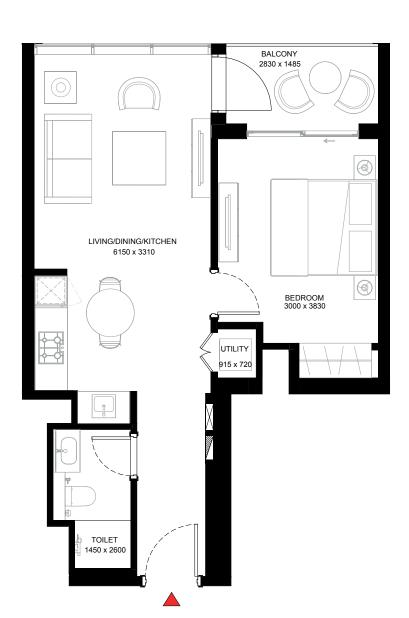
TOTAL SALEABLE AREA

SUITE = 553.48 SQ.FT. BALCONY = 57.59 SQ.FT. TOTAL = 611.07 SQ.FT.

UNIT



LEVEL 10 - 26 & 28 - 51



List of unit numbers with this unit plan:

VIEWS

Burj Khalifa, Downtown, Dubai Water Canal

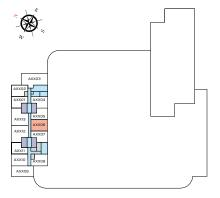
A1011, A1111, A1211, A1311, A1411, A1511, A1611, A1711, A1811, A1911, A2011, A2111, A2211, A2311, A2411, A2511, A2611, A2611, A2811, A2911, A3011, A3111, A3211, A3311, A3411, A3511, A3611, A3711, A3811, A3911, A4011, A4111, A4211, A4311, A4411, A4511, A4611, A4711, A4811, A4911, A5011, A5111

TYPE A (with powder room + balcony)

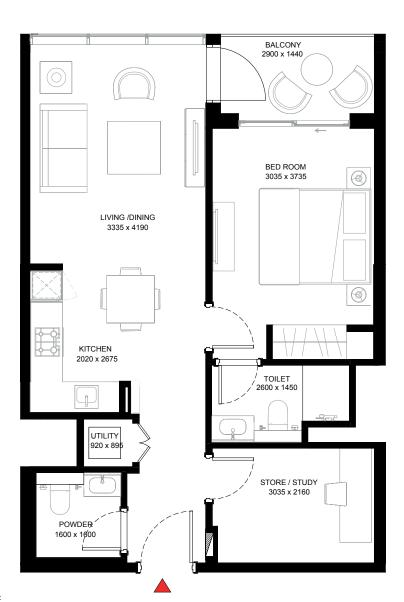
TOTAL SALEABLE AREA

SUITE = 661.87 SQ.FT. BALCONY = 57.59 SQ.FT. TOTAL = 719.46 SQ.FT.

UNIT



LEVEL 10 - 26 & 28 - 51



List of unit numbers with this unit plan:

VIEWS

Ras Al Khor Sanctuary, Hartland, Amenities A1006, A1106, A1206, A1306

Ras Al Khor Sanctuary, Hartland

A1406, A1506, A1606, A1706, A1806, A1906, A2006, A2106, A2206, A2306, A2406, A2506, A2606, A2806, A2906, A3006, A3106, A3206, A3306, A3406, A3506, A3606, A3606, A3706, A3806, A3906, A4006, A4106, A4206, A4306, A4406, A4506, A4606, A4706, A4806, A4906, A5106, A5106,

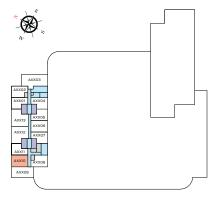
Disclaimer: 1. All dimensions are in metric, measured to wall finishes. 2. All materials, dimensions & drawings are approximate. 3. Information is subject to change without notice, at developer's absolute discretion. 4. Actual area may vary from the stated area. 5. Drawing are not to scale. 6. All images used are for illustrative purpose only and do not represent the actual size, features, specifications, fittings and furnishings. 7. The developer reserves the right to make revisions/ alterations, at its absolute discretion, without any liability whatsoever.

TOTAL SALEABLE AREA

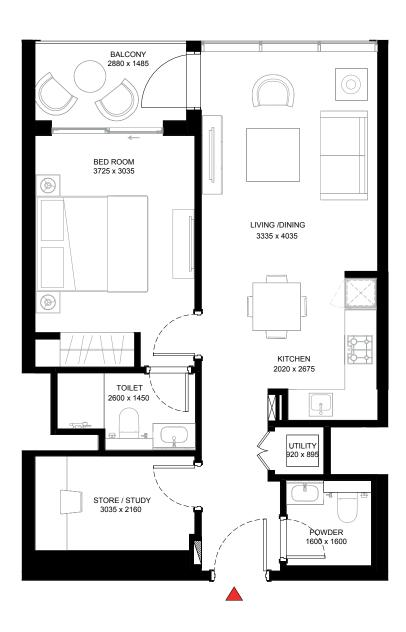
SUITE = 661.77 SQ.FT. BALCONY = 57.59 SQ.FT. TOTAL = 719.36 SQ.FT.

UNIT

TYPE A (with powder room + balcony) - VARIANT 1



LEVEL 10 - 26 & 28 - 51



List of unit numbers with this unit plan:

VIEWS

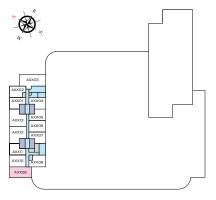
Burj Khalifa, Downtown, Dubai Water Canal

A1010, A1110, A1210, A1310, A1410, A1510, A1610, A1710, A1810, A1910, A2010, A2110, A2210, A2310, A2410, A2510, A2610, A2810, A2910, A3010, A3110, A3210, A3310, A3410, A3510, A3610, A3710, A3810, A3910, A4010, A4110, A4210, A4310, A4410, A4510, A4610, A4710, A4810, A4910, A5010, A5010,

TYPE A (with balcony)

TOTAL SALEABLE AREA

SUITE = 893.94 SQ.FT. BALCONY = 56.73 SQ.FT. TOTAL = 950.67 SQ.FT.



LEVEL 10 - 26 & 28 - 51







List of unit numbers with this unit plan:

VIEWS

Burj Khalifa, Downtown, Dubai Water Canal, Hartland, Amenities A1009, A1109, A1209, A1309

Burj Khalifa, Downtown, Dubai Water Canal, Hartland

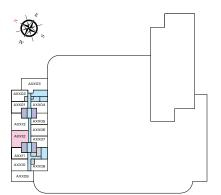
A1409, A1509, A1609, A1709, A1809, A1909, A2009, A2109, A2209, A2309, A2409, A2509, A2609, A2809, A2909, A3009, A3109, A3209, A3309, A3409, A3509, A3609, A3609, A3709, A3809, A3909, A4009, A4109, A4209, A4309, A4409, A4509, A4609, A4709, A4809, A4909, A5109, A5109,

Disclaimer: 1. All dimensions are in metric, measured to wall finishes. 2. All materials, dimensions & drawings are approximate. 3. Information is subject to change without notice, at developer's absolute discretion. 4. Actual area may vary from the stated area. 5. Drawing are not to scale. 6. All images used are for illustrative purpose only and do not represent the actual size, features, specifications, fittings and furnishings. 7. The developer reserves the right to make revisions/ alterations, at its absolute discretion, without any liability whatsoever.

TYPE B (with balcony)

TOTAL SALEABLE AREA

SUITE = 854.22 SQ.FT. BALCONY = 113.45 SQ.FT. TOTAL = 967.67 SQ.FT.



LEVEL 10 - 26 & 28 - 51







List of unit numbers with this unit plan:

VIEWS

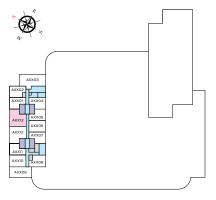
Burj Khalifa, Downtown, Dubai Water Canal

A1012, A1112, A1212, A1312, A1312, A1412, A1512, A1612, A1712, A1812, A1912, A2012, A2112, A2212, A2312, A2412, A2512, A2612, A2812, A2912, A3012, A3112, A3212, A3312, A3412, A3512, A3612, A3712, A3812, A3912, A4012, A4112, A4212, A4312, A4412, A4512, A4612, A4712, A4812, A4912, A5012, A5112, A5012, A5012,

TYPE B (with balcony) - VARIANT 1

TOTAL SALEABLE AREA

SUITE = 854.22 SQ.FT. BALCONY = 113.45 SQ.FT. TOTAL = 967.67 SQ.FT.



LEVEL 10 - 26 & 28 - 51







List of unit numbers with this unit plan:

VIEWS

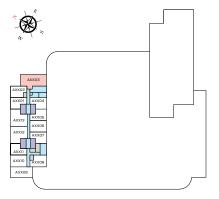
Burj Khalifa, Downtown, Dubai Water Canal

A1013, A1113, A1213, A1313, A1413, A1513, A1613, A1713, A1813, A1913, A2013, A2113, A2213, A2313, A2413, A2513, A2613, A2813, A2913, A3013, A3113, A3213, A3313, A3413, A3513, A3613, A3713, A3813, A3913, A4013, A4113, A4213, A4313, A4413, A4513, A4613, A4713, A4813, A4913, A5013, A5113, A5013, A5013,

TYPE A (with powder room + balcony)

TOTAL SALEABLE AREA

SUITE = 1,117.51 SQ.FT. BALCONY = 55.54 SQ.FT. TOTAL = 1,173.05 SQ.FT.



LEVEL 10 - 26 & 28 - 51







List of unit numbers with this unit plan:

VIEWS

Burj Khalifa, Downtown, Dubai Water Canal, Ras Al Khor Sanctuary, Hartland, Amenities A1003, A1003, A1203, A1303

Burj Khalifa, Downtown, Dubai Water Canal, Ras Al Khor Sanctuary, Hartland

A1403, A1503, A1603, A1703, A1803, A1903, A2003, A2103, A2203, A2303, A2403, A2503, A2603, A2803, A2903, A3003, A3103, A3203, A3303, A3403, A3503, A3603, A3703, A3803, A3903, A4003, A4103, A4203, A4303, A4403, A4503, A4603, A4703, A4803, A4903, A5103, A5103,

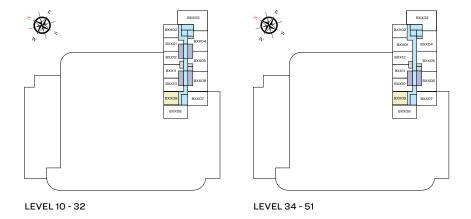
Disclaimer: 1. All dimensions are in metric, measured to wall finishes. 2. All materials, dimensions & drawings are approximate. 3. Information is subject to change without notice, at developer's absolute discretion. 4. Actual area may vary from the stated area. 5. Drawing are not to scale. 6. All images used are for illustrative purpose only and do not represent the actual size, features, specifications, fittings and furnishings. 7. The developer reserves the right to make revisions/ alterations, at its absolute discretion, without any liability whatsoever.

TOWER BUNIT PLANS

TOTAL SALEABLE AREA

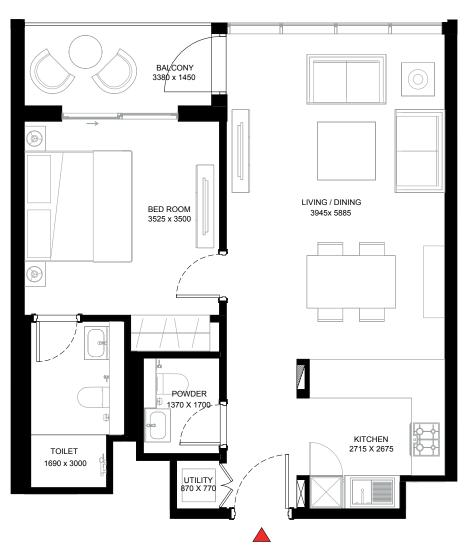
SUITE = 676.51 SQ.FT. BALCONY = 66.63 SQ.FT. TOTAL = 743.14 SQ.FT.

TYPE D (with powder room + balcony)





UNIT



List of unit numbers with this unit plan:

VIEWS

Burj Khalifa, Downtown, Dubai Water Canal, Amenities B1009, B1109, B1209, B1309

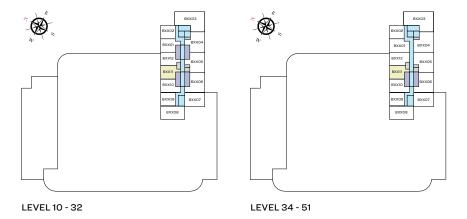
Burj Khalifa, Downtown, Dubai Water Canal

81409, 81509, 81609, 81709, 81809, 81909, 82009, 82109, 82209, 82309, 82409, 82509, 82609, 82709, 82809, 82909, 83009, 83109, 83209, 83409, 83509, 83609, 83709, 83809, 83909, 84009, 84209, 84309, 84509, 84509, 84609, 84709, 84809, 84909, 85009, 85109

TYPE E (with powder room + balcony)

TOTAL SALEABLE AREA

SUITE = 788.13 SQ.FT. BALCONY = 66.84 SQ.FT. TOTAL = 854.97 SQ.FT.





UNIT



List of unit numbers with this unit plan:

VIEWS

Burj Khalifa, Downtown, Dubai Water Canal, Amenities B1011, B1111, B1211, B1311

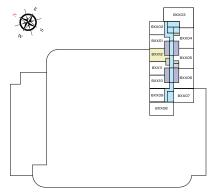
Burj Khalifa, Downtown, Dubai Water Canal

B1411, B1511, B1611, B1711, B1811, B1911, B2011, B2111, B2211, B2311, B2411, B2511, B2611, B2711, B2811, B2911, B3011, B3111, B3211, B3411, B3511, B3611, B3711, B3811, B3911, B4011, B4111, B4211, B4311, B4411, B4511, B4611, B4711, B4811, B4911, B5011, B5011, B5111

TYPE E (with powder room + balcony) - VARIANT 1

TOTAL SALEABLE AREA

SUITE = 788.13 SQ.FT. BALCONY = 66.84 SQ.FT. TOTAL = 854.97 SQ.FT.



LEVEL 10 - 32



UNIT



List of unit numbers with this unit plan:

VIEWS

Burj Khalifa, Downtown, Dubai Water Canal, Amenities B1012, B1112, B1212, B1312

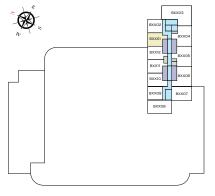
Burj Khalifa, Downtown, Dubai Water Canal

B1412, B1512, B1612, B1712, B1812, B1912, B2012, B2112, B2212, B2312, B2412, B2512, B2612, B2712, B2812, B2912, B3012, B3112, B3212, B3012, B3012,

TYPE F (with powder room + balcony)

TOTAL SALEABLE AREA

SUITE = 770.70 SQ.FT. BALCONY = 66.41 SQ.FT. TOTAL = 837.11 SQ.FT.



LEVEL 10 - 32







List of unit numbers with this unit plan:

VIEWS

Burj Khalifa, Downtown, Dubai Water Canal, Amenities B1001, B1101, B1201, B1301

Burj Khalifa, Downtown, Dubai Water Canal

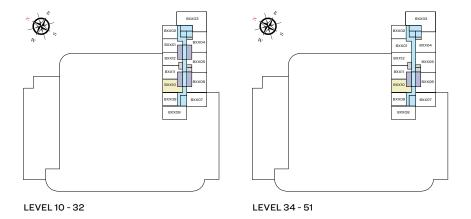
B1401, B1501, B1601, B1701, B1801, B1901, B2001, B2101, B2201, B2301, B2401, B2501, B2601, B2701, B2801, B2901, B3001, B3101, B3201, B3201,

Disclaimer: 1. All dimensions are in metric, measured to wall finishes. 2. All materials, dimensions & drawings are approximate. 3. Information is subject to change without notice, at developer's absolute discretion. 4. Actual area may vary from the stated area. 5. Drawing are not to scale. 6. All images used are for illustrative purpose only and do not represent the actual size, features, specifications, fittings and furnishings. 7. The developer reserves the right to make revisions/ alterations, at its absolute discretion, without any liability whatsoever.

TYPE G (with powder room + balcony)

TOTAL SALEABLE AREA

SUITE = 779.52 SQ.FT. BALCONY = 66.84 SQ.FT. TOTAL = 846.36 SQ.FT.





UNIT



List of unit numbers with this unit plan:

VIEWS

Burj Khalifa, Downtown, Dubai Water Canal, Amenities B1010, B1110, B1210, B1310

Burj Khalifa, Downtown, Dubai Water Canal

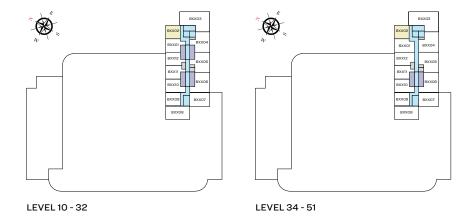
B1410, B1510, B1610, B1710, B1810, B1910, B2010, B2010, B2210, B2210, B2310, B2410, B2510, B2610, B2710, B2810, B2910, B3010, B3110, B3210, B3410, B3510, B3610, B3710, B3810, B3910, B4010, B4110, B4210, B4310, B4410, B4510, B4610, B4710, B4810, B4910, B5010, B5110

Disclaimer: 1. All dimensions are in metric, measured to wall finishes. 2. All materials, dimensions & drawings are approximate. 3. Information is subject to change without notice, at developer's absolute discretion. 4. Actual area may vary from the stated area. 5. Drawing are not to scale. 6. All images used are for illustrative purpose only and do not represent the actual size, features, specifications, fittings and furnishings. 7. The developer reserves the right to make revisions/ alterations, at its absolute discretion, without any liability whatsoever.

TOTAL SALEABLE AREA

SUITE = 697.39 SQ.FT. BALCONY = 71.69 SQ.FT. TOTAL = 769.08 SQ.FT.

TYPE H (with powder room + balcony)





UNIT



VIEWS

Burj Khalifa, Downtown, Dubai Water Canal, Amenities B1002, B1102, B1202, B1302

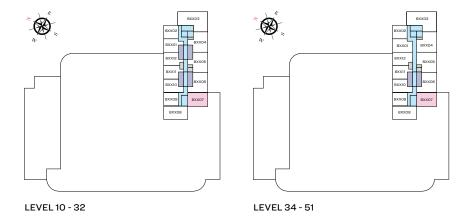
Burj Khalifa, Downtown, Dubai Water Canal

B1402, B1502, B1602, B1702, B1802, B1902, B2002, B2102, B2202, B2302, B2402, B2502, B2602, B2702, B2802, B2902, B3002, B3102, B3202, B3402, B3502, B3602, B3702, B3802, B3902, B4002, B4102, B4202, B4302, B4502, B4502, B4602, B4702, B4802, B4902, B5002, B5102

TYPE D (with balcony)

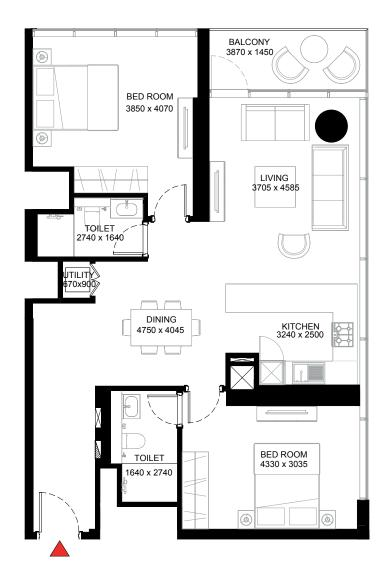
TOTAL SALEABLE AREA

SUITE = 1,008.26 SQ.FT. BALCONY = 65.34 SQ.FT. TOTAL = 1,073.60 SQ.FT.





UNIT



List of unit numbers with this unit plan:

VIEWS

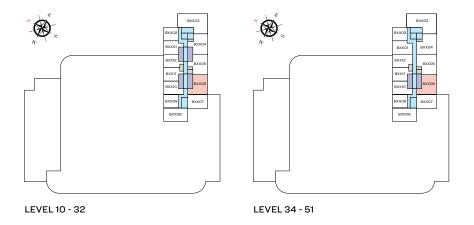
Ras Al Khor Sanctuary, Hartland

B1007, B1107, B1207, B1307, B1407, B1507, B1607, B1707, B1807, B1907, B2007, B2107, B2207, B2307, B2307, B2507, B2507, B2607, B2707, B2807, B2907, B3007, B3107, B3207, B3407, B3507, B3607, B3607, B3907, B4007, B4107, B4207, B4307, B4407, B4507, B4607, B4707, B4807, B4907, B5007, B5107

TYPE C (with maid room + balcony)

TOTAL SALEABLE AREA

SUITE = 1,202.54 SQ.FT. BALCONY = 67.92 SQ.FT. TOTAL = 1,270.46 SQ.FT.





UNIT



VIEWS

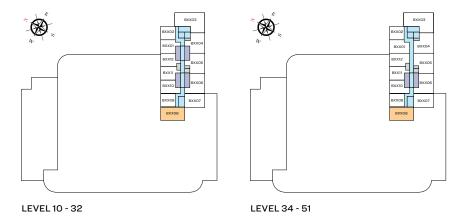
Ras Al Khor Sanctuary, Hartland

B1006, B1106, B1206, B1306, B1406, B1506, B1606, B1706, B1806, B1906, B2006, B2006, B2206, B2306, B2406, B2506, B2506, B2606, B2806, B2806,B4906, B5006, B5106

TYPE A (with maid room + balcony)

TOTAL SALEABLE AREA

SUITE = 1,180.05 SQ.FT. BALCONY = 66.41 SQ.FT. TOTAL = 1,246.46 SQ.FT.





UNIT



List of unit numbers with this unit plan:

VIEWS

Burj Khalifa, Downtown, Dubai Water Canal, Hartland, Amenities B1008, B1108, B1208, B1308

Burj Khalifa, Downtown, Dubai Water Canal

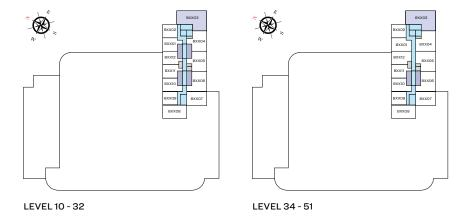
B1408, B1508, B1608, B1708, B1808, B1908, B2008, B2108, B2208, B2308, B2408, B2508, B2608, B2708, B2808, B2908, B3008, B3108, B3208, B3408, B3508, B3608, B3708, B3808, B3908, B4008, B4208, B4208, B4508, B4508, B4608, B4708, B4808, B4908, B5008, B5108

Disclaimer: 1. All dimensions are in metric, measured to wall finishes. 2. All materials, dimensions & drawings are approximate. 3. Information is subject to change without notice, at developer's absolute discretion. 4. Actual area may vary from the stated area. 5. Drawing are not to scale. 6. All images used are for illustrative purpose only and do not represent the actual size, features, specifications, fittings and furnishings. 7. The developer reserves the right to make revisions/ alterations, at its absolute discretion, without any liability whatsoever.

TYPE B (with maid room + balcony)

TOTAL SALEABLE AREA

SUITE = 1,807.05 SQ.FT. BALCONY = 80.84 SQ.FT. TOTAL = 1,887.89 SQ.FT.





UNIT



List of unit numbers with this unit plan:

VIEWS

Burj Khalifa, Downtown, Dubai Water Canal, Hartland

B1003, B1103, B1203, B1303, B1403, B1503, B1603, B1603, B1703, B1803, B1903, B2003, B2103, B2203, B2303, B2403, B2503, B2603, B2703, B2803, B2903, B3003, B3103, B3203, B3403, B3503, B3603, B3703, B3803, B3903, B4003, B4103, B4203, B4303, B4403, B4503, B4603, B4703, B4803, B4903, B5003, B5103