
CITY WALK Northline

FLOOR PLANS







CITY WALK Northline 1

16 10

IL DE

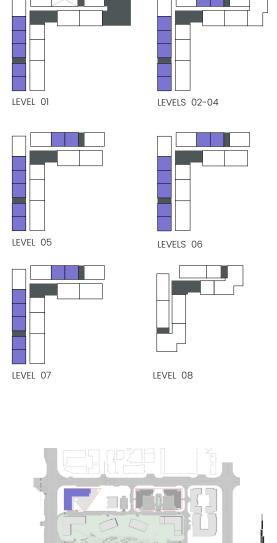
Million Ball



1 Bedroom

Apartment Type A

A.1, A.2, A.2(M), A.3, A.3(M), A.4, A.5, A.5(M), A.6, A.7, A.8



-0 CENTRAL PAR SEA VIEWS BURJ KHALIFA



209, 309, 409, 508, 608
106, 708
604M, 704M
108M, 211M, 311M, 411M, 510M, 610M, 710M
109, 212, 312, 412, 511, 611, 711
210, 310, 410, 509, 609

illustrative only. Final areas, orientation, dimensions, layout and materials may differ from those stated.

CITY WALK NORTHLINE



SUITE AREA		BALCON	Y AREA	TOTAL AREA		
SQM	SQFT	SQM	SQFT	SQM	SQFT	
62.3	670.60	10.26	110.44	72.56	781.04	
62.3	670.60	10.55	113.56	72.85	784.16	
62.47	672.43	10.82	116.47	73.29	788.89	
62.8	675.98	10.95	117.87	73.75	793.85	
63.18	680.07	10.62	114.31	73.80	794.38	
61.71	664.25	12.16	130.89	73.87	795.14	

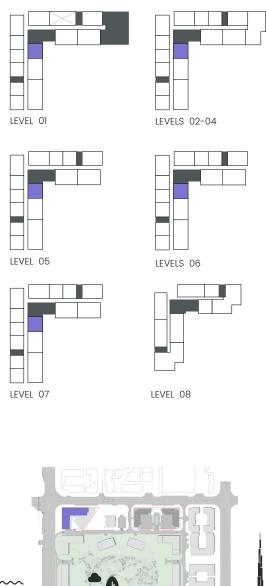
	SUITE AREA		BALCONY AREA		TOTAL AREA	
	SQM	SQFT	SQM	SQFT	SQM	SQFT
107, 709	61.71	664.25	12.46	134.12	74.17	798.37
205M, 305M, 405M, 504M	62.47	672.43	11.89	127.98	74.36	800.41
206M, 306M, 406M, 505M, 605M	62.3	670.60	12.16	130.89	74.46	801.49
705м	62.3	670.60	12.46	134.12	74.76	804.72
110, 213, 313, 413, 512, 612, 712	62.98	677.92	13.74	147.90	76.72	825.81





1 Bedroom

Apartment Type B B.1, B.2, B.3







illustrative only. Final areas, orientation, dimensions, layout and materials may differ from those stated.

CITY WALK NORTHLINE



UNIT NO	SUITE AREA		BALCONY AREA		TOTAL AREA	
	SQM	SQFT	SQM	SQFT	SQM	SQFT
216, 316, 416, 515, 615	73.65	792.77	8.21	88.37	81.86	881.14
715	73.65	792.77	8.55	92.03	82.20	884.80
113	73.65	792.77	13.16	141.65	86.81	934.42

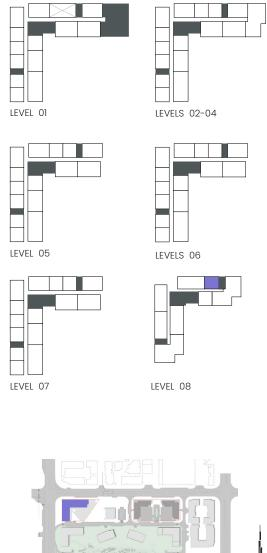
Units marked as "M" are mirrored in reality compared to the plan.





1 Bedroom

Apartment Type C C.1





illustrative only. Final areas, orientation, dimensions, layout and materials may differ from those stated.

CITY WALK NORTHLINE



	SUITE AREA		BALCONY AREA		TOTAL AREA	
	SQM	SQFT	SQM	SQFT	SQM	SQFT
803	52.82	568.55	12.95	139.39	65.77	707.95

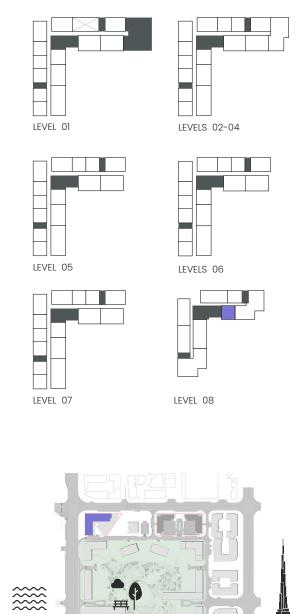
Units marked as "M" are mirrored in reality compared to the plan.





1 Bedroom

Apartment Type D D.1



CENTRAL PAR

SEA VIEWS

BURJ KHALIFA

illustrative only. Final areas, orientation, dimensions, layout and materials may differ from those stated.

CITY WALK NORTHLINE



	SUITE AREA		BALCONY AREA		TOTAL AREA	
	SQM	SQFT	SQM	SQFT	SQM	SQFT
801	61.94	666.72	16.00	172.22	77.94	838.95

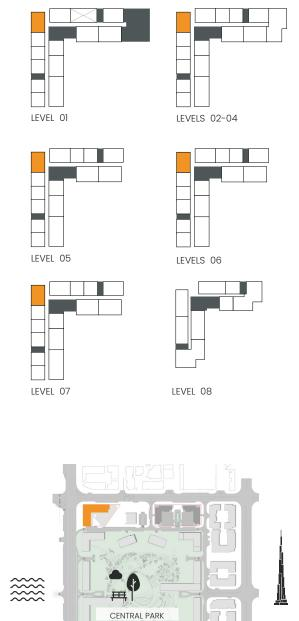
Units marked as "M" are mirrored in reality compared to the plan.





2 Bedroom

Apartment Type A A.1



SEA VIEWS

BURJ KHALIFA



illustrative only. Final areas, orientation, dimensions, layout and materials may differ from those stated.

CITY WALK NORTHLINE



UNIT NO	SUITE AREA		BALCONY AREA		TOTAL AREA	
	SQM	SQFT	SQM	SQFT	SQM	SQFT
105, 208, 308, 408, 507, 607, 707	95.83	1031.51	16.43	176.85	112.26	1208.37

Units marked as "M" are mirrored in reality compared to the plan.



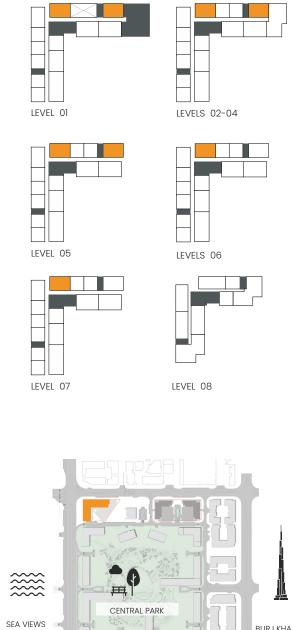






2 Bedroom

Apartment Type A A.2, A.3, A.4, A.5, A.7



BURJ KHALIFA

illustrative only. Final areas, orientation, dimensions, layout and materials may differ from those stated.

CITY WALK NORTHLINE



UNIT NO	SUITE AREA		BALCONY AREA		TOTAL AREA	
	SQM	SQFT	SQM	SQFT	SQM	SQFT
103M	94.53	1017.52	15.01	161.57	109.54	1179.09
204М, 304М, 404М	94.53	1017.52	16.80	180.84	111.33	1198.36
104	95.21	1024.84	17.83	191.92	113.04	1216.76
503M	96.25	1036.04	17.42	187.51	113.67	1223.54
207, 307, 407, 506, 606	95.21	1024.84	19.04	204.95	114.25	1229.79
706	95.21	1024.84	19.34	208.18	114.55	1233.02

Units marked as "M" are mirrored in reality compared to the plan.



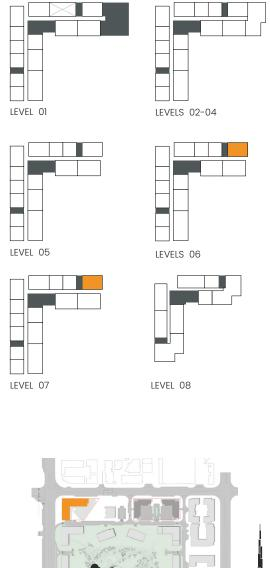






2 Bedroom

Apartment Type A A.6





illustrative only. Final areas, orientation, dimensions, layout and materials may differ from those stated.

CITY WALK NORTHLINE



UNIT NO	SUITE AREA		BALCONY AREA		TOTAL AREA	
	SQM	SQFT	SQM	SQFT	SQM	SQFT
603, 703	96.65	1040.34	16.04	172.65	112.69	1213.00

Units marked as "M" are mirrored in reality compared to the plan.



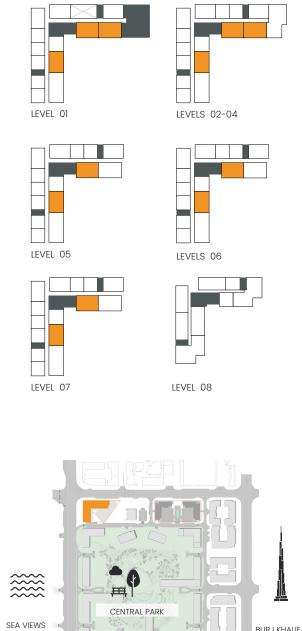






2 Bedroom

Apartment Type B B.1, B.2, B.3, B.4, B.5, B.6, B.9, B.10



BURJ KHALIFA



l	JNIT NO
2	15, 315, 415, 514, 614
7	14
2	02, 302, 402
2	01, 301, 401, 501, 601

illustrative only. Final areas, orientation, dimensions, layout and materials may differ from those stated.

CITY WALK NORTHLINE



SUITE AREA		BALCON	Y AREA	TOTAL AREA		
SQM	SQFT	SQM	SQFT	SQM	SQFT	
107.88	1161.22	21.50	231.43	129.38	1392.65	
107.88	1161.22	21.74	234.01	129.62	1395.23	
108.17	1164.34	22.22	239.18	130.39	1403.52	
108.34	1166.17	22.33	240.36	130.67	1406.53	

UNIT NO	SUITE AREA		BALCONY AREA		TOTAL AREA	
	SQM	SQFT	SQM	SQFT	SQM	SQFT
701	108.34	1166.17	22.67	244.02	131.01	1410.19
102	108.17	1164.34	28.10	302.47	136.27	1466.81
101	108.34	1166.17	30.66	330.02	139.00	1496.20
112	107.88	1161.22	41.11	442.51	148.99	1603.73



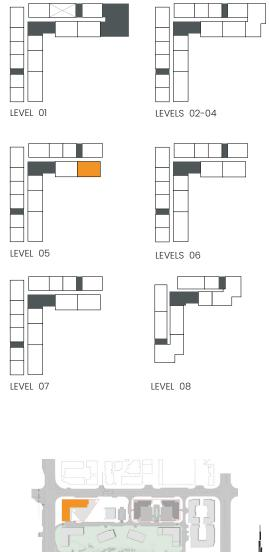






2 Bedroom

Apartment Type B B.7







illustrative only. Final areas, orientation, dimensions, layout and materials may differ from those stated.

CITY WALK NORTHLINE



	SUITE AREA		BALCONY AREA		TOTAL AREA	
	SQM	SQFT	SQM	SQFT	SQM	SQFT
502	108.68	1169.83	71.63	771.03	180.31	1940.86

Units marked as "M" are mirrored in reality compared to the plan.



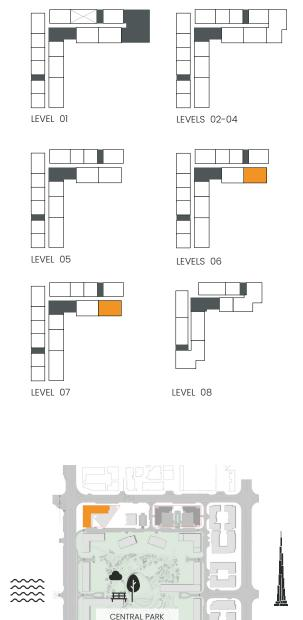






2 Bedroom

Apartment Type B B.8, B.11



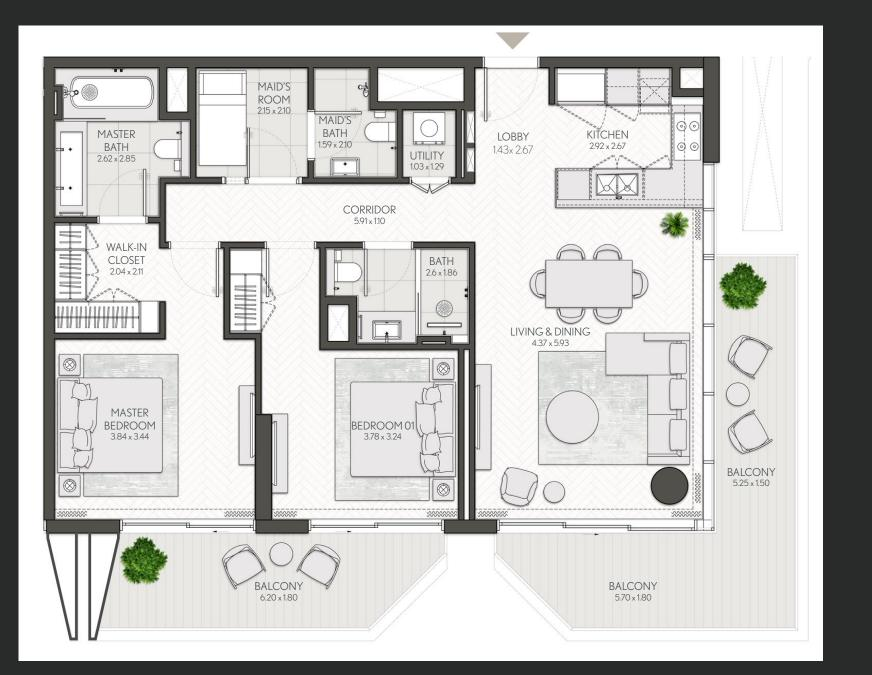
SEA VIEWS

BURJ KHALIFA



illustrative only. Final areas, orientation, dimensions, layout and materials may differ from those stated.

CITY WALK NORTHLINE



UNIT NO	SUITE AREA		BALCONY AREA		TOTAL AREA	
	SQM	SQFT	SQM	SQFT	SQM	SQFT
602	108.68	1169.83	30.07	323.67	138.75	1493.51
702	108.68	1169.83	30.41	327.33	139.09	1497.16

Units marked as "M" are mirrored in reality compared to the plan.



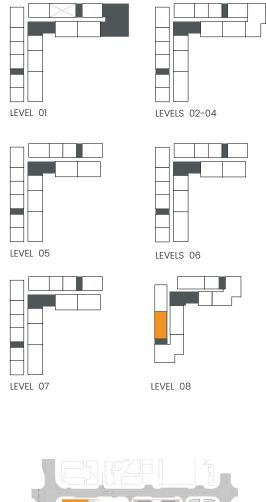







2 Bedroom

Apartment Type C C.1

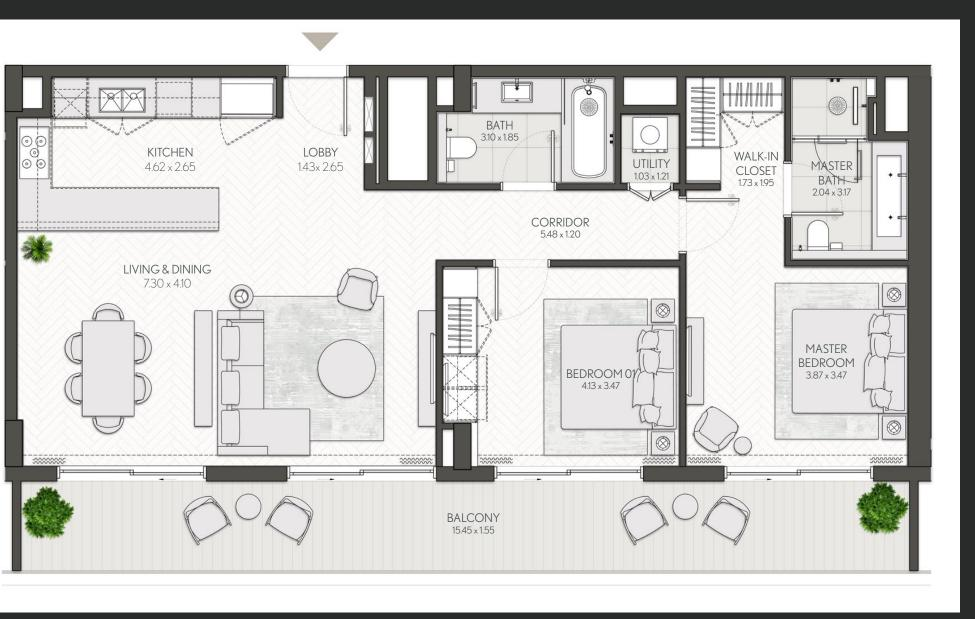






illustrative only. Final areas, orientation, dimensions, layout and materials may differ from those stated.

CITY WALK NORTHLINE



	SUITE AREA		BALCONY AREA		TOTAL AREA	
	SQM	SQFT	SQM	SQFT	SQM	SQFT
806	105.66	1137.32	26.78	288.26	132.44	1425.58

Units marked as "M" are mirrored in reality compared to the plan.



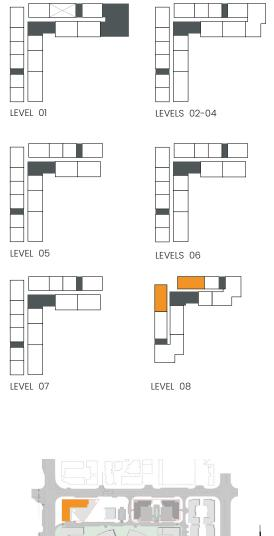






2 Bedroom

Apartment Type C C.2, C.3

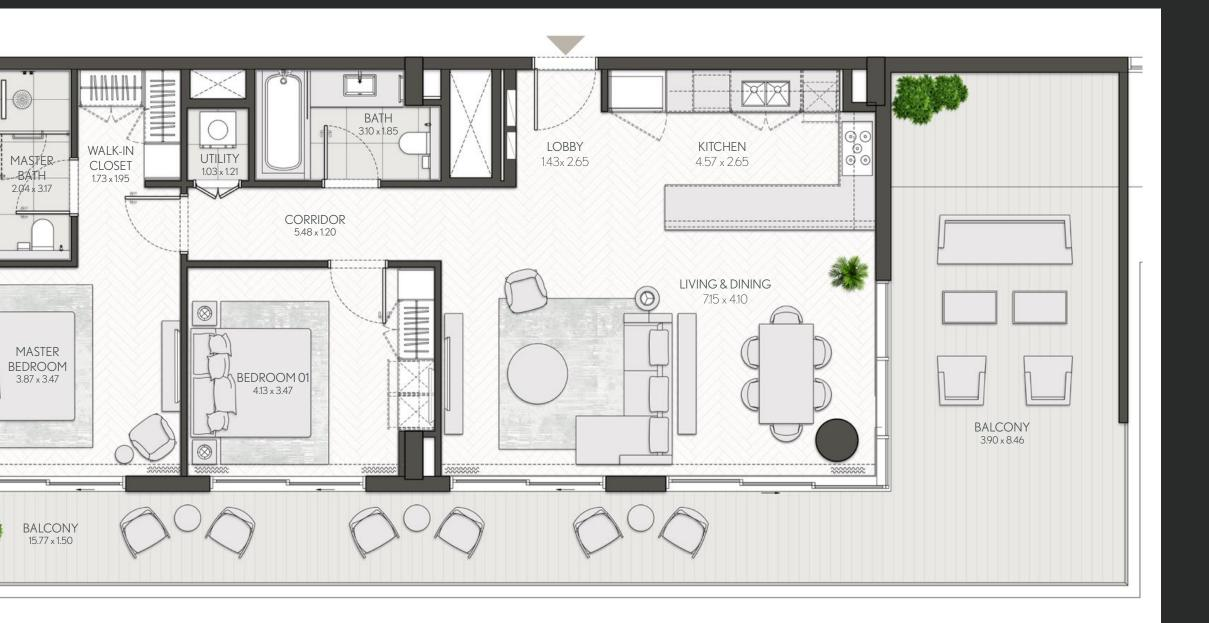






illustrative only. Final areas, orientation, dimensions, layout and materials may differ from those stated.

CITY WALK NORTHLINE



	SUITE AREA		BALCONY AREA		TOTAL AREA	
	SQM	SQFT	SQM	SQFT	SQM	SQFT
805M	104.53	1125.16	59.62	641.75	164.15	1766.91
804	105.83	1139.15	60.70	653.37	166.53	1792.53

Units marked as "M" are mirrored in reality compared to the plan.



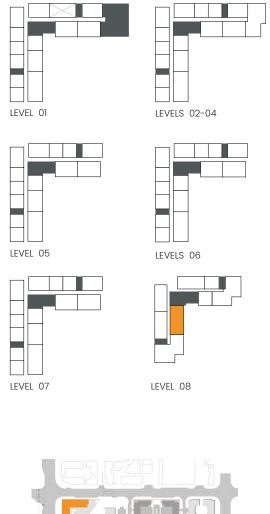






2 Bedroom

Apartment Type D D.1







illustrative only. Final areas, orientation, dimensions, layout and materials may differ from those stated.

CITY WALK NORTHLINE



UNIT NO	SUITE AREA		BALCONY AREA		TOTAL AREA	
	SQM	SQFT	SQM	SQFT	SQM	SQFT
808	124.3	1337.97	30.25	325.61	154.55	1663.58

Units marked as "M" are mirrored in reality compared to the plan.



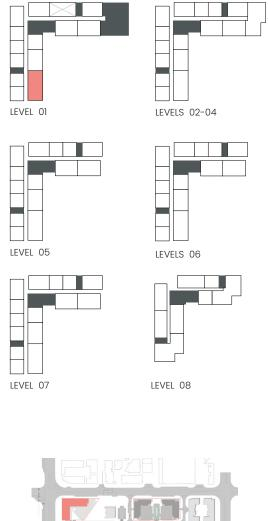







3 Bedroom

Apartment Type A A.1







illustrative only. Final areas, orientation, dimensions, layout and materials may differ from those stated.

CITY WALK NORTHLINE



UNIT NO	SUITE AREA		BALCONY AREA		TOTAL AREA	
	SQM	SQFT	SQM	SQFT	SQM	SQFT
111	145.67	1567.99	53.63	577.27	199.30	2145.27

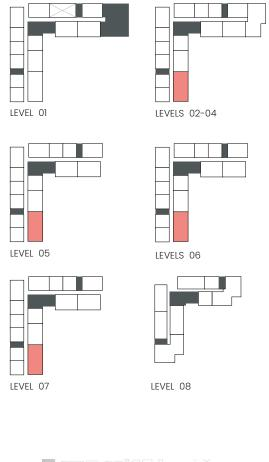
Units marked as "M" are mirrored in reality compared to the plan.

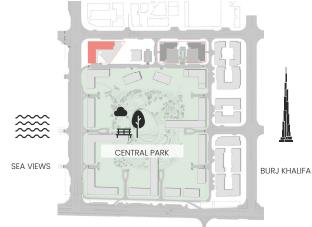





3 Bedroom

Apartment Type A A.2







illustrative only. Final areas, orientation, dimensions, layout and materials may differ from those stated.

CITY WALK NORTHLINE



UNIT NO	SUITE AREA		BALCONY AREA		TOTAL AREA	
	SQM	SQFT	SQM	SQFT	SQM	SQFT
513	145.84	1569.82	22.13	238.21	167.97	1808.03
214, 314, 414, 613, 713	145.84	1569.82	22.14	238.31	167.98	1808.14

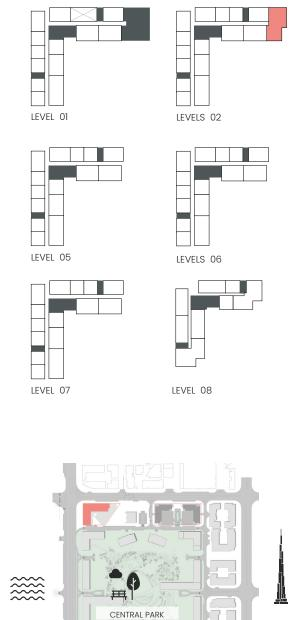
Units marked as "M" are mirrored in reality compared to the plan.





3 Bedroom

Apartment Type B B.1



SEA VIEWS

BURJ KHALIFA



illustrative only. Final areas, orientation, dimensions, layout and materials may differ from those stated.

CITY WALK NORTHLINE



UNIT NO	SUITE AREA		BALCONY AREA		TOTAL AREA	
	SQM	SQFT	SQM	SQFT	SQM	SQFT
203	186.51	2007.59	122.90	1322.90	309.41	3330.49

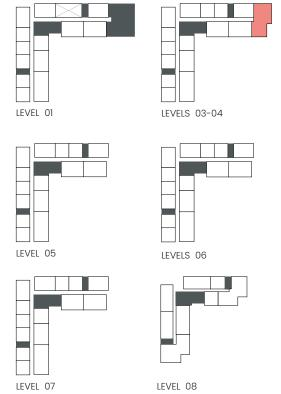
Units marked as "M" are mirrored in reality compared to the plan.





3 Bedroom

Apartment Type B B.2



LEVEL 08

••• CENTRAL PAR SEA VIEWS BURJ KHALIFA



illustrative only. Final areas, orientation, dimensions, layout and materials may differ from those stated.





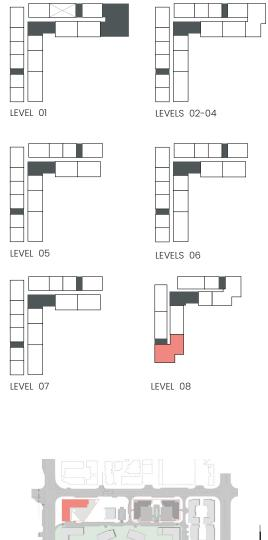
UNIT NO	SUITE AREA		BALCONY AREA		TOTAL AREA	
	SQM	SQFT	SQM	SQFT	SQM	SQFT
303, 403	186.51	2007.59	41.72	449.07	228.23	2456.67

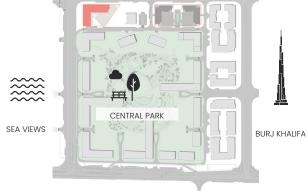
Units marked as "M" are mirrored in reality compared to the plan.



3 Bedroom

Apartment Type C C.1







illustrative only. Final areas, orientation, dimensions, layout and materials may differ from those stated.

CITY WALK NORTHLINE



UNIT NO	SUITE AREA		BALCONY AREA		TOTAL AREA	
	SQM	SQFT	SQM	SQFT	SQM	SQFT
807	190.80	2053.77	176.83	1903.40	367.63	3957.17

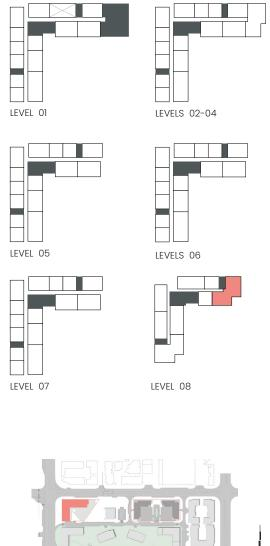
Units marked as "M" are mirrored in reality compared to the plan.





3 Bedroom

Apartment Type D D.1



SEA VIEWS BURJ KHALIFA

illustrative only. Final areas, orientation, dimensions, layout and materials may differ from those stated.

CITY WALK NORTHLINE



	SUITE AREA		BALCONY AREA		TOTAL AREA	
	SQM	SQFT	SQM	SQFT	SQM	SQFT
802	193.45	2082.30	99.98	1076.18	293.43	3158.48

Units marked as "M" are mirrored in reality compared to the plan.







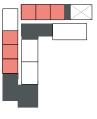
CITY WALK NORTHLINE 2

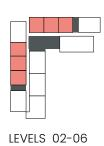
(BUILDINGS A & B)



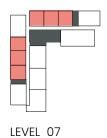
1 Bedroom

Apartment Type A A.1, A.2, A.3, A.4, A.5, A.6, A.7, A.8, A.9



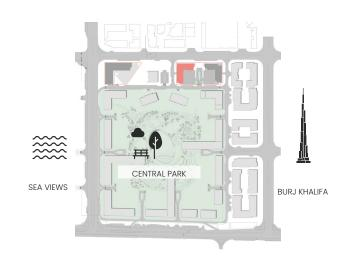


LEVEL 01





LEVEL 08



UNIT NO 207 307 407 507 607 102 106 707 103 203 303 403 503 603 104 108M

Disclaimer: Plans, details and unit orientation included are indicative only and are subject to change by the developer/seller at its sole discretion without notice and/or liability. All images, including features, finishes, furnishings, view and scale are illustrative only. Final areas, orientation, dimensions, layout and materials may differ from those stated.

CITY WALK NORTHLINE



SUITE AREA		BALCON	Y AREA	TOTAL AREA		
SQM	SQFT	SQM	SQFT	SQM	SQFT	
62.3	670.60	10.23	110.12	72.53	780.71	
63.18	680.07	9.40	101.18	72.58	781.25	
62.3	670.60	10.48	112.81	72.78	783.40	
62.3	670.60	10.55	113.56	72.85	784.16	
62.09	668.34	10.81	116.36	72.90	784.70	
63.18	680.07	10.17	109.47	73.35	789.54	
61.89	666.18	11.59	124.75	73.48	790.94	
62.8	675.98	10.75	115.71	73.55	791.69	

UNIT NO	SUITE AREA		BALCONY AREA		TOTAL AREA	
	SQM	SQFT	SQM	SQFT	SQM	SQFT
209М 309М 409М 509М 609М	62.82	676.19	10.74	115.61	73.56	791.80
709М	62.82	676.19	10.76	115.82	73.58	792.02
703	63.18	680.07	10.47	112.70	73.65	792.77
208 308 408 508 608	62.09	668.34	12.14	130.67	74.23	799.01
204 304 404 504 604	62.09	668.34	12.16	130.89	74.25	799.23
107 704 708	62.09	668.34	12.46	134.12	74.55	802.46
205 305 405 505 605 705	61.89	666.18	13.64	146.82	75.53	813.00

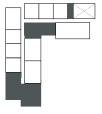


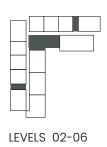




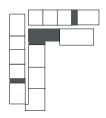
1 Bedroom

Apartment Type B B.1





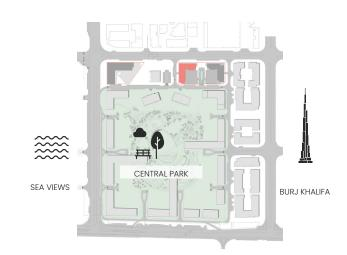
LEVEL 01






LEVEL 07







CITY WALK NORTHLINE



	UNIT NO	SUITE AREA		BALCONY AREA		TOTAL AREA	
		SQM	SQFT	SQM	SQFT	SQM	SQFT
	802	53.21	572.75	10.72	115.39	63.93	688.14

Units marked as "M" are mirrored in reality compared to the plan.

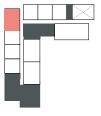


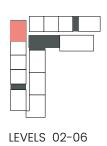




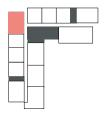
2 Bedroom

Apartment Type A A.1



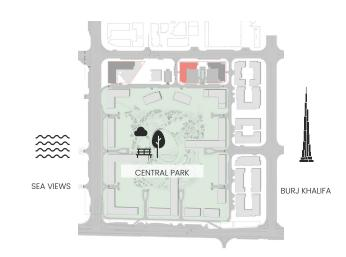


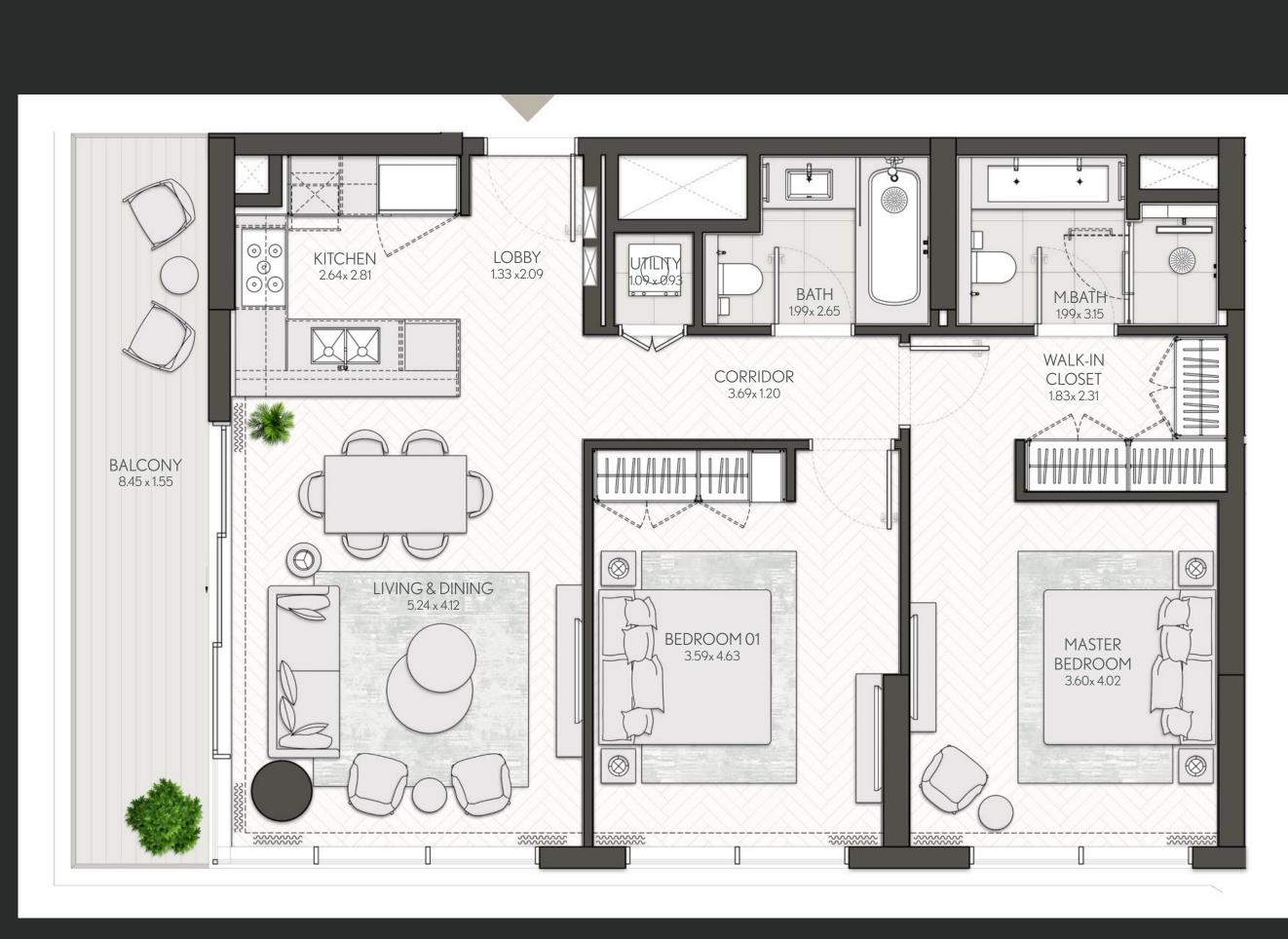
LEVEL 01



LEVEL 07

LEVEL 08





Disclaimer: Plans, details and unit orientation included are indicative only and are subject to change by the developer/seller at its sole discretion without notice and/or liability. All images, including features, finishes, furnishings, view and scale are illustrative only. Final areas, orientation, dimensions, layout and materials may differ from those stated.

CITY WALK NORTHLINE

UNIT NO	SUITE AREA		BALCONY AREA		TOTAL AREA	
	SQM	SQFT	SQM	SQFT	SQM	SQFT
105	95.42	1027.10	13.52	145.53	108.94	1172.63
206 306 406 506 606 706	95.42	1027.10	14.45	155.54	109.87	1182.64




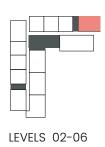




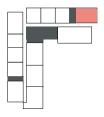
2 Bedroom

Apartment Type A A.2





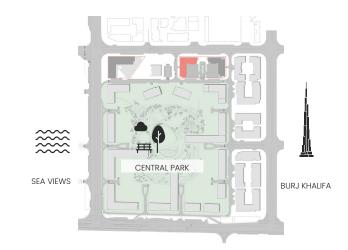
LEVEL 01





LEVEL 07

LEVEL 08



Disclaimer: Plans, details and unit orientation included are indicative only and are subject to change by the developer/seller at its sole discretion without notice and/or liability. All images, including features, finishes, furnishings, view and scale are illustrative only. Final areas, orientation, dimensions, layout and materials may differ from those stated.

CITY WALK NORTHLINE



	SUITE AREA		BALCONY AREA		TOTAL AREA	
	SQM	SQFT	SQM	SQFT	SQM	SQFT
202 302 402 502 602	96.11	1034.53	11.49	123.68	107.60	1158.21
702	96.10	1034.42	11.50	123.79	107.60	1158.21

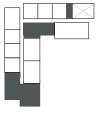


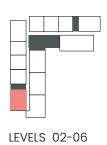




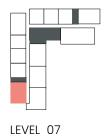
2 Bedroom

Apartment Type A A.3



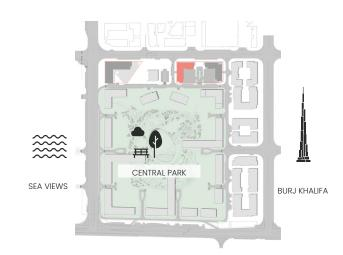


LEVEL 01





LEVEL 08





CITY WALK NORTHLINE



	UNIT NO	SUITE AREA		BALCONY AREA		TOTAL AREA	
		SQM	SQFT	SQM	SQFT	SQM	SQFT
	210 310 410 510 610 710	95.99	1033.24	18.13	195.15	114.12	1128.39

Units marked as "M" are mirrored in reality compared to the plan.

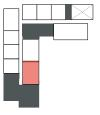


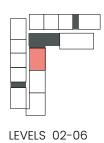




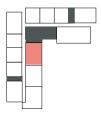
2 Bedroom

Apartment Type: B B.1, B.4





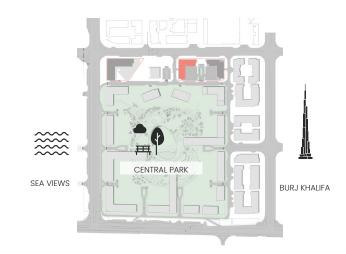
LEVEL 01





LEVEL 07

LEVEL 08



Disclaimer: Plans, details and unit orientation included are indicative only and are subject to change by the developer/seller at its sole discretion without notice and/or liability. All images, including features, finishes, furnishings, view and scale are illustrative only. Final areas, orientation, dimensions, layout and materials may differ from those stated.

CITY WALK NORTHLINE



	SUITE AREA		BALCONY AREA		TOTAL AREA	
	SQM	SQFT	SQM	SQFT	SQM	SQFT
213 313 413 513 613	109.76	1181.46	21.29	229.17	131.05	1410.62
713	109.76	1181.46	21.63	232.83	131.39	1414.28
109м	108.71	1170.15	36.98	398.05	145.69	1568.21

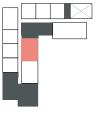


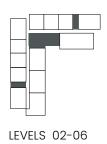




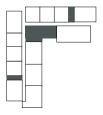
2 Bedroom

Apartment Type: B B.2





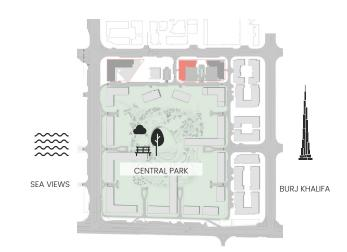
LEVEL 01





LEVEL 07

LEVEL 08



Disclaimer: Plans, details and unit orientation included are indicative only and are subject to change by the developer/seller at its sole discretion without notice and/or liability. All images, including features, finishes, furnishings, view and scale are illustrative only. Final areas, orientation, dimensions, layout and materials may differ from those stated.

CITY WALK NORTHLINE



UNIT NO	SUITE AREA		BALCONY AREA		TOTAL AREA	
	SQM	SQFT	SQM	SQFT	SQM	SQFT
110	109.76	1181.46	23.30	250.80	133.06	1432.26

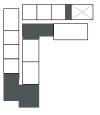


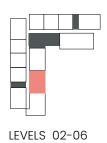




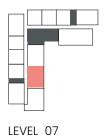
2 Bedroom

Apartment Type: B B.3






LEVEL 01





LEVEL 08



illustrative only. Final areas, orientation, dimensions, layout and materials may differ from those stated.

CITY WALK NORTHLINE



	SUITE AREA		BALCONY AREA		TOTAL AREA	
	SQM	SQFT	SQM	SQFT	SQM	SQFT
212 312 412 512 612	108.86	1171.77	11.08	119.27	119.94	1291.03
712	108.86	1171.77	11.42	122.92	120.28	1294.69

Units marked as "M" are mirrored in reality compared to the plan.

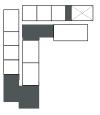


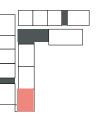




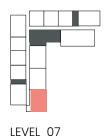
2 Bedroom

Apartment Type: C C.1



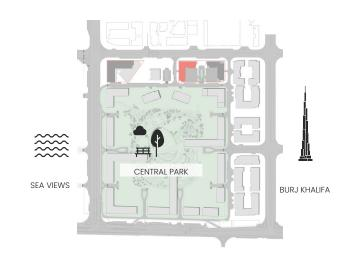


LEVEL 01









Disclaimer: Plans, details and unit orientation included are indicative only and are subject to change by the developer/seller at its sole discretion without notice and/or liability. All images, including features, finishes, furnishings, view and scale are illustrative only. Final areas, orientation, dimensions, layout and materials may differ from those stated.

CITY WALK NORTHLINE



	UNIT NO	SUITE AREA		BALCONY AREA		TOTAL AREA	
		SQM	SQFT	SQM	SQFT	SQM	SQFT
	211 311 411 511 611 711	115.46	1242.81	21.48	231.21	136.94	1474.02

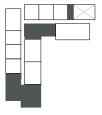


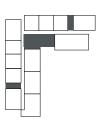




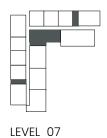
2 Bedroom

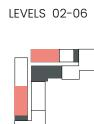
Apartment Type: D D.1, D.3



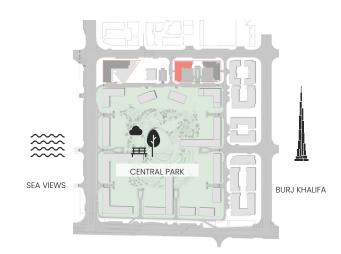


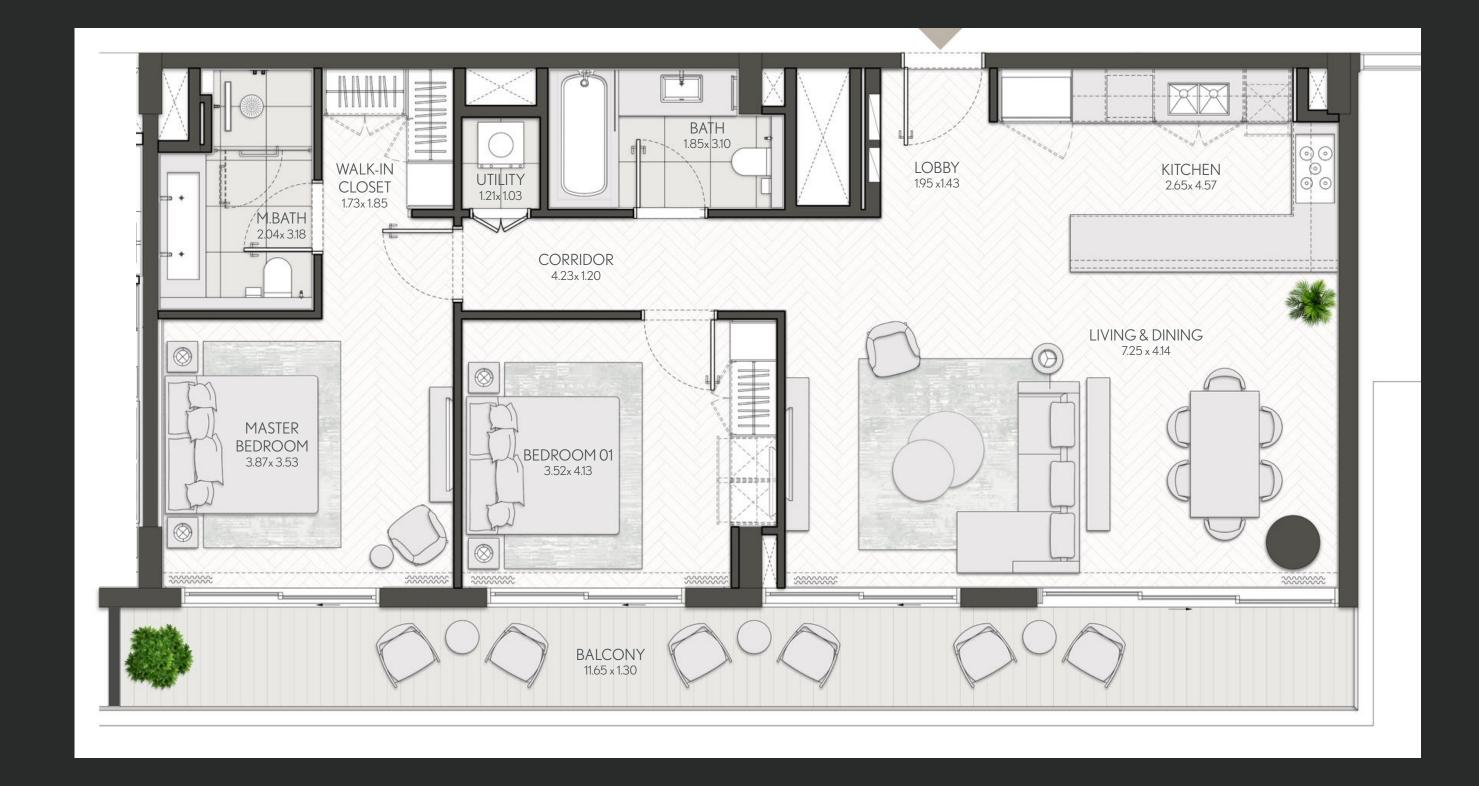
LEVEL 01





LEVEL 08





Disclaimer: Plans, details and unit orientation included are indicative only and are subject to change by the developer/seller at its sole discretion without notice and/or liability. All images, including features, finishes, furnishings, view and scale are illustrative only. Final areas, orientation, dimensions, layout and materials may differ from those stated.

CITY WALK NORTHLINE

UNIT NO	SUITE AREA		BALCONY AREA		TOTAL AREA	
	SQM	SQFT	SQM	SQFT	SQM	SQFT
803	105.78	1138.62	23.75	255.65	129.53	1394.26
805M	105.64	1137.11	26.29	282.99	131.93	1420.09

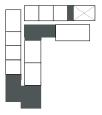








2 Bedroom

Apartment Type: D D.2



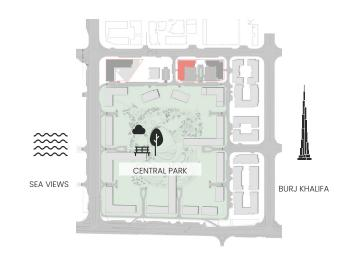


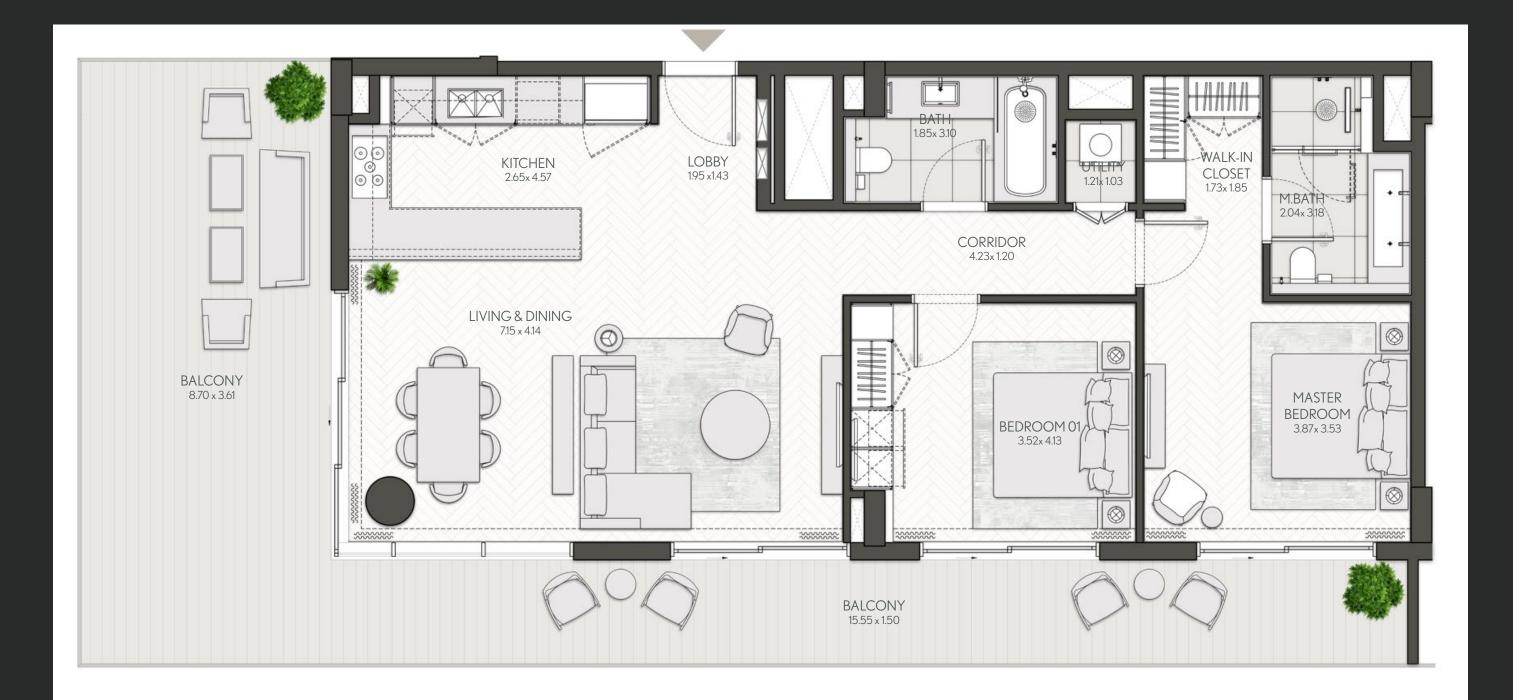
LEVEL 01





LEVEL 08





CITY WALK NORTHLINE

	SUITE AREA		BALCONY AREA		TOTAL AREA	
	SQM	SQFT	SQM	SQFT	SQM	SQFT
804	104.53	1125.16	58.55	630.23	163.08	1755.39

Units marked as "M" are mirrored in reality compared to the plan.

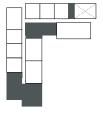


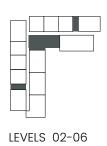




2 Bedroom

Apartment Type: E E.1



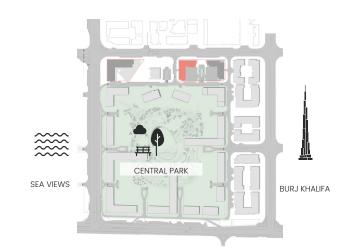


LEVEL 01



LEVEL 07







Disclaimer: Plans, details and unit orientation included are indicative only and are subject to change by the developer/seller at its sole discretion without notice and/or liability. All images, including features, finishes, furnishings, view and scale are illustrative only. Final areas, orientation, dimensions, layout and materials may differ from those stated.

CITY WALK NORTHLINE

UNIT NO	SUITE AREA		BALCONY AREA		TOTAL AREA	
	SQM	SQFT	SQM	SQFT	SQM	SQFT
807	124.29	1337.86	27.77	298.92	152.06	1636.77




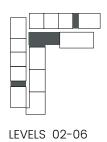




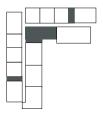
3 Bedroom

Apartment Type: A A.1





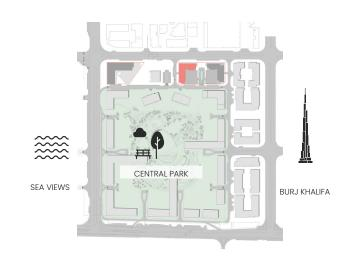
LEVEL 01





LEVEL 07

LEVEL 08





Disclaimer: Plans, details and unit orientation included are indicative only and are subject to change by the developer/seller at its sole discretion without notice and/or liability. All images, including features, finishes, furnishings, view and scale are illustrative only. Final areas, orientation, dimensions, layout and materials may differ from those stated.

CITY WALK NORTHLINE

UNIT NO	SUITE AREA		BALCONY AREA		TOTAL AREA	
	SQM	SQFT	SQM	SQFT	SQM	SQFT
101	158.35	1704.48	58.15	625.93	216.50	2330.41




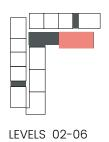




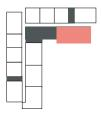
3 Bedroom

Apartment Type: A A.2





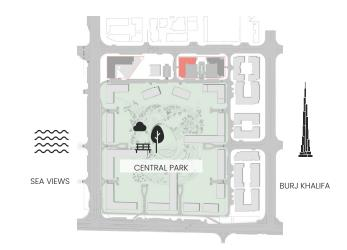
LEVEL 01





LEVEL 07

LEVEL 08





Disclaimer: Plans, details and unit orientation included are indicative only and are subject to change by the developer/seller at its sole discretion without notice and/or liability. All images, including features, finishes, furnishings, view and scale are illustrative only. Final areas, orientation, dimensions, layout and materials may differ from those stated.

CITY WALK NORTHLINE

	SUITE AREA		BALCONY AREA		TOTAL AREA	
	SQM	SQFT	SQM	SQFT	SQM	SQFT
201 301 401 501 601	158.02	1700.93	42.19	454.13	200.21	2155.06
701	158.02	1700.93	42.87	461.45	200.89	2162.38









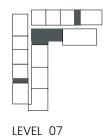
3 Bedroom

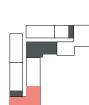
Apartment Type: B B.1



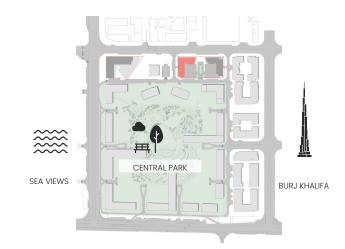


LEVEL 01





LEVEL 08



Disclaimer: Plans, details and unit orientation included are indicative only and are subject to change by the developer/seller at its sole discretion without notice and/or liability. All images, including features, finishes, furnishings, view and scale are illustrative only. Final areas, orientation, dimensions, layout and materials may differ from those stated.

CITY WALK NORTHLINE



	SUITE AREA		BALCONY AREA		TOTAL AREA	
	SQM	SQFT	SQM	SQFT	SQM	SQFT
806	191.08	2056.79	136.76	1472.08	327.84	3528.87




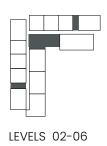




3 Bedroom

Apartment Type: C C.1





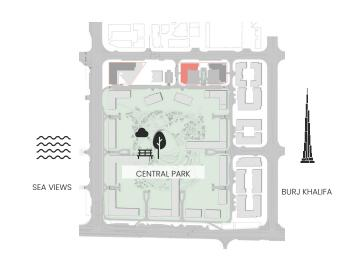
LEVEL 01





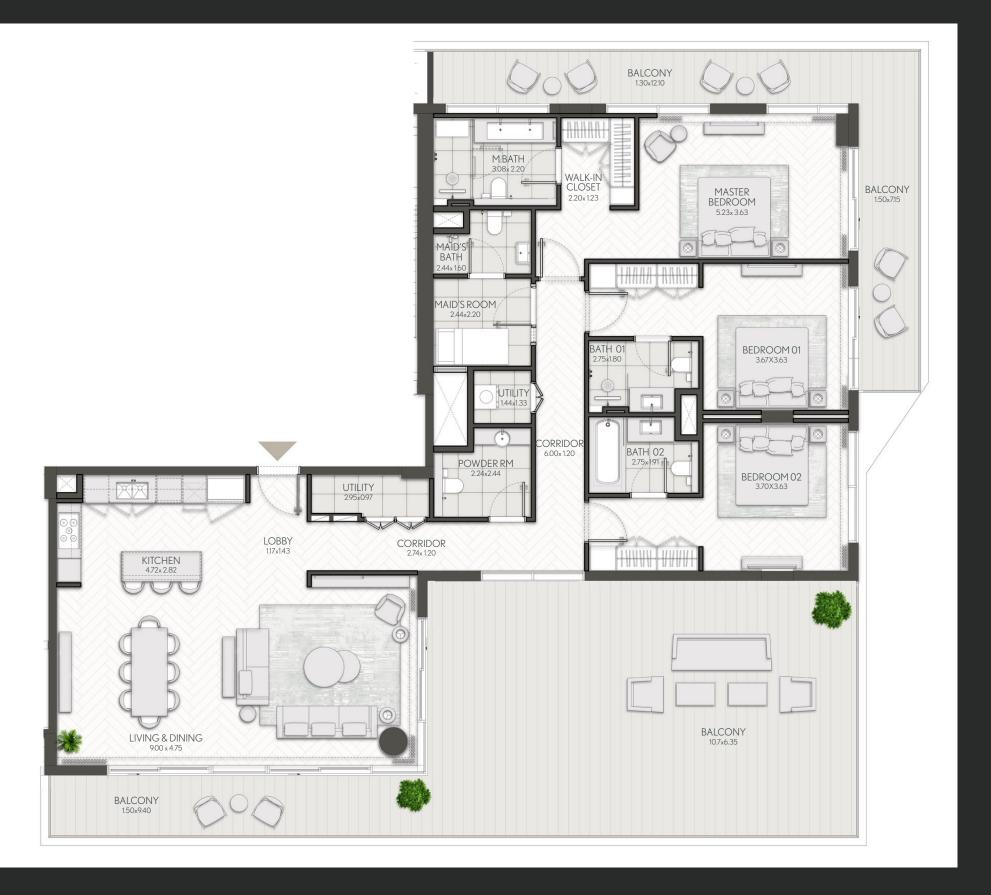
LEVEL 07





illustrative only. Final areas, orientation, dimensions, layout and materials may differ from those stated.

CITY WALK NORTHLINE



UNIT NO	SUITE AREA		BALCONY AREA		TOTAL AREA	
	SQM	SQFT	SQM	SQFT	SQM	SQFT
801	189.92	2044.30	114.99	1237.75	304.91	3282.05

Units marked as "M" are mirrored in reality compared to the plan.

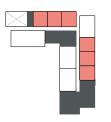


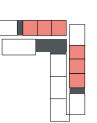




1 Bedroom

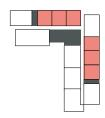
Apartment Type A A.1, A.2, A.3, A.4, A.5, A.6, A.7, A.8, A.9





LEVELS 02-06

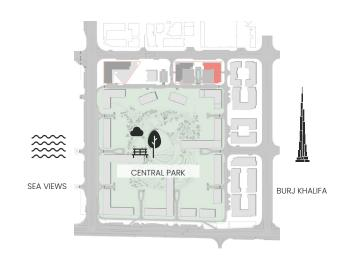
LEVEL 01



LEVEL 07



LEVEL 08



UNIT NO
102
103
207 307 407 507 607
106
108M
209М 309М 409М 509М 609М
709М
707
104

Disclaimer: Plans, details and unit orientation included are indicative only and are subject to change by the developer/seller at its sole discretion without notice and/or liability. All images, including features, finishes, furnishings, view and scale are illustrative only. Final areas, orientation, dimensions, layout and materials may differ from those stated.

CITY WALK NORTHLINE



SUITE ARE	ĒA	BALCONY AREA		TOTAL AREA	
SQM	SQFT	SQM	SQFT	SQM	SQFT
63.18	680.07	9.40	101.18	72.58	781.25
62.09	668.34	10.81	116.36	72.90	784.70
62.68	674.69	10.23	110.12	72.91	784.80
62.68	674.69	10.47	112.70	73.15	787.39
62.42	671.89	10.76	115.82	73.18	787.71
62.44	672.10	10.74	115.61	73.18	787.71
62.44	672.10	10.76	115.82	73.20	787.92
62.68	674.69	10.55	113.56	73.23	788.25
61.89	666.18	11.59	124.75	73.48	790.94

UNIT NO	SUITE AREA		BALCONY AREA		TOTAL AREA	
	SQM	SQFT	SQM	SQFT	SQM	SQFT
203 303 403 503 603	63.18	680.07	10.17	109.47	73.35	789.54
703	63.18	680.07	10.47	112.70	73.65	792.77
204 304 404 504 604	62.09	668.34	12.16	130.89	74.25	799.23
208 308 408 508 608	62.11	668.55	12.14	130.67	74.25	799.23
107	62.11	668.55	12.37	133.15	74.48	801.70
704	62.09	668.34	12.46	134.12	74.55	802.46
708	62.11	668.55	12.46	134.12	74.57	802.67
205 305 405 505 605 705	61.89	666.18	13.64	146.82	75.53	813.00

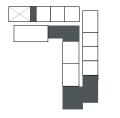


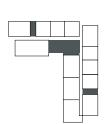




1 Bedroom

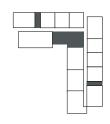
Apartment Type B B.1





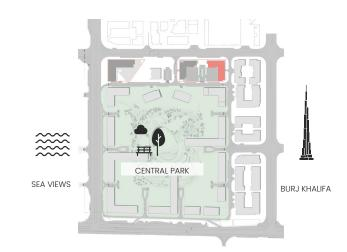
LEVELS 02-06

LEVEL 01



LEVEL 07

LEVEL 08



illustrative only. Final areas, orientation, dimensions, layout and materials may differ from those stated.

CITY WALK NORTHLINE



UNIT NO	SUITE AREA		BALCONY AREA		TOTAL AREA	
	SQM	SQFT	SQM	SQFT	SQM	SQFT
802	53.3	573.72	10.63	114.42	63.93	688.14

Units marked as "M" are mirrored in reality compared to the plan.

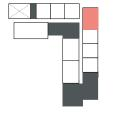


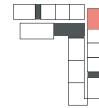




2 Bedroom

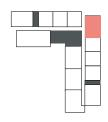
Apartment Type A A.1





LEVELS 02-06

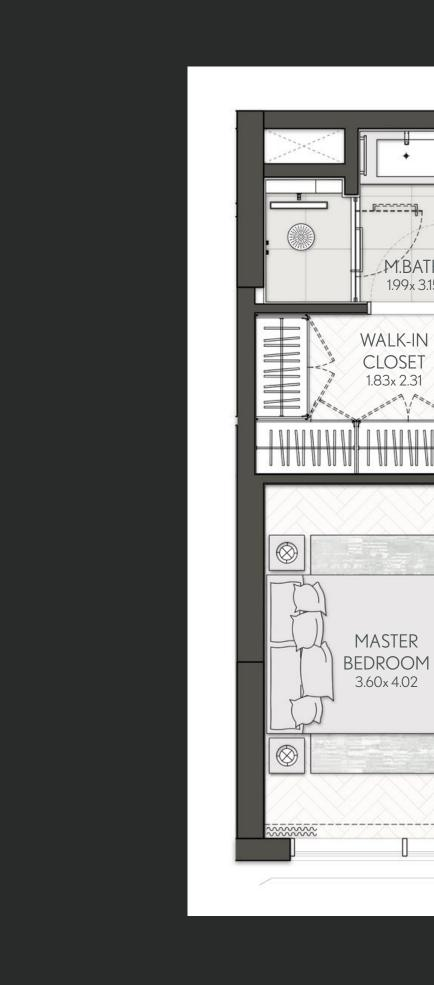
LEVEL 01





LEVEL 08

-0 **CENTRAL PARK** SEA VIEWS BURJ KHALIFA



Disclaimer: Plans, details and unit orientation included are indicative only and are subject to change by the developer/seller at its sole discretion without notice and/or liability. All images, including features, finishes, furnishings, view and scale are illustrative only. Final areas, orientation, dimensions, layout and materials may differ from those stated.

CITY WALK NORTHLINE



UNIT NO	SUITE AREA		BALCONY AREA		TOTAL AREA	
	SQM	SQFT	SQM	SQFT	SQM	SQFT
105	95.42	1027.10	13.95	150.16	109.37	1177.26
206 306 406 506 606 706	95.42	1027.10	14.45	155.54	109.87	1182.64



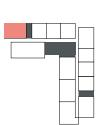




2 Bedroom

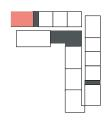
Apartment Type A A.2





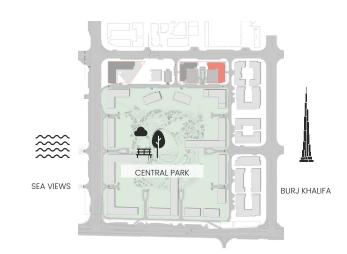
LEVELS 02-06

LEVEL 01





LEVEL 08



Disclaimer: Plans, details and unit orientation included are indicative only and are subject to change by the developer/seller at its sole discretion without notice and/or liability. All images, including features, finishes, furnishings, view and scale are illustrative only. Final areas, orientation, dimensions, layout and materials may differ from those stated.

CITY WALK NORTHLINE



UNIT NO	SUITE AREA		BALCONY AREA		TOTAL AREA	
	SQM	SQFT	SQM	SQFT	SQM	SQFT
202 302 402 502 602	96.10	1034.42	11.49	123.68	107.59	1158.10
702	96.10	1034.42	11.50	123.79	107.60	1158.21

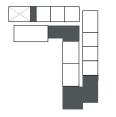


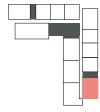




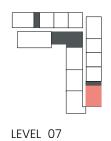
2 Bedroom

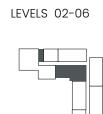
Apartment Type A A.3



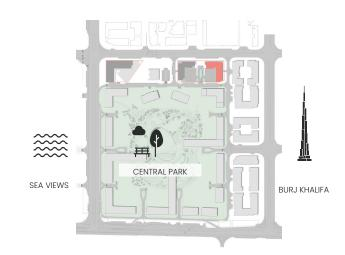


LEVEL 01





LEVEL 08



illustrative only. Final areas, orientation, dimensions, layout and materials may differ from those stated.

CITY WALK NORTHLINE



UNIT NO	SUITE AREA E		BALCONY AREA		TOTAL AREA	
	SQM	SQFT	SQM	SQFT	SQM	SQFT
210 310 410 510 610 710	95.99	1033.24	18.13	195.15	114.12	1128.39

Units marked as "M" are mirrored in reality compared to the plan.

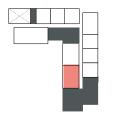


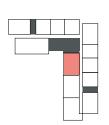




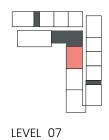
2 Bedroom

Apartment Type: B B.1, B.4





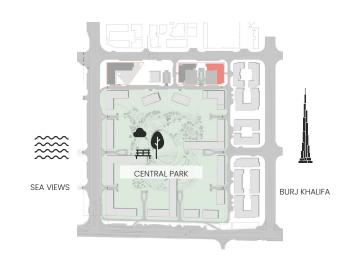
LEVEL 01





LEVELS 02-06





illustrative only. Final areas, orientation, dimensions, layout and materials may differ from those stated.

CITY WALK NORTHLINE



	SUITE AREA		BALCONY AREA		TOTAL AREA	
	SQM	SQFT	SQM	SQFT	SQM	SQFT
213 313 413 513 613	109.76	1181.46	21.29	229.17	131.05	1410.62
713	109.76	1181.46	21.63	232.83	131.39	1414.28
109М	108.71	1170.15	42.21	454.35	150.92	1624.50

Units marked as "M" are mirrored in reality compared to the plan.

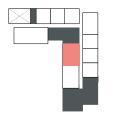


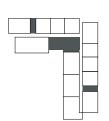




2 Bedroom

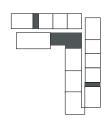
Apartment Type: B B.2





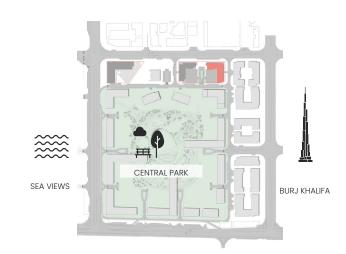
LEVELS 02-06

LEVEL 01



LEVEL 07

LEVEL 08



Disclaimer: Plans, details and unit orientation included are indicative only and are subject to change by the developer/seller at its sole discretion without notice and/or liability. All images, including features, finishes, furnishings, view and scale are illustrative only. Final areas, orientation, dimensions, layout and materials may differ from those stated.

CITY WALK NORTHLINE



UNIT NO	SUITE AREA		BALCONY AREA		TOTAL AREA	
	SQM	SQFT	SQM SQFT SQM SQI	SQFT		
110	109.76	1181.46	28.27	304.30	138.03	1485.75

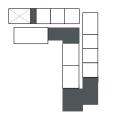


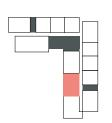




2 Bedroom

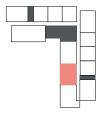
Apartment Type: B B.3





LEVEL 01

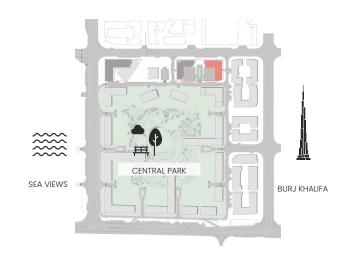
LEVEL 07





LEVELS 02-06

LEVEL 08



illustrative only. Final areas, orientation, dimensions, layout and materials may differ from those stated.

CITY WALK NORTHLINE



	SUITE AREA E		BALCONY AREA		TOTAL AREA	
	SQM	SQFT	SQM	SQFT	SQM	SQFT
212 312 412 512 612	108.86	1171.77	11.08	119.27	119.94	1291.03
712	108.86	1171.77	11.42	122.92	120.28	1294.69

Units marked as "M" are mirrored in reality compared to the plan.

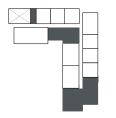


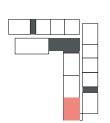




2 Bedroom

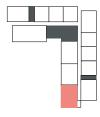
Apartment Type: C C.1





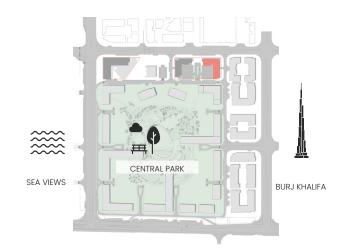
LEVELS 02-06

LEVEL 01



LEVEL 07

LEVEL 08



illustrative only. Final areas, orientation, dimensions, layout and materials may differ from those stated.

CITY WALK NORTHLINE



UNIT NO	SUITE AREA		BALCONY AREA		TOTAL AREA	
	SQM	SQFT	SQM	SQFT	SQM	SQFT
211 311 411 511 611 711	115.46	1242.81	21.48	231.21	136.94	1474.02

Units marked as "M" are mirrored in reality compared to the plan.

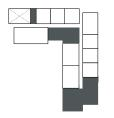


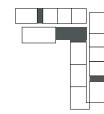




2 Bedroom

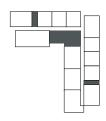
Apartment Type: D D.1, D.3





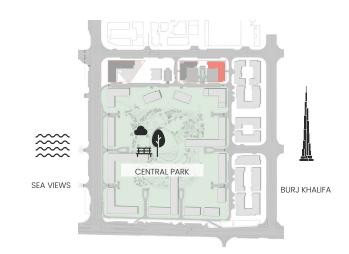
LEVELS 02-06

LEVEL 01



LEVEL 07







Disclaimer: Plans, details and unit orientation included are indicative only and are subject to change by the developer/seller at its sole discretion without notice and/or liability. All images, including features, finishes, furnishings, view and scale are illustrative only. Final areas, orientation, dimensions, layout and materials may differ from those stated.

CITY WALK NORTHLINE

UNIT NO	SUITE AREA		BALCONY AREA		TOTAL AREA	
	SQM	SQFT	SQM	SQFT	SQM	SQFT
803	105.74	1138.19	23.75	255.65	129.49	1393.83
805M	105.64	1137.11	26.29	282.99	131.93	1420.09



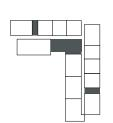




2 Bedroom

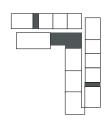
Apartment Type: D D.2





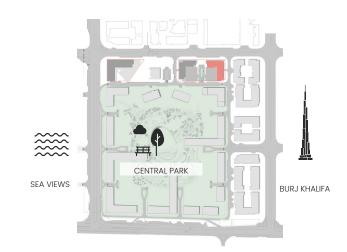
LEVELS 02-06

LEVEL 01



LEVEL 07

LEVEL 08





Disclaimer: Plans, details and unit orientation included are indicative only and are subject to change by the developer/seller at its sole discretion without notice and/or liability. All images, including features, finishes, furnishings, view and scale are illustrative only. Final areas, orientation, dimensions, layout and materials may differ from those stated.

CITY WALK NORTHLINE

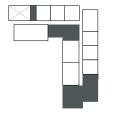
UNIT NO	SUITE AREA		BALCONY AREA		TOTAL AREA	
	SQM	SQFT	SQM	SQFT	SQM	SQFT
804	104.53	1125.16	58.55	630.23	163.08	1755.39

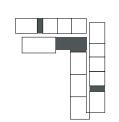




2 Bedroom

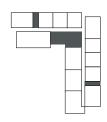
Apartment Type: E E.1





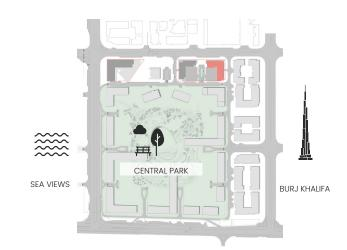
LEVELS 02-06

LEVEL 01



LEVEL 07

LEVEL 08





Disclaimer: Plans, details and unit orientation included are indicative only and are subject to change by the developer/seller at its sole discretion without notice and/or liability. All images, including features, finishes, furnishings, view and scale are illustrative only. Final areas, orientation, dimensions, layout and materials may differ from those stated.

CITY WALK NORTHLINE

UNIT NO	SUITE AREA		BALCONY AREA		TOTAL AREA	
	SQM	SQFT	SQM	SQFT	SQM	SQFT
807	124.29	1337.86	27.79	299.13	152.08	1636.99

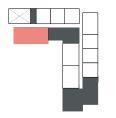


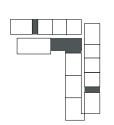




3 Bedroom

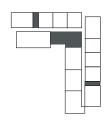
Apartment Type: A A.1





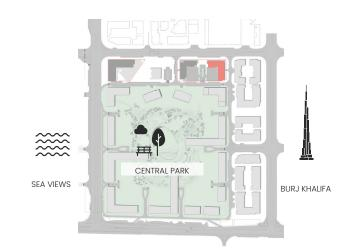
LEVELS 02-06

LEVEL 01



LEVEL 07







Disclaimer: Plans, details and unit orientation included are indicative only and are subject to change by the developer/seller at its sole discretion without notice and/or liability. All images, including features, finishes, furnishings, view and scale are illustrative only. Final areas, orientation, dimensions, layout and materials may differ from those stated.

CITY WALK NORTHLINE



	SUITE AREA		BALCONY AREA		TOTAL AREA	
	SQM	SQFT	SQM	SQFT	SQM	SQFT
101	158.35	1704.48	59.67	642.29	218.02	2346.77

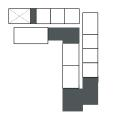


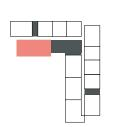




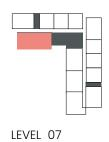
3 Bedroom

Apartment Type: A A.2





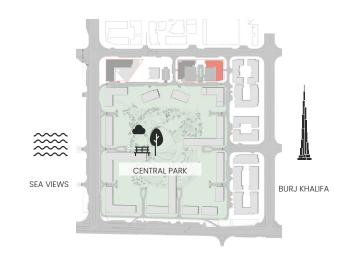
LEVEL 01





LEVELS 02-06

LEVEL 08





Disclaimer: Plans, details and unit orientation included are indicative only and are subject to change by the developer/seller at its sole discretion without notice and/or liability. All images, including features, finishes, furnishings, view and scale are illustrative only. Final areas, orientation, dimensions, layout and materials may differ from those stated.

CITY WALK NORTHLINE

UNIT NO	SUITE AREA		BALCONY AREA		TOTAL AREA	
	SQM	SQFT	SQM	SQFT	SQM	SQFT
201 301 401 501 601	158.02	1700.93	42.19	454.13	200.21	2155.06
701	158.02	1700.93	42.87	461.45	200.89	2162.38

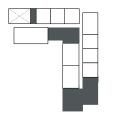


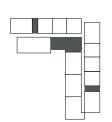




3 Bedroom

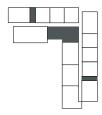
Apartment Type: B B.1





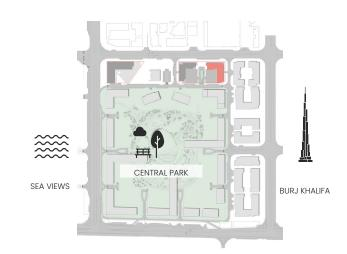
LEVELS 02-06

LEVEL 01



LEVEL 07





Disclaimer: Plans, details and unit orientation included are indicative only and are subject to change by the developer/seller at its sole discretion without notice and/or liability. All images, including features, finishes, furnishings, view and scale are illustrative only. Final areas, orientation, dimensions, layout and materials may differ from those stated.

CITY WALK NORTHLINE



UNIT NO	SUITE AREA		BALCONY AREA		TOTAL AREA	
	SQM	SQFT	SQM	SQFT	SQM	SQFT
806	190.97	2055.60	136.85	1473.05	327.82	3528.65




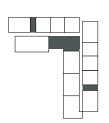




3 Bedroom

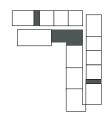
Apartment Type: C C.1





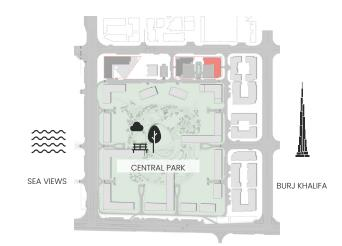
LEVELS 02-06

LEVEL 01





LEVEL 08



Disclaimer: Plans, details and unit orientation included are indicative only and are subject to change by the developer/seller at its sole discretion without notice and/or liability. All images, including features, finishes, furnishings, view and scale are illustrative only. Final areas, orientation, dimensions, layout and materials may differ from those stated.

CITY WALK NORTHLINE



UNIT NO	SUITE AREA		BALCONY AREA		TOTAL AREA	
	SQM	SQFT	SQM	SQFT	SQM	SQFT
801	189.65	2041.39	115.19	1239.91	304.84	3281.30













