

Spearheading the Sobha way!

Sobha Realty redefines the concept of luxury residential living with a repertoire of real estate projects across Dubai.

create a unique offering of fine living

DESIGN

Masterfully conceptualized.

MATERIAL

technology for world-class manufacturing.

SOURCING

Employing cutting-edge

QUALITY CONTROL

Establishing a new global standard.

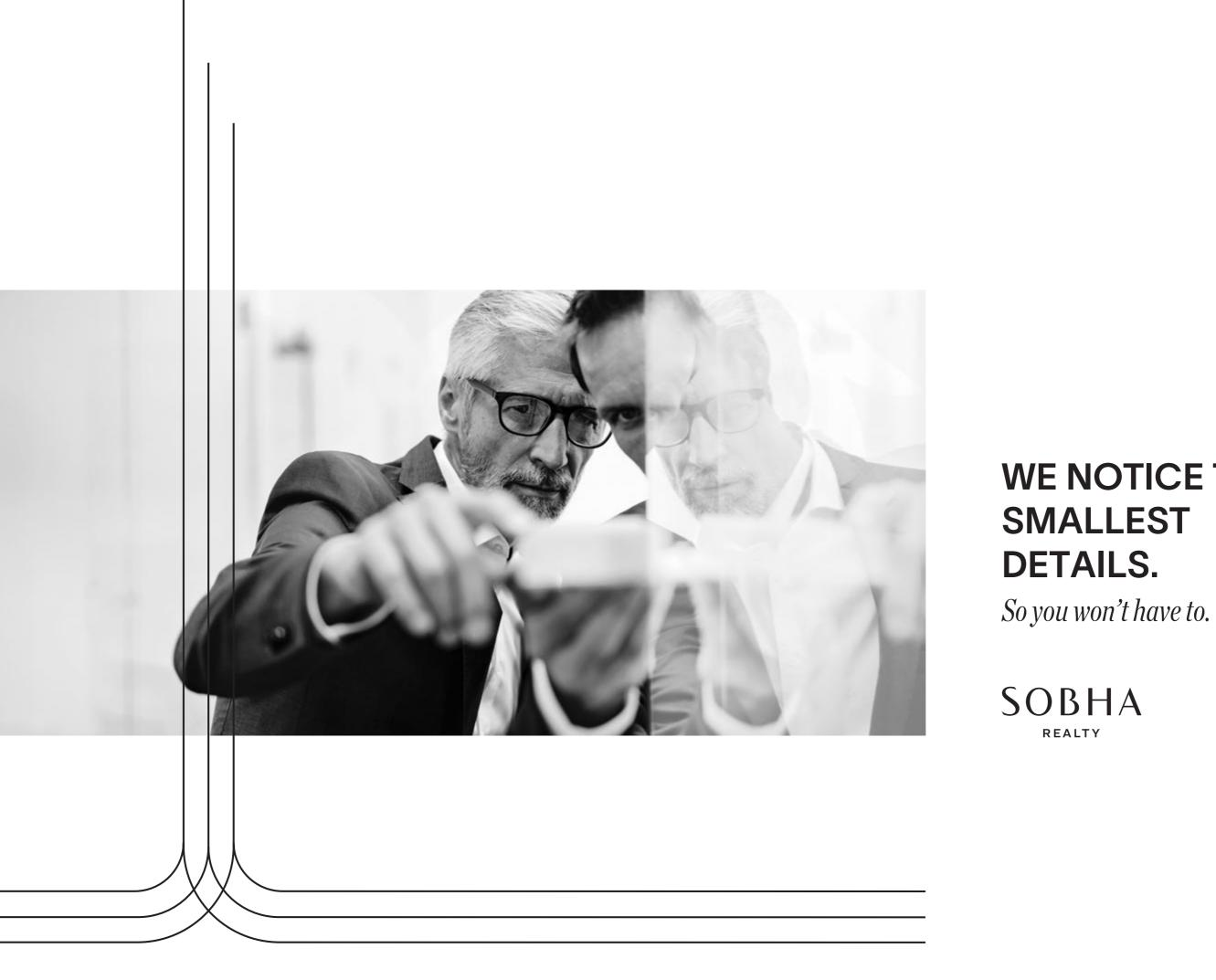
Backward Integration. Forward Thinking.

ENGINEERING & CONTRACTING

Scrupulously refined to perfection.

CRAFTSMANSHIP

Exquisite attention to detail from inception to completion.



WE NOTICE THE **SMALLEST**





Where the city meets the sky

Sobha Hartland II, a contemporary sanctuary, is centrally located and seamlessly connected to the heart of Dubai, with convenient access to the city's major landmarks.

Each moment offers unparalleled convenience and modern elegance, immerse yourself in the dynamic life of Sobha Hartland II with effortless access to Downtown Dubai and other key destinations.

An exclusive retreat, crafted just for you

keeps everything you need within reach.

Sobha Hartland II, Dubai's most premium master community, sprawling across 8 million sq ft, is a perfect blend of urban convenience and community spirit. With an international school, office spaces, world-class mall, clubhouse and a range of retail options, this community



Introducing SKYVUE SOLAIR




Sky High Opulence



Skyvue Solair, a unique gem, stands as the inaugural tower in the esteemed Skyvue cluster, marking the beginning of limitless possibilities.

Skyvue Solair presents a collection of distinguished residences and exceptional amenities, offering an unparalleled living experience in a seamlessly connected environment.




Elevated Luxury and Elegant Living

Surrounded by natural light, with panoramic views, these residences exude an air of sophistication and epitomize luxury living. Experience an unparalleled blend of convenience, sophistication and natural beauty.
















Sophistication at new heights

Skyvue forms the crescendo of the Northern skyline within the centrally located Sobha Hartland II, the towers offers tranquil retreats and breathtaking vistas that elevate the living experience.



The Luxuries, The Heights, And the City!

Skyvue's architecture gracefully embraces its surroundings with a rhythmically flowing zigzag facade set within a triangular floor plan.

This masterful design invites panoramic views into every space, creating an effortlessly elevated living experience where dual-aspect apartments become a gateway to an endless horizon.





Overlooking the skyline of dreams

The tower stands tall with unmatched views of Dubai's Iconic skyline, views of Downtown Dubai and the Ras al Khor wildlife sanctuary, one can only imagine the dreams birthed in this opulent sanctuary.







Find Your Place Above, Gaze upon Horizons


Skyvue Solair offers unobstructed panoramas of the surrounding neighborhood, where each day unfolds with serenity and beauty





Exceptional as expected

As luxury evolves, so does the art of living. This tower redefines opulence, presenting an extravagant new approach to living with timeless elegance and unmatched grandeur.







Life at Skyvue Solair


Unveil a world of boundless experiences, where every lifestyle, age, and passion find its perfect expression.



The Arc of luxury

Skyvue Solair is masterfully crafted around a stunning amphitheater that adapts gracefully with the shifting water levels.

Encircling the mesmerizing water feature, you'll discover a curated collection of distinguished dining, offering a truly elevated experience.





Cherish every breath in this filled with extraordinary ar – from tranquil sensory ga obstacle course to a refine thoughtfully designed indo and a scenic cycle path.

- private community
- y of experiences
- lens and a water
- clubhouse,
- r workspaces



Every day unfolds with new experiences and excitement. Relish a cinematic experience in the open-air theatre or create unforgettable moments in the BBQ Area and Party Terrace. This vibrant community caters to every need, allowing you to embrace life in its fullest, most enriching form.

- -

10 1

Skyvue - Amenities	
S.no	Outdoor Amenities
1	Kid's Play Zone
2	Outdoor Game Area
3	Infinity Pool
4	Kid's Pool
5	Jacuzzi
6	Fitness / Gym Area
7	Yoga And Meditation Area
8	Walking / Jogging Loop
9	BBQ Area
10	Party Terrace
11	Open Picnic Lawn
12	Open Viewing & Seating Deck
13	Open Seating Bean Bags Lawn
14	Central Water Feature
15	Community Gardening Space
16	Skateboarding Park
17	Open Cinema Area
18	Outdoor Crossfit / Gym Area
19	BBQ Area / Open Gathering
20	Outdoor Table Games
21	Circuit Training / Gym Area
22	Open Lawn
23	Open Party Terrace
24	Open Amphitheater Seating
25	Open Viewing Deck

Skyvue - Amenities	
S.no	Indoor Amenities
1	Music Room
2	Art Room
3	Sauna and Steam
4	Indoor Gym
5	Indoor Yoga Studio
6	Multipurpose Hall
7	Indoor Movie Theatre
8	Reading Room
9	Library/Reading Room
10	Executive Lounge
11	Majlis
12	Meditation Lounge
13	Cards room, Chess and Carrom
14	Kids Playroom
15	Indoor video game room/ Teenage space



Find your Connection


It's not just about sharing space; it's about fostering connections, offering support, and cultivating a true sense of belonging.

Unwind, recharge, and refresh your mind and body with exclusive clubhouse-style amenities right at home.











Fresh, Bright and Breezy

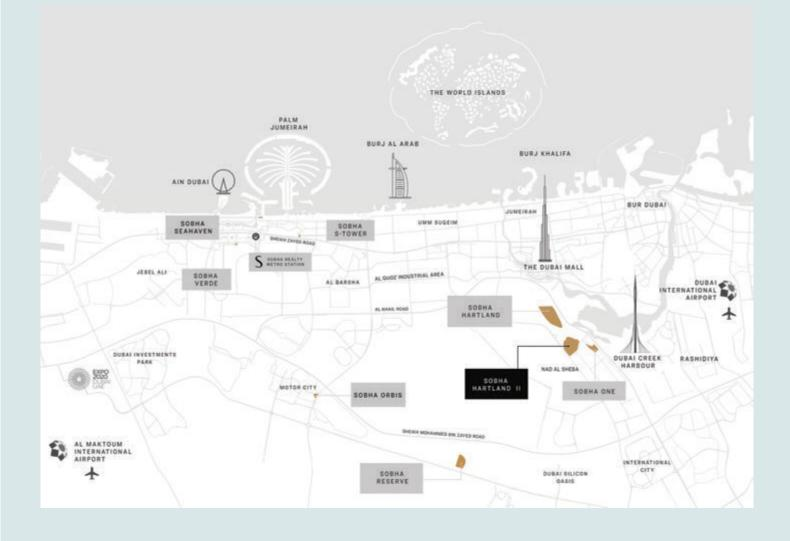
Irradiating with natural light through floor-to-ceiling glazed walls, Skyvue Solair exudes an air of sophistication and luxury at every point. Wake up invigorated and ready to face another sublime day in paradise.



Residences Tailored to Perfection

Within these walls, tranquility reigns, as triangular elegance and refined design effortlessly guide one back to the serene perfection.

LOCATION MAP



Q

MASTER PLAN





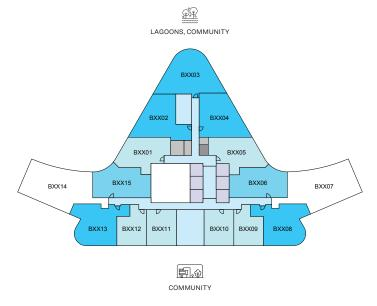
SITE PLAN



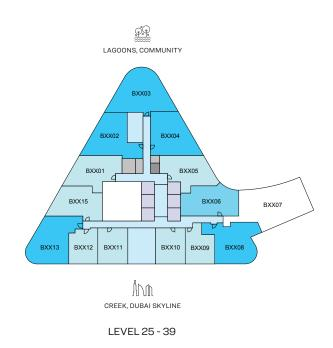
FLOOR PLAN LAYOUT

SKYVUE SOLAIR





LEVEL 08 - 20

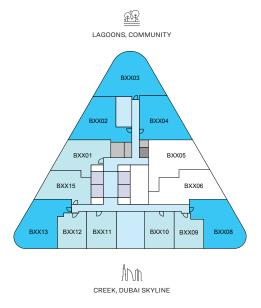




FLOOR PLAN LAYOUT

SKYVUE SOLAIR





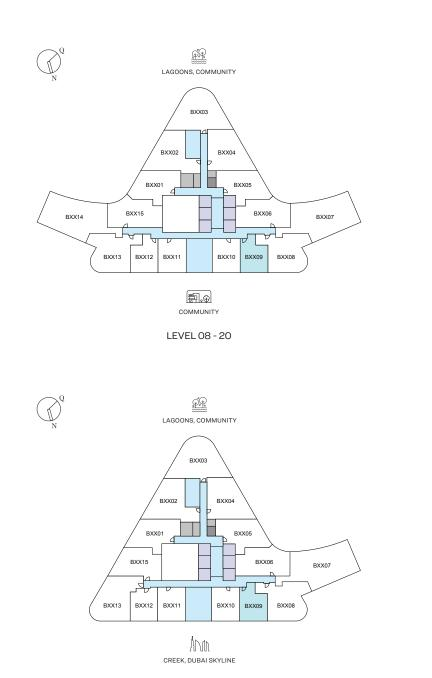
LEVEL 44 - 58



TOTAL SALEABLE AREA

SUITE = 499.45 SQ.FT. BALCONY = 51.13 SQ.FT. TOTAL = 550.58 SQ.FT.

UNIT



LEVEL 25 - 39

List of unit numbers with this unit plan:

VIEWS

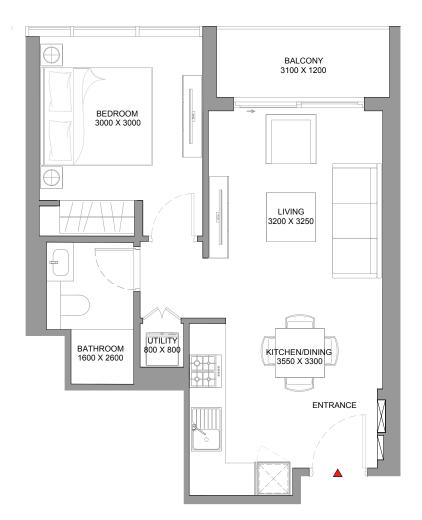
Community

B809, B909, B1009, B1109, B1209, B1309, B1409, B1509, B1609, B1709, B1809, B1909, B2009, B2509, B2609, B2709, B2809, B3009, B3109, B3209, B3209, B3409, B3509

Ras Al Khor, Creek

B3609, B3709, B3809, B3909

TOTAL SALEABLE AREA SUITE = 499.45 SQ.FT. BALCONY = 51.13 SQ.FT. TOTAL = 550.58 SQ.FT.



List of unit numbers with this unit plan:

VIEWS

Community

B809, B909, B1009, B1109, B1209, B1309, B1409, B1509, B1609, B1709, B1809, B1909, B2009, B2509, B2609, B2709, B2809, B3009, B3109, B3209, B3209, B3409, B3509

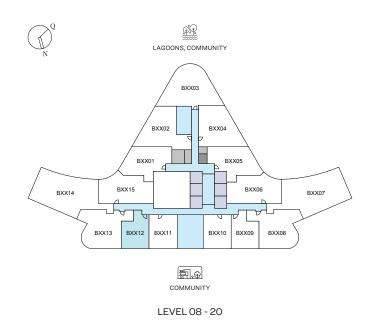
Ras Al Khor, Creek

B3609, B3709, B3809, B3909

TOTAL SALEABLE AREA

SUITE = 499.45 SQ.FT. BALCONY = 51.13 SQ.FT. TOTAL = 550.58 SQ.FT.

UNIT



List of unit numbers with this unit plan:

VIEWS

Community

B812, B912, B1012, B1112, B1212, B1312, B1412, B1512, B1612, B1712, B1812, B1912, B2012

TOTAL SALEABLE AREA SUITE = 499.45 SQ.FT. BALCONY = 51.13 SQ.FT. TOTAL = 550.58 SQ.FT.



List of unit numbers with this unit plan:

VIEWS

Community

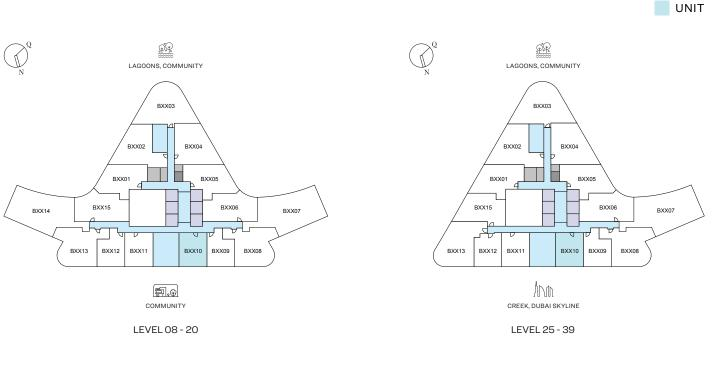
B812, B912, B1012, B1112, B1212, B1312, B1412, B1512, B1612, B1712, B1812, B1912, B2012

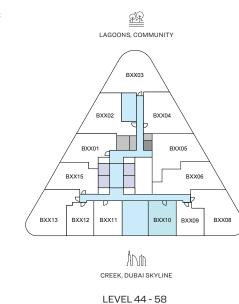
1 BEDROOM APARTMENT

TYPE B (with balcony)

TOTAL SALEABLE AREA SUITE = 496.86 SQ.FT.

BALCONY = 51.13 SQ.FT. TOTAL = 547.99 SQ.FT.





List of unit numbers with this unit plan:

VIEWS

Community

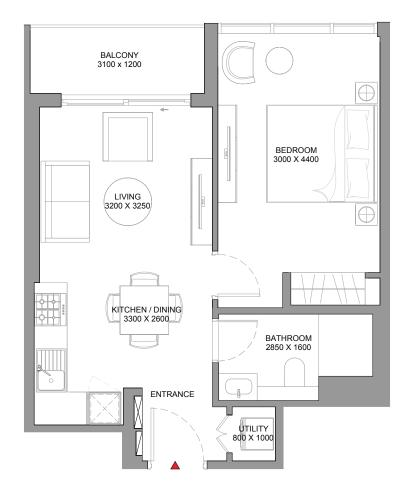
B810, B910, B1010, B1110, B1210, B1310, B1410, B1510, B1610, B1710, B1810, B1910, B2010, B2510, B2610, B2710, B2810, B2910, B3010, B3110, B3210, B3310, B3410, B3510

Ras Al Khor, Creek

B3610, B3710, B3810, B3910, B4410, B4510, B4610, B4710, B4810, B4910, B5010, B5110, B5210, B5310, B5410, B5510, B5610, B5710, B5810

1 BEDROOM APARTMENT TYPE B (with balcony)

TOTAL SALEABLE AREA SUITE = 496.86 SQ.FT. BALCONY = 51.13 SQ.FT. TOTAL = 547.99 SQ.FT.



List of unit numbers with this unit plan:

VIEWS

Community

B810, B910, B1010, B1110, B1210, B1310, B1410, B1510, B1610, B1710, B1810, B1910, B2010, B2510, B2610, B2710, B2810, B2910, B3010, B3110, B3210, B3310, B3410, B3510

Ras Al Khor, Creek

B3610, B3710, B3810, B3910, B4410, B4510, B4610, B4710, B4810, B4910, B5010, B5110, B5210, B5310, B5410, B5510, B5610, B5710, B5810

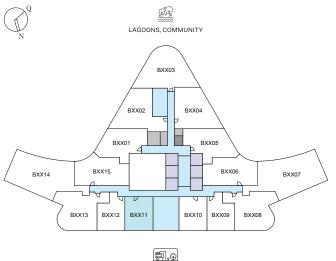


1 BEDROOM APARTMENT TYPE B (with balcony) VARIANT 1

TOTAL SALEABLE AREA

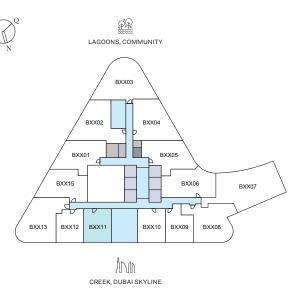
SUITE = 496.86 SQ.FT. BALCONY = 51.13 SQ.FT. TOTAL = 547.99 SQ.FT.

UNIT

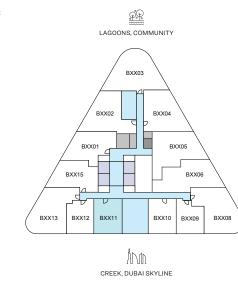


COMMUNITY

LEVEL 08 - 20



LEVEL 25 - 39



LEVEL 44 - 58

List of unit numbers with this unit plan:

VIEWS

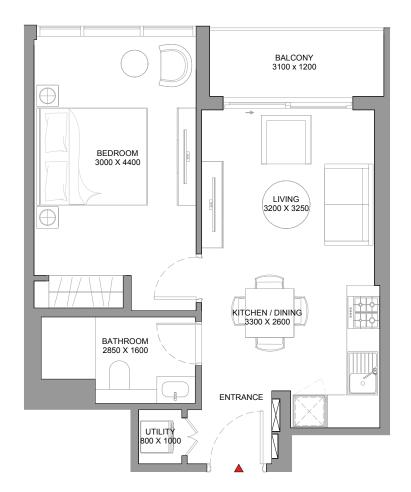
Community

B811, B911, B1011, B1111, B1211, B1311, B1411, B1511, B1611, B1711, B1811, B1911, B2011, B2511, B2611, B2711, B2811, B2911, B3011, B3111, B3211, B3311, B3411, B3511

Ras Al Khor, Creek

B3611, B3711, B3811, B3911, B4411, B4511, B4611, B4711, B4811, B4911, B5011, B5111, B5211, B5311, B5411, B5511, B5611, B5711, B5811

1 BEDROOM APARTMENT TYPE B (with balcony) VARIANT 1 TOTAL SALEABLE AREA SUITE = 496.86 SQ.FT. BALCONY = 51.13 SQ.FT. TOTAL = 547.99 SQ.FT.



List of unit numbers with this unit plan:

VIEWS

Community

B811, B911, B1011, B1111, B1211, B1311, B1411, B1511, B1611, B1711, B1811, B1911, B2011, B2511, B2611, B2711, B2811, B2911, B3011, B3111, B3211, B3311, B3411, B3511

Ras Al Khor, Creek

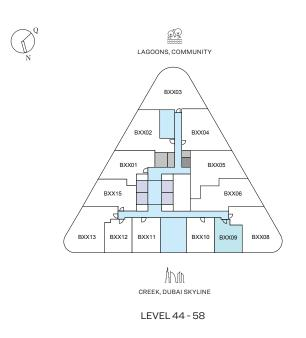
B3611, B3711, B3811, B3911, B4411, B4511, B4611, B4711, B4811, B4911, B5011, B5111, B5211, B5311, B5411, B5511, B5611, B5711, B5811



TOTAL SALEABLE AREA

SUITE = 482.33 SQ.FT. BALCONY = 51.13 SQ.FT. TOTAL = 533.46 SQ.FT.

UNIT



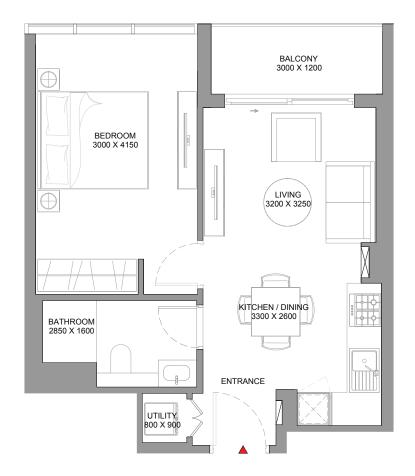
List of unit numbers with this unit plan:

VIEWS

Ras Al Khor, Creek

B4409, B4509, B4609, B4709, B4809, B4909, B5009, B5109, B5209, B5309, B5409, B5509, B5609, B5709, B5809

1 BEDROOM APARTMENT TYPE B (with balcony) VARIANT 2 TOTAL SALEABLE AREA SUITE = 482.33 SQ.FT. BALCONY = 51.13 SQ.FT. TOTAL = 533.46 SQ.FT.



List of unit numbers with this unit plan:

VIEWS

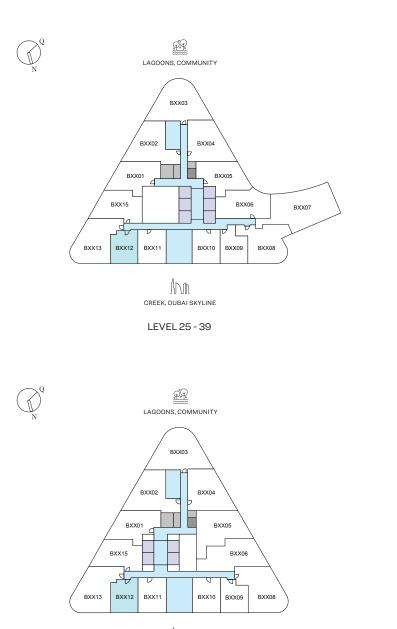
Ras Al Khor, Creek

B4409, B4509, B4609, B4709, B4809, B4909, B5009, B5109, B5209, B5309, B5409, B5509, B5609, B5709, B5809

TOTAL SALEABLE AREA

SUITE = 482.33 SQ.FT. BALCONY = 51.13 SQ.FT. TOTAL = 533.46 SQ.FT.

UNIT



CREEK, DUBAI SKYLINE

LEVEL 44 - 58

List of unit numbers with this unit plan:

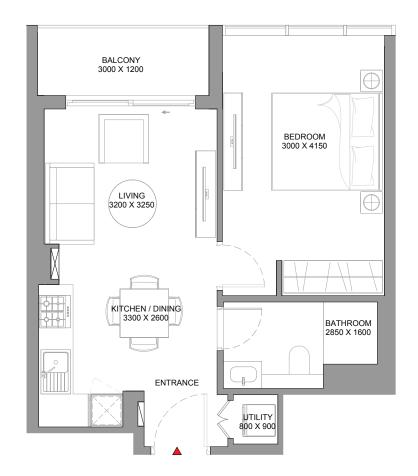
VIEWS

Community

B2512, B2612, B2712, B2812, B2912, B3012, B3112, B3212, B3312, B3412, B3512

Ras Al Khor, Creek

B3612, B3712, B3812, B3912, B4412, B4512, B4612, B4712, B4812, B4912, B5012, B5112, B5212, B5312, B5412, B5512, B5612, B5712, B5812, B5612, B5712, B5812, B5612, B5712, B5812, B5612, B5712, B5812, B5712, B5



List of unit numbers with this unit plan:

VIEWS

Community

B2512, B2612, B2712, B2812, B2912, B3012, B3112, B3212, B3312, B3412, B3512

Ras Al Khor, Creek

B3612, B3712, B3812, B3912, B4412, B4512, B4612, B4712, B4812, B4912, B5012, B5112, B5212, B5312, B5412, B5512, B5612, B5712, B5812

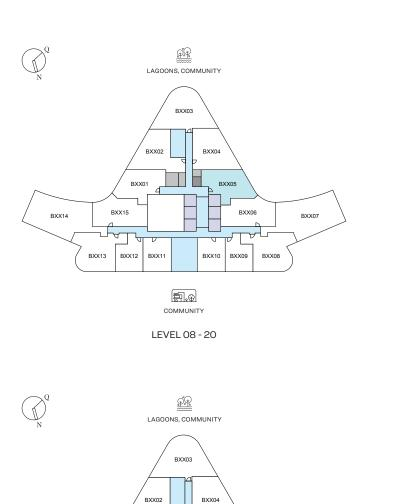
TOTAL SALEABLE AREA



TOTAL SALEABLE AREA SUITE = 611.39 SQ.FT. BALCONY = 143.81 SQ.FT.

TOTAL = 755.20 SQ.FT.

UNIT



BXX04

BXX10

BXX05

BXX06

5

BXX09

BXX08

BXX07

CREEK, DUBAI SKYLINE LEVEL 25 - 39

ANA

BXX01

BXX15

f

BXX12 BXX11

BXX13

đ

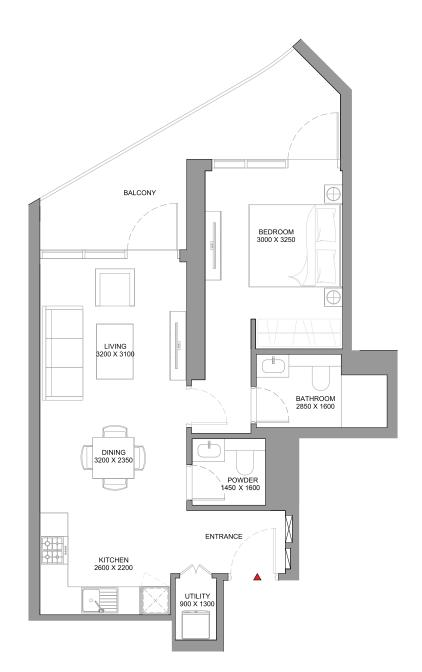
List of unit numbers with this unit plan:

VIEWS

Amenities B805, B905, B1005

Community

B1105, B1205, B1305, B1405, B1505, B1605, B1705, B1805, B1905, B2005, B2505, B2605, B2705, B2805, B2905, B3005, B3105, B3205, B3305, B3405, B3505, B3605, B3705, B3805, B3905



List of unit numbers with this unit plan:

VIEWS

Amenities B805, B905, B1005

Community

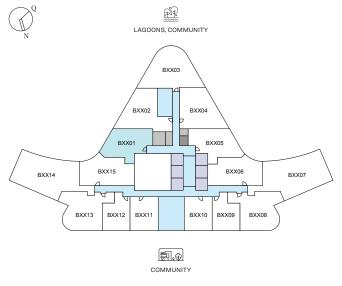
B1105, B1205, B1305, B1405, B1505, B1605, B1705, B1805, B1905, B2005, B2505, B2605, B2705, B2805, B2905, B3005, B3105, B3205, B3305, B3405, B3505, B3605, B3705, B3805, B3905



1 BEDROOM APARTMENT TYPE C (with powder room + balcony) VARIANT 1

TOTAL SALEABLE AREA SUITE = 613.33 SQ.FT. BALCONY = 143.81 SQ.FT. TOTAL = 757.14 SQ.FT.

UNIT



LEVEL 08 - 20

List of unit numbers with this unit plan:

VIEWS

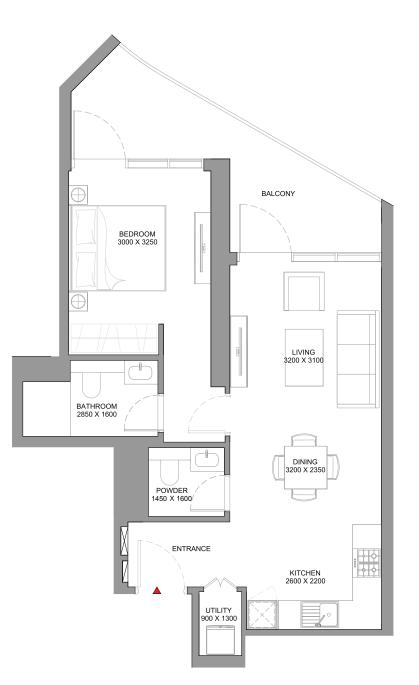
Amenities B801, B901, B1001

Community

B1101, B1201, B1301, B1401, B1501, B1601, B1701, B1801, B1901, B2001

1 BEDROOM APARTMENT TYPE C (with powder room + balcony) VARIANT 1

TOTAL SALEABLE AREA SUITE = 613.33 SQ.FT. BALCONY = 143.81 SQ.FT. TOTAL = 757.14 SQ.FT.



List of unit numbers with this unit plan:

VIEWS

Amenities B801, B901, B1001

Community

B1101, B1201, B1301, B1401, B1501, B1601, B1701, B1801, B1901, B2001

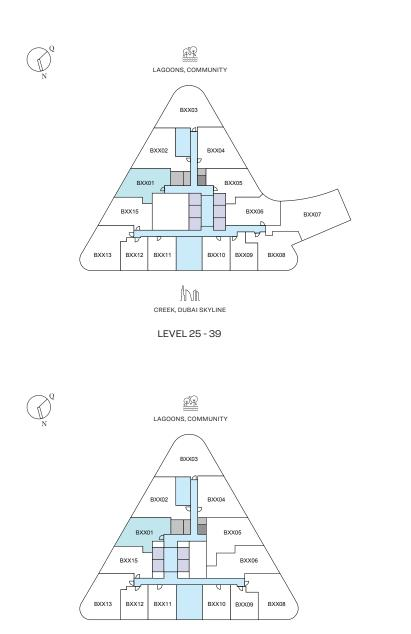
N



TOTAL SALEABLE AREA SUITE = 645.08 SQ.FT. BALCONY = 120.45 SQ.FT.

TOTAL = 765.53 SQ.FT.

UNIT



CREEK, DUBAI SKYLINE

LEVEL 44 - 58

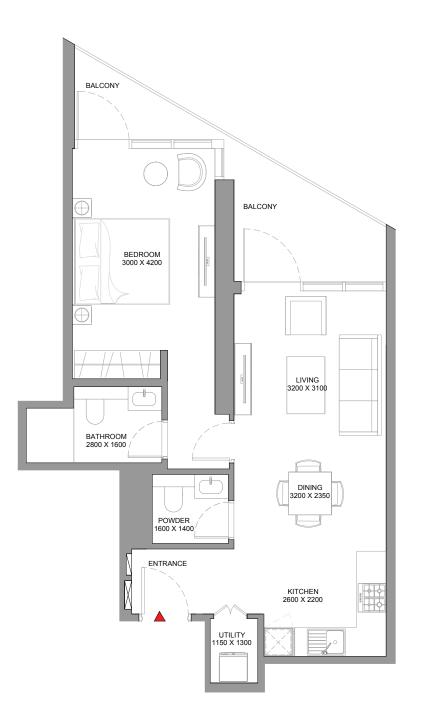
List of unit numbers with this unit plan:

VIEWS

Community

B2501, B2601, B2701, B2801, B2901, B3001, B3101, B3201, B3301, B3401, B3501, B3601, B3701, B3801, B3901, B4401, B4501, B4601, B4701, B4801, B4901, B5001, B5101, B5201, B5301, B5401, B5501, B5601, B5701, B5801

TOTAL SALEABLE AREA SUITE = 645.08 SQ.FT. BALCONY = 120.45 SQ.FT. TOTAL = 765.53 SQ.FT.



List of unit numbers with this unit plan:

VIEWS

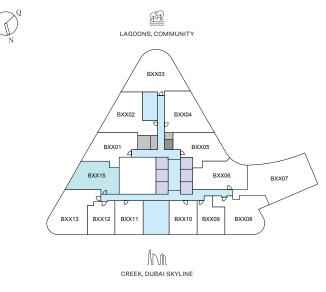
Community

B2501, B2601, B2701, B2801, B2901, B3001, B3101, B3201, B3301, B3401, B3501, B3601, B3701, B3801, B3901, B4401, B4501, B4601, B4701, B4801, B4901, B5001, B5101, B5201, B5301, B5401, B5501, B5601, B5701, B5801

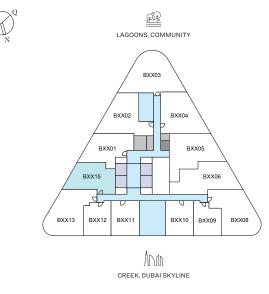
TOTAL SALEABLE AREA

SUITE = 674.36 SQ.FT. BALCONY = 125.61 SQ.FT. TOTAL = 799.97 SQ.FT.





LEVEL 25 - 39



LEVEL 44 - 58

List of unit numbers with this unit plan:

VIEWS

Community, Lagoon

B2515, B2615, B2715, B2815, B2915, B3015, B3115, B3215, B3315, B3415, B3515, B3615, B3715, B3815, B3915, B4415, B4515, B4615, B4715, B4815, B4915, B5015, B5115, B5215, B5315, B5415, B5515, B5615, B5715, B5815

TOTAL SALEABLE AREA SUITE = 674.36 SQ.FT. BALCONY = 125.61 SQ.FT. TOTAL = 799.97 SQ.FT.



List of unit numbers with this unit plan:

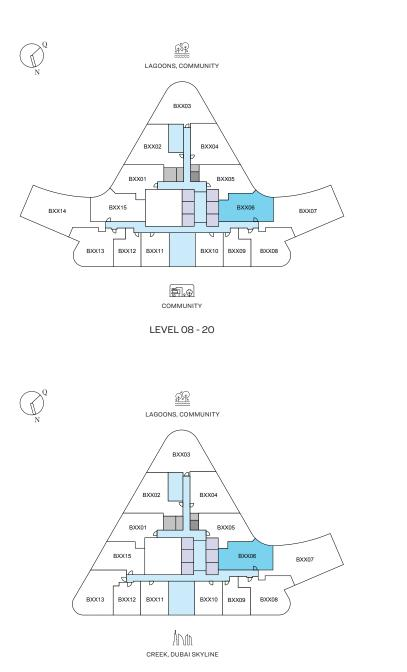
VIEWS

Community, Lagoon

B2515, B2615, B2715, B2815, B2915, B3015, B3115, B3215, B3315, B3415, B3515, B3615, B3715, B3815, B3915, B4415, B4515, B4615, B4715, B4815, B4915, B5015, B5115, B5215, B5315, B5415, B5515, B5615, B5715, B5815

TOTAL SALEABLE AREA SUITE = 745.08 SQ.FT. BALCONY = 146.39 SQ.FT. TOTAL = 891.47 SQ.FT.

UNIT



LEVEL 25 - 39

List of unit numbers with this unit plan:

VIEWS

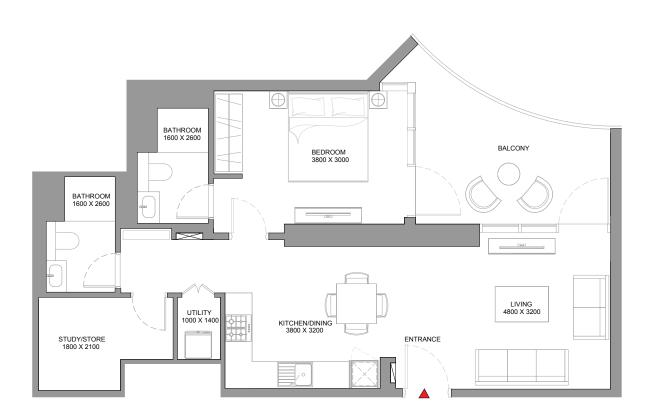
Amenities, Lagoon B806, B906, B1006

Community, Lagoon

B1106, B1206, B1306, B1406, B1506, B1606, B1706, B1806, B1906, B2006, B2506, B2606, B2706, B2806, B2906, B3006, B3106, B3206, B3306, B3406, B3506, B3606, B3706, B3806, B3906

1.5 BEDROOM APARTMENT TYPE A (with study room and powder + balcony)

TOTAL SALEABLE AREA SUITE = 745.08 SQ.FT. BALCONY = 146.39 SQ.FT. TOTAL = 891.47 SQ.FT.



List of unit numbers with this unit plan:

VIEWS

Amenities, Lagoon B806, B906, B1006

Community, Lagoon

B1106, B1206, B1306, B1406, B1506, B1606, B1706, B1806, B1906, B2006, B2506, B2606, B2706, B2806, B2906, B3006, B3106, B3206, B3306, B3406, B3506, B3606, B3706, B3806, B3906

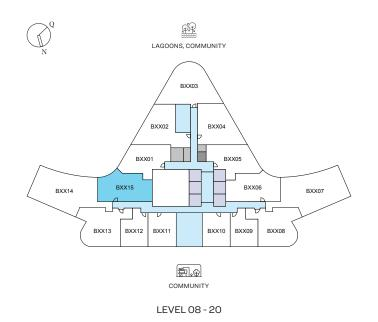


1.5 BEDROOM APARTMENT

TYPE A (with study room and powder + balcony) VARIANT 1

TOTAL SALEABLE AREA SUITE = 745.08 SQ.FT. BALCONY = 146.39 SQ.FT. TOTAL = 891.47 SQ.FT.





List of unit numbers with this unit plan:

VIEWS

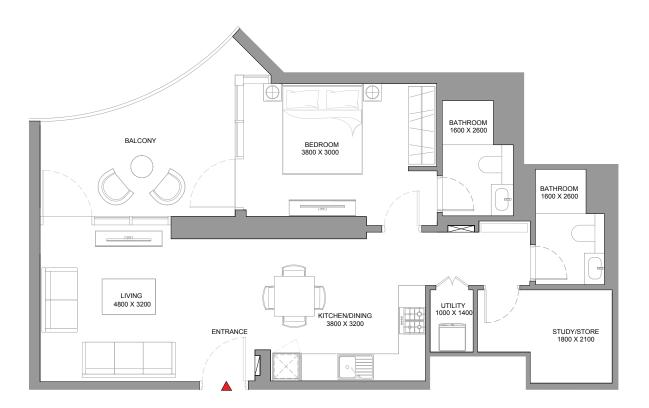
Amenities, Lagoon B815, B915, B1015

Community, Lagoon B1115, B1215, B1315, B1415, B1515, B1615, B1715, B1815, B1915, B2015

1.5 BEDROOM APARTMENT

TYPE A (with study room and powder + balcony) VARIANT 1

TOTAL SALEABLE AREA SUITE = 745.08 SQ.FT. BALCONY = 146.39 SQ.FT. TOTAL = 891.47 SQ.FT.



List of unit numbers with this unit plan:

VIEWS

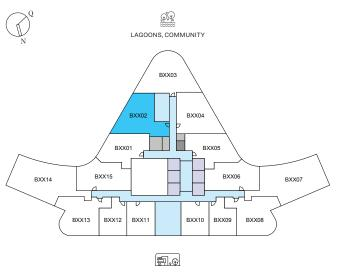
Amenities, Lagoon B815, B915, B1015

Community, Lagoon B1115, B1215, B1315, B1415, B1515, B1615, B1715, B1815, B1915, B2015

2 BEDROOM APARTMENT

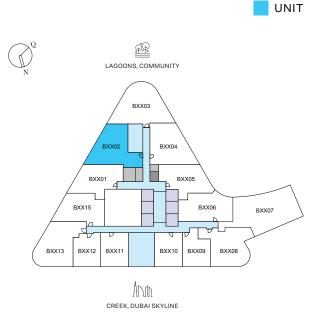
TYPE A (with store room and shared powder + balcony)

TOTAL SALEABLE AREA SUITE = 854.22 SQ.FT. BALCONY = 123.03 SQ.FT. TOTAL = 977.25 SQ.FT.

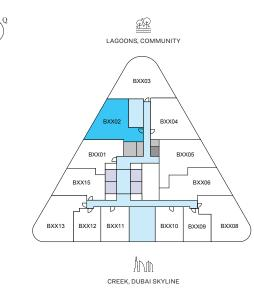


COMMUNITY

LEVEL 08, 11 - 18, 20



LEVEL 25 - 28, 30 - 34, 36 - 38





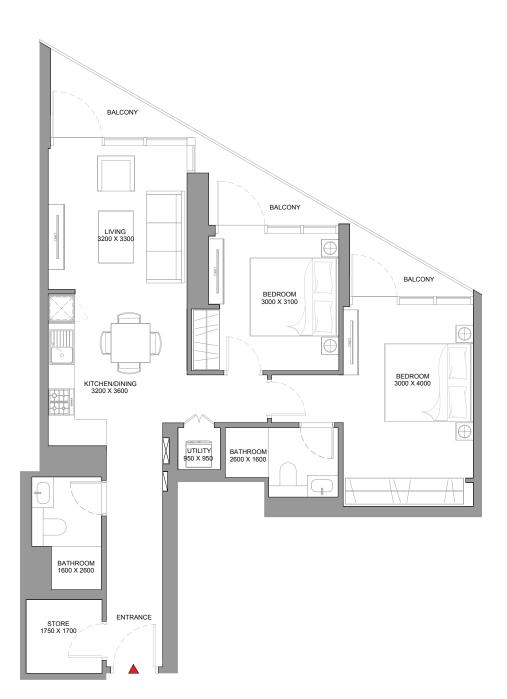
List of unit numbers with this unit plan:

VIEWS

Amenities B802

Community

B1102, B1202, B1302, B1402, B1502, B1602, B1702, B1802, B2002, B2502, B2602, B2702, B2802, B3002, B3102, B3202, B3302, B3402, B3602, B3702, B3802, B4402, B4502, B4602, B4702, B4802, B5002, B5102, B5202, B5302, B5502, B5602, B5702, B5802



List of unit numbers with this unit plan:

VIEWS

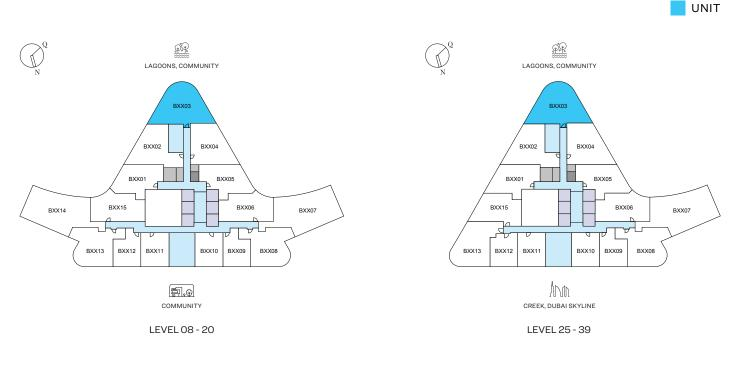
Amenities B802

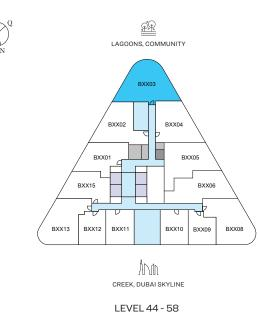
Community

B1102, B1202, B1302, B1402, B1502, B1602, B1702, B1802, B2002, B2502, B2602, B2702, B2802, B3002, B3102, B3202, B3302, B3402, B3602, B3702, B3802, B4402, B4502, B4602, B4702, B4802, B5002, B5102, B5202, B5302, B5502, B5602, B5702, B5802



TOTAL SALEABLE AREA SUITE = 1044.21 SQ.FT. BALCONY = 84.39 SQ.FT. TOTAL = 1128.60 SQ.FT.





List of unit numbers with this unit plan:

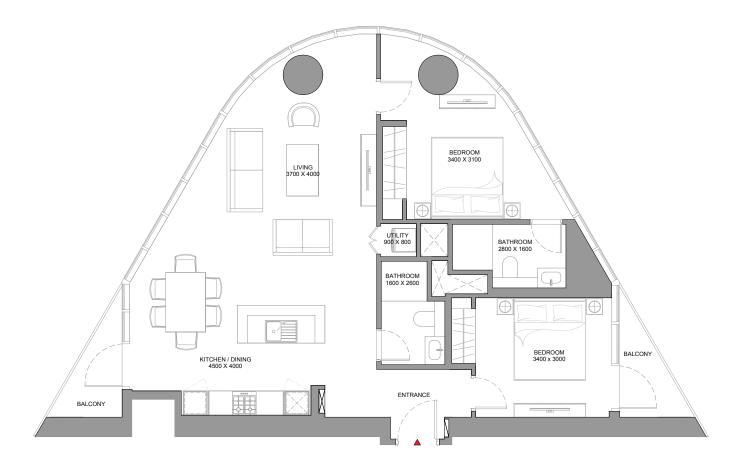
VIEWS

180 degrees view (Amenities, Lagoon) B803, B903,B1003

180 degrees view (Community, Lagoon)

B1103, B1203, B1303, B1403, B1503, B1603, B1703, B1803, B1903, B2003, B2503, B2603, B2703, B2803, B2903, B3003, B3103, B3203, B3303, B3403, B3503, B3603, B3703, B3803, B3903, B4403, B4503, B4603, B4703, B4803, B4903, B5003, B5103, B5203, B5303, B5403, B5503, B5503, B5603, B5703, B5803

TOTAL SALEABLE AREA SUITE = 1044.21 SQ.FT. BALCONY = 84.39 SQ.FT. TOTAL = 1128.60 SQ.FT.



List of unit numbers with this unit plan:

VIEWS

180 degrees view (Amenities, Lagoon) B803, B903,B1003

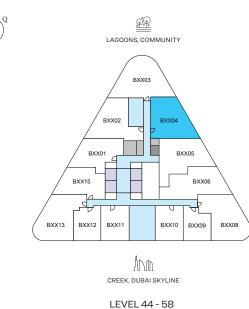
180 degrees view (Community, Lagoon)

B1103, B1203, B1303, B1403, B1503, B1603, B1703, B1803, B1903, B2003, B2503, B2603, B2703, B2803, B2903, B3003, B3103, B3203, B3303, B3403, B3503, B3603, B3703, B3803, B3903, B4403, B4503, B4603, B4703, B4803, B4903, B5003, B5103, B5203, B5303, B5403, B5503, B5603, B5703, B5803

TOTAL SALEABLE AREA SUITE = 811.17 SQ.FT. BALONY = 123.03 SQ.FT.

TOTAL = 934.20 SQ.FT.





List of unit numbers with this unit plan:

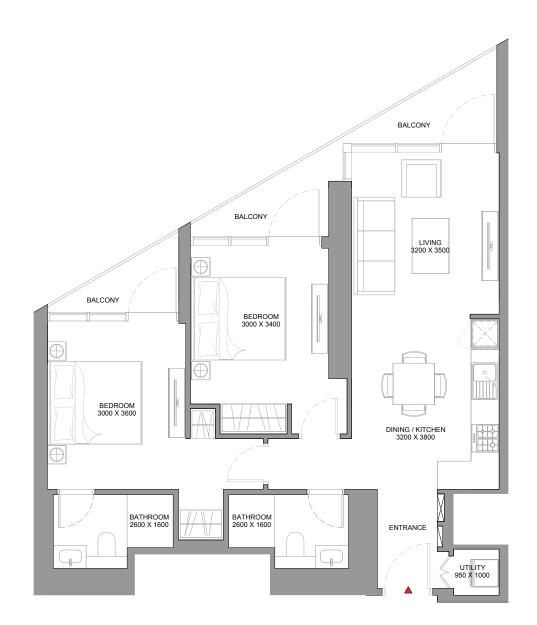
VIEWS

Amenities

B804, B904, B1004

Community

B1104, B1204, B1304, B1404, B1504, B1604, B1704, B1804, B1904, B2004, B2504, B2604, B2704, B2804, B2904, B3004, B3104, B3204, B3304, B3304, B3304, B3304, B3304, B3304, B4404, B4504, B4604, B4704, B4804, B4904, B5004, B5104, B5204, B5304, B5304, B5504, B5604, B5704, B5804



List of unit numbers with this unit plan:

VIEWS

Amenities

B804, B904, B1004

Community

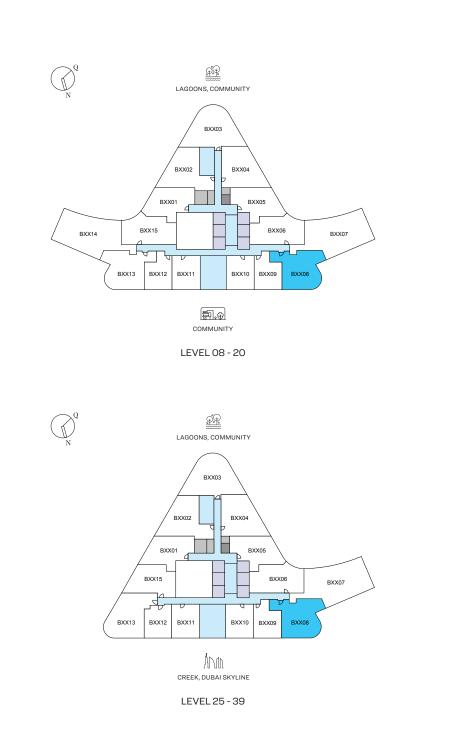
B1104, B1204, B1304, B1404, B1504, B1604, B1704, B1804, B1904, B2004, B2504, B2604, B2704, B2804, B2904, B3004, B3104, B3204, B3304, B3404, B3504, B3604, B3704, B3804, B3904, B4404, B4504, B4604, B4704, B4804, B4904, B5004, B5104, B5204, B5304, B5404, B5504, B5604, B5704, B5804



TOTAL SALEABLE AREA SUITE = 909.12 SQ.FT. BALCONY = 60.82 SQ.FT.

BALCONY = 60.82 SQ.FT. TOTAL = 969.94 SQ.FT.

UNIT



List of unit numbers with this unit plan:

VIEWS

Community

B808, B908, B1008, B1008, B1208, B1308, B1408, B1508, B1608, B1708, B1808, B1908, B2008, B2508, B2608, B2708, B2808, B2908, B3008, B3108, B3208, B3308, B3408, B3508

Ras Al Khor, Creek, Downtown Skyline B3608, B3708, B3808, B3908



List of unit numbers with this unit plan:

VIEWS

Community

B808, B908, B1008, B1008, B1208, B1308, B1408, B1508, B1608, B1708, B1808, B1908, B2008, B2508, B2608, B2708, B2808, B2908, B3008, B3108, B3208, B3308, B3408, B3508

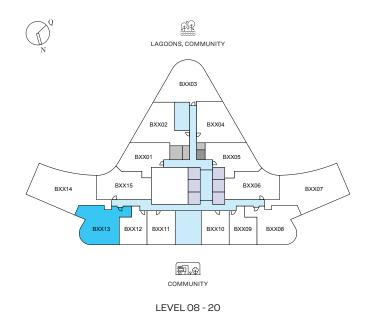
Ras Al Khor, Creek, Downtown Skyline B3608, B3708, B3808, B3908



2 BEDROOM APARTMENT TYPE D (with powder room + balcony) VARIANT 1

TOTAL SALEABLE AREA SUITE = 909.12 SQ.FT. BALCONY = 60.82 SQ.FT. TOTAL = 969.94 SQ.FT.





List of unit numbers with this unit plan:

VIEWS

Community, Dubai Skyline B813, B913, B1013, B1113, B1213, B1313, B1413, B1513, B1613, B1713, B1813, B1913, B2013

2 BEDROOM APARTMENT TYPE D (with powder room + balcony) VARIANT 1

TOTAL SALEABLE AREA SUITE = 909.12 SQ.FT. BALCONY = 60.82 SQ.FT. TOTAL = 969.94 SQ.FT.



List of unit numbers with this unit plan:

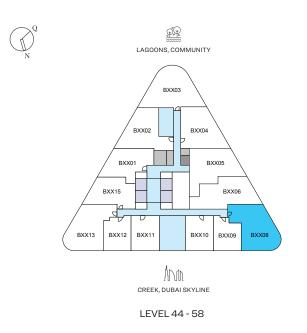
VIEWS

Community, Dubai Skyline B813, B913, B1013, B1113, B1213, B1313, B1413, B1513, B1613, B1713, B1813, B1913, B2013

TOTAL SALEABLE AREA

SUITE = 945.50 SQ.FT. BALCONY = 89.13 SQ.FT. TOTAL = 1034.63 SQ.FT.





List of unit numbers with this unit plan:

VIEWS

Ras Al Khor, Creek, Downtown Skyline

B4408, B4508, B4608, B4708, B4808, B4908, B5008, B5108, B5208, B5308, B5408, B5508, B5608, B5708, B5808



List of unit numbers with this unit plan:

VIEWS

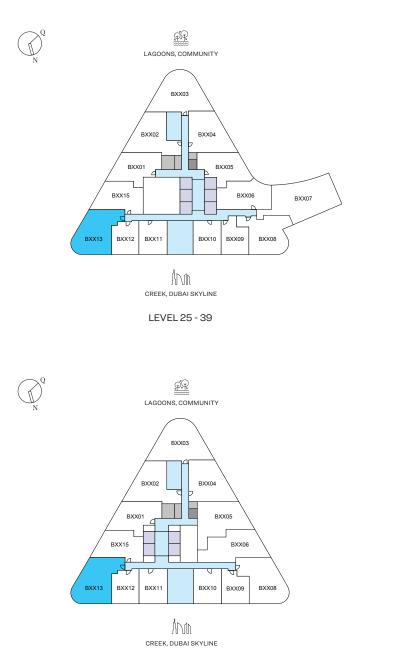
Ras Al Khor, Creek, Downtown Skyline

B4408, B4508, B4608, B4708, B4808, B4908, B5008, B5108, B5208, B5308, B5408, B5508, B5608, B5708, B5808

TOTAL SALEABLE AREA

SUITE = 945.50 SQ.FT. BALCONY = 89.13 SQ.FT. TOTAL = 1034.63 SQ.FT.

UNIT



LEVEL 44 - 58

List of unit numbers with this unit plan:

VIEWS

Community, Dubai Skyline B2513, B2613, B2713, B2813, B2913, B3013, B3113, B3213, B3313, B3413, B3513

Ras Al Khor, Creek, Dubai Skyline

B3613, B3713, B3813, B3913, B4413, B4513, B4613, B4713, B4813, B4913, B5013, B5113, B5213, B5313, B5413, B5513, B5613, B5713, B5813

2 BEDROOM APARTMENT TYPE E (with powder room + balcony) VARIANT 1



List of unit numbers with this unit plan:

VIEWS

Community, Dubai Skyline B2513, B2613, B2713, B2813, B2913, B3013, B3113, B3213, B3313, B3413, B3513

Ras Al Khor, Creek, Dubai Skyline

B3613, B3713, B3813, B3913, B4413, B4513, B4613, B4713, B4813, B4913, B5013, B5113, B5213, B5313, B5413, B5513, B5613, B5713, B5813, B5

