بىن غاطى إيليت BINGHATTI ELITE

PROJECT FACTS





BINGHATTI Elite

PROJECT FACTS

PROPERTY TYPE

RESIDENTIAL

PLOT AREA

10244.36 SQ.M / 110269.37 SQFT

DESCRIPTION

4B + G + 2P + 23 RESIDENTIAL FLOORS + ROOF

NUMBER OF UNITS


STUDIO APARTMENT: 1587

1 BEDROOM APARTMENT: 158


TOTAL UNITS

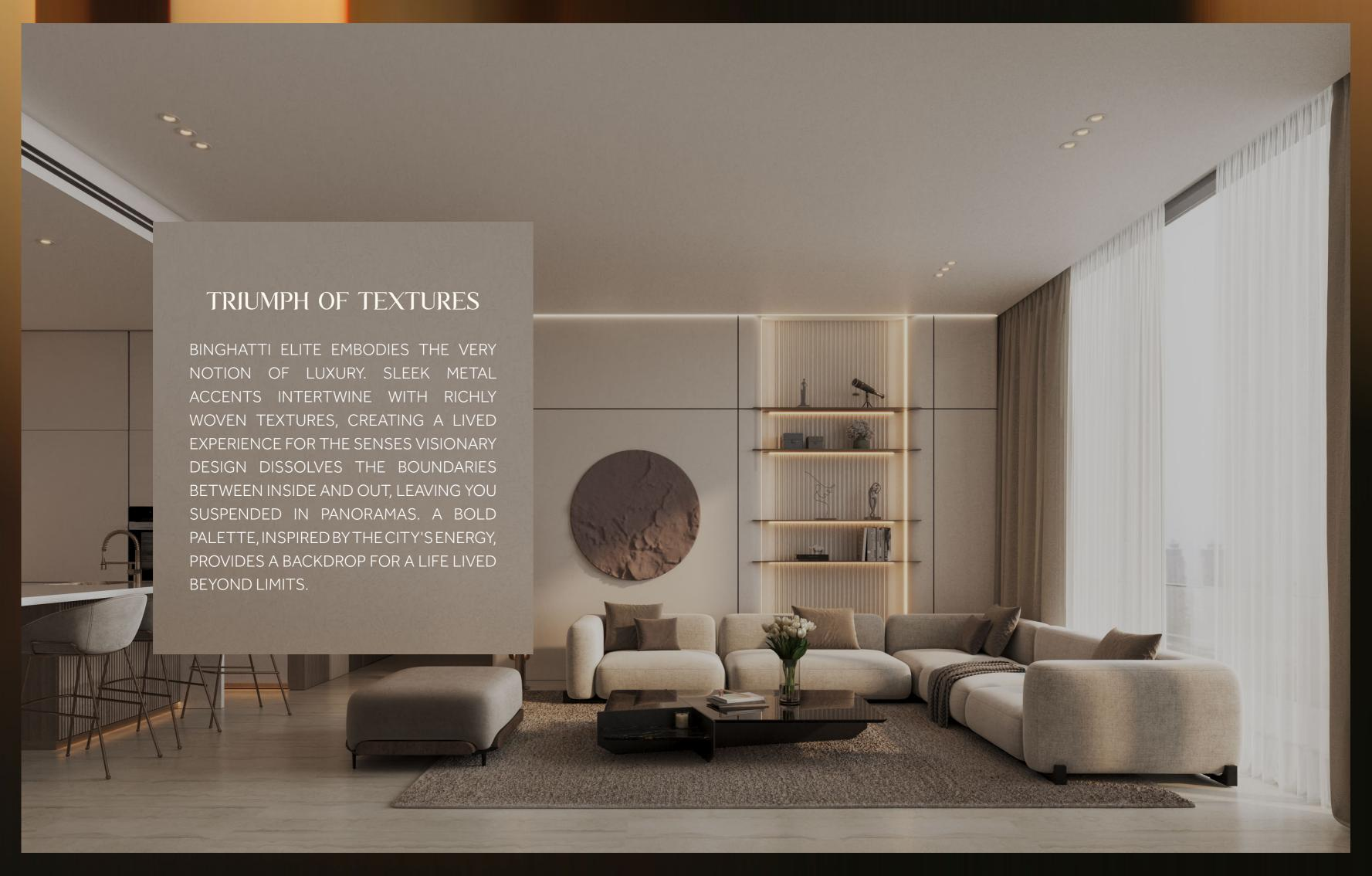
RESIDENTIAL UNITS: 1745


AMENITIES



KIDS POOL • JOGGING TRACK
OUTDOOR SEATING AREA
ADULT POOL • JACUZZI • WET DECK
POOL DECK • BASKETBALL COURT
KIDS PLAY AREA







APARTMENT MATERIALS









BINGHATTI Elite

PRICE RANGE &
RESIDENTIAL UNIT SIZE

STUDIO

NUMBER OF UNITS 1587

STARTING PRICE AED 550,000

AVERAGE OF TOTAL AREA 271-316 Sq.ft

MAX OF TOTAL AREA 363-532 Sq.ft





BINGHATTI Elite

PRICE RANGE &
RESIDENTIAL UNIT SIZE

1 BEDROOM

NUMBER OF UNITS 158

STARTING PRICE AED 875,000

AVERAGE OF TOTAL AREA 502-597 Sq.ft

MAX OF TOTAL AREA 654-1119 Sq.ft





SCAN TO VISIT THE WEBSITE