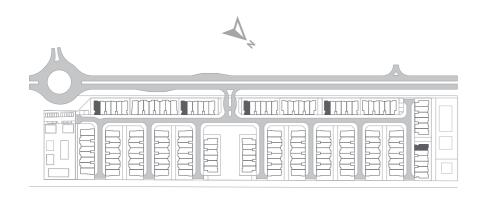
EMAAR



UNIT	TOTAL AREA	
TH01 4BED	AREA (SQFT)	AREA (SQM)
SUITE AREA	2072.59 SQFT	192.55 SQM
GARAGE AREA	321.73 SQFT	29.89 SQM
BALCONY/TERRACE AREA	216.36 SQFT	20.10 SQM
BUILT UP AREA	2610.68 SQFT	242.54 SQM

KEY PLAN









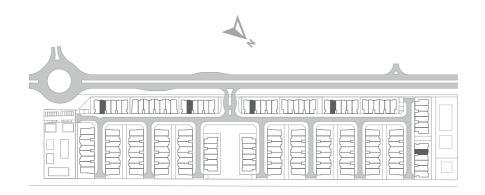
GROUND FLOOR



UNIT	TOTAL AREA	
TH02 3BED	AREA (SQFT)	AREA (SQM)
SUITE AREA	1826.96 SQFT	169.73 SQM
GARAGE AREA	381.26 SQFT	35.42 SQM
BALCONY/TERRACE AREA	286.75 SQFT	26.64 SQM
BUILT UP AREA	2494.96 SQFT	231.79 SQM

KEY PLAN









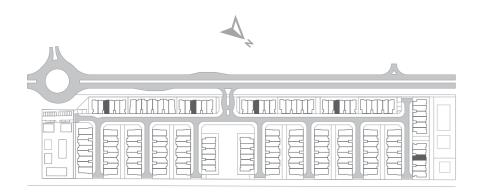
GROUND FLOOR



UNIT	TOTAL AREA	
TH03 3BED	AREA (SQFT)	AREA (SQM)
SUITE AREA	1826.20 SQFT	164.66 SQM
GARAGE AREA	381.47 SQFT	35.44 SQM
BALCONY/TERRACE AREA	286.64 SQFT	26.63 SQM
BUILT UP AREA	2494.32 SQFT	231.73 SQM

KEY PLAN









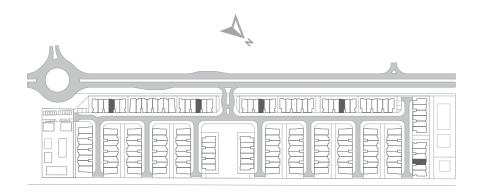
GROUND FLOOR



UNIT	TOTAL AREA	
TH04 3BED	AREA (SQFT)	AREA (SQM)
SUITE AREA	1826.20 SQFT	169.66 SQM
GARAGE AREA	381.47 SQFT	35.44 SQM
BALCONY/TERRACE AREA	286.64 SQFT	26.63 SQM
BUILT UP AREA	2494.32 SQFT	231.73 SQM

KEY PLAN









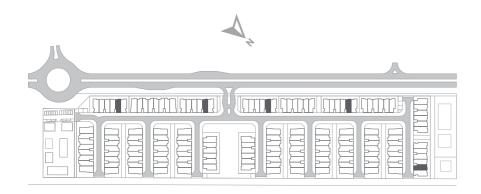
GROUND FLOOR



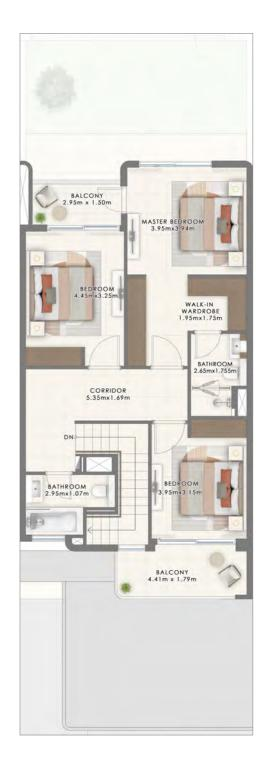
UNIT	TOTAL AREA	
TH05 3BED	AREA (SQFT)	AREA (SQM)
SUITE AREA	1826.74 SQFT	169.71 SQM
GARAGE AREA	381.47 SQFT	35.44 SQM
BALCONY/TERRACE AREA	286.75 SQFT	26.64 SQM
BUILT UP AREA	2494.96 SQFT	231.79 SQM

KEY PLAN









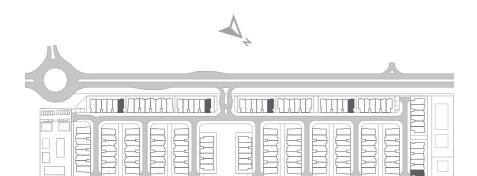
GROUND FLOOR



UNIT	TOTAL AREA	
TH06 4BED	AREA (SQFT)	AREA (SQM)
SUITE AREA	2072.59 SQFT	192.55 SQM
GARAGE AREA	321.73 SQFT	29.89 SQM
BALCONY/TERRACE AREA	216.36 SQFT	20.10 SQM
BUILT UP AREA	2610.68 SQFT	242.54 SQM

KEY PLAN









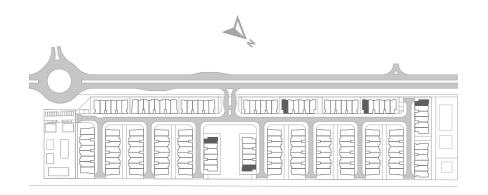
GROUND FLOOR



UNIT	TOTAL AREA	
TH01 4BED	AREA (SQFT)	AREA (SQM)
SUITE AREA	2075.60 SQFT	192.83 SQM
GARAGE AREA	311.29 SQFT	28.92 SQM
BALCONY/TERRACE AREA	288.52 SQFT	22.16 SQM
BUILT UP AREA	2625.42 SQFT	243.91 SQM

KEY PLAN









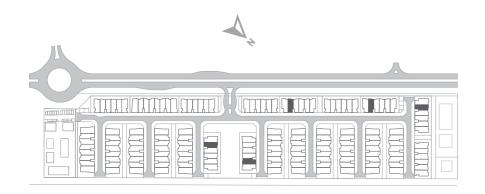
GROUND FLOOR



UNIT	TOTAL AREA	
TH02 3BED	AREA (SQFT)	AREA (SQM)
SUITE AREA	1774.86 SQFT	164.89 SQM
GARAGE AREA	316.67 SQFT	29.42 SQM
BALCONY/TERRACE AREA	283.96 SQFT	26.38 SQM
BUILT UP AREA	2375.49 SQFT	220.69 SQM

KEY PLAN







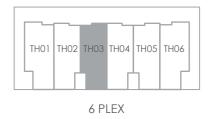


GROUND FLOOR



UNIT	TOTAL AREA	
TH03 3BED	AREA (SQFT)	AREA (SQM)
SUITE AREA	1774.21 SQFT	164.83 SQM
GARAGE AREA	316.67 SQFT	29.42 SQM
BALCONY/TERRACE AREA	284.71 SQFT	26.45 SQM
BUILT UP AREA	2375.59 SQFT	220.70 SQM

KEY PLAN









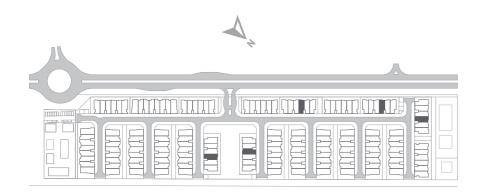
GROUND FLOOR



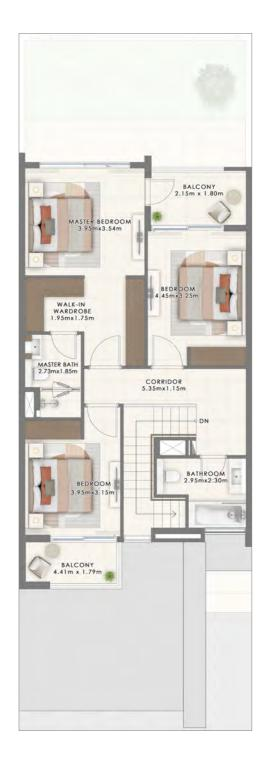
UNIT	TOTAL AREA	
TH04 3BED	AREA (SQFT)	AREA (SQM)
SUITE AREA	1774.21 SQFT	164.83 SQM
GARAGE AREA	316.67 SQFT	29.42 SQM
BALCONY/TERRACE AREA	284.71 SQFT	26.45 SQM
BUILT UP AREA	2375.59 SQFT	220.70 SQM

KEY PLAN









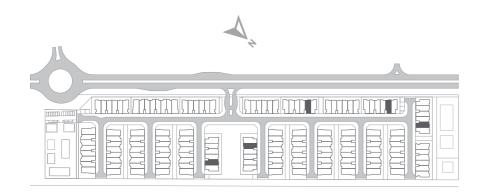
GROUND FLOOR



UNIT	TOTAL AREA	
TH05 3BED	AREA (SQFT)	AREA (SQM)
SUITE AREA	1774.86 SQFT	164.89 SQM
GARAGE AREA	316.67 SQFT	29.42 SQM
BALCONY/TERRACE AREA	283.96 SQFT	26.38 SQM
BUILT UP AREA	2375.49 SQFT	220.69 SQM

KEY PLAN









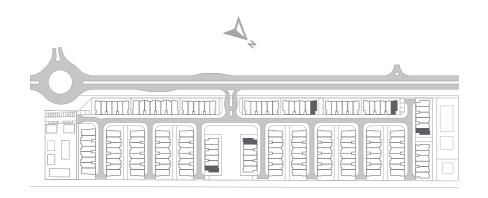
GROUND FLOOR



UNIT	TOTAL AREA	
TH06 4BED	AREA (SQFT)	AREA (SQM)
SUITE AREA	2075.60 SQFT	192.83 SQM
GARAGE AREA	311.29 SQFT	28.92 SQM
BALCONY/TERRACE AREA	237.88 SQFT	22.10 SQM
BUILT UP AREA	2624.78 SQFT	243.85 SQM

KEY PLAN







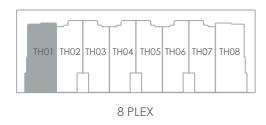


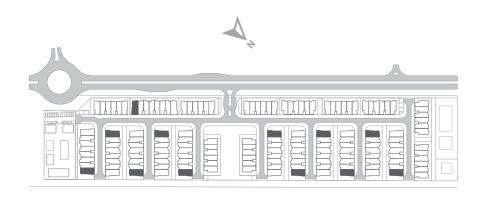
GROUND FLOOR



UNIT	TOTAL AREA	
TH01 4BED	AREA (SQFT)	AREA (SQM)
SUITE AREA	2184.86 SQFT	202.98 SQM
GARAGE AREA	509.78 SQFT	47.36 SQM
BALCONY/TERRACE AREA	173.41 SQFT	16.11 SQM
BUILT UP AREA	2868.04 SQFT	266.45 SQM

KEY PLAN









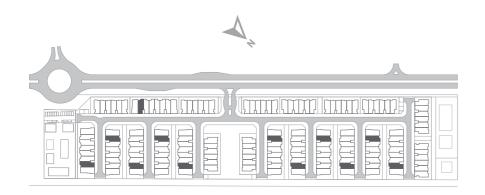
GROUND FLOOR



TH02 3BED	TOTAL AREA	
	AREA (SQFT)	AREA (SQM)
SUITE AREA	1755.27 SQFT	163.07 SQM
GARAGE AREA	343.69 SQFT	31.93 SQM
BALCONY/TERRACE AREA	161.68 SQFT	15.02 SQM
BUILT UP AREA	2260.63 SQFT	210.02 SQM

KEY PLAN









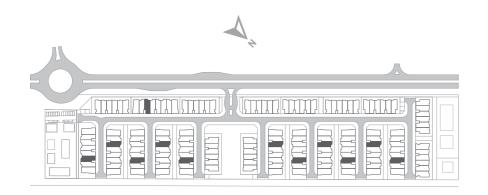
GROUND FLOOR



UNIT	TOTAL AREA	
TH03 3BED	AREA (SQFT)	AREA (SQM)
SUITE AREA	1761.40 SQFT	163.64 SQM
GARAGE AREA	342.40 SQFT	31.81 SQM
BALCONY/TERRACE AREA	161.68 SQFT	15.02 SQM
BUILT UP AREA	2265.48 SQFT	210.47 SQM

KEY PLAN









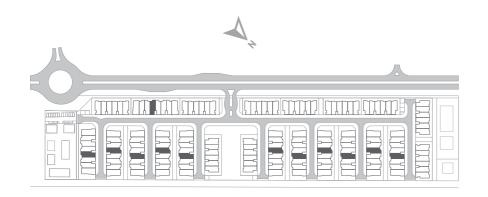
GROUND FLOOR



UNIT	TOTAL AREA	
TH04 3BED	AREA (SQFT)	AREA (SQM)
SUITE AREA	1755.27 SQFT	163.07 SQM
GARAGE AREA	342.40 SQFT	31.81 SQM
BALCONY/TERRACE AREA	161.68 SQFT	15.02 SQM
BUILT UP AREA	2259.34 SQFT	209.90 SQM

KEY PLAN









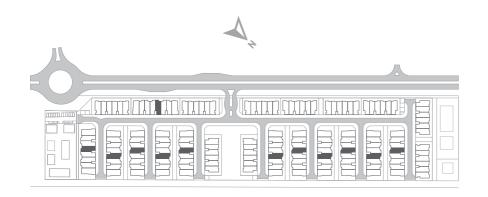
GROUND FLOOR



UNIT	TOTAL AREA	
TH05 3BED	AREA (SQFT)	AREA (SQM)
SUITE AREA	1755.27 SQFT	163.07 SQM
GARAGE AREA	342.40 SQFT	31.81 SQM
BALCONY/TERRACE AREA	161.68 SQFT	15.02 SQM
BUILT UP AREA	2259.34 SQFT	209.90 SQM

KEY PLAN









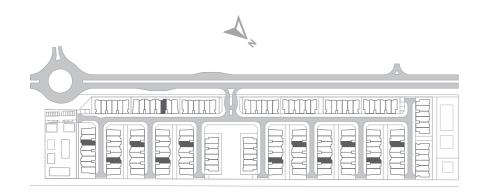
GROUND FLOOR



UNIT	TOTAL AREA	
TH06 3BED	AREA (SQFT)	AREA (SQM)
SUITE AREA	1755.27 SQFT	163.07 SQM
GARAGE AREA	342.40 SQFT	31.81 SQM
BALCONY/TERRACE AREA	161.68 SQFT	15.02 SQM
BUILT UP AREA	2259.34 SQFT	209.90 SQM

KEY PLAN









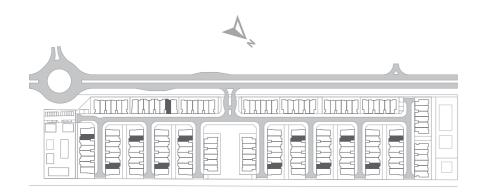
GROUND FLOOR



UNIT	TOTAL AREA	
TH07 3BED	AREA (SQFT)	AREA (SQM)
SUITE AREA	1755.16 SQFT	163.06 SQM
GARAGE AREA	343.69 SQFT	31.93 SQM
BALCONY/TERRACE AREA	161.68 SQFT	15.02 SQM
BUILT UP AREA	2260.53 SQFT	210.01 SQM

KEY PLAN







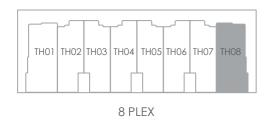


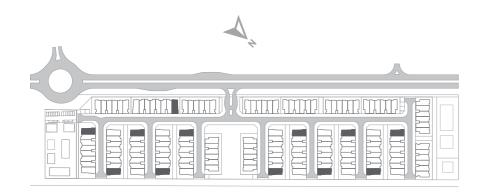
GROUND FLOOR



UNIT	TOTAL AREA	
TH08 4BED	AREA (SQFT)	AREA (SQM)
SUITE AREA	2185.50 SQFT	203.04 SQM
GARAGE AREA	509.13 SQFT	47.30 SQM
BALCONY/TERRACE AREA	173.41 SQFT	16.11 SQM
BUILT UP AREA	2868.04 SQFT	266.45 SQM

KEY PLAN









GROUND FLOOR