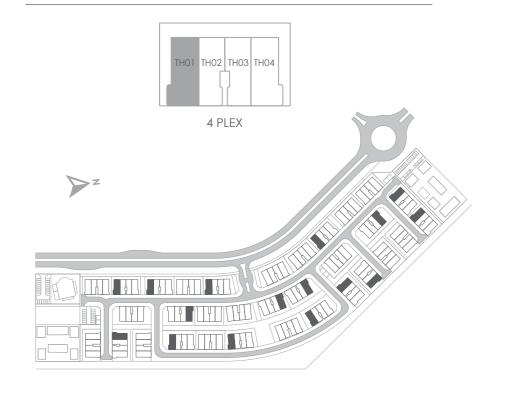
# EMAAR



# **SLATE**4 BEDROOM

UNIT	TOTAL AREA	
TH01 4BED	AREA (SQFT)	AREA (SQM)
SUITE AREA	2317.47 SQFT	215.30 SQM
GARAGE AREA	444.01 SQFT	41.25 SQM
BALCONY/TERRACE AREA	72.33 SQFT	6.72 SQM
BUILT UP AREA	2833.81 SQFT	263.27 SQM

# **KEY PLAN**







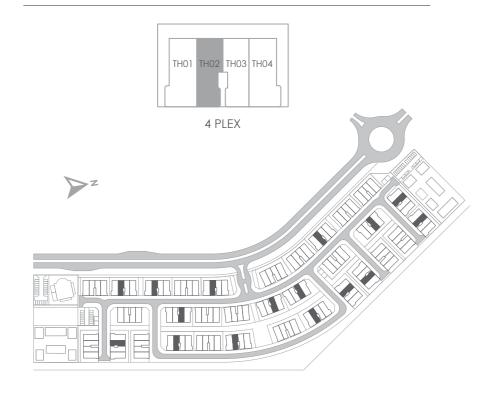
**GROUND FLOOR** 

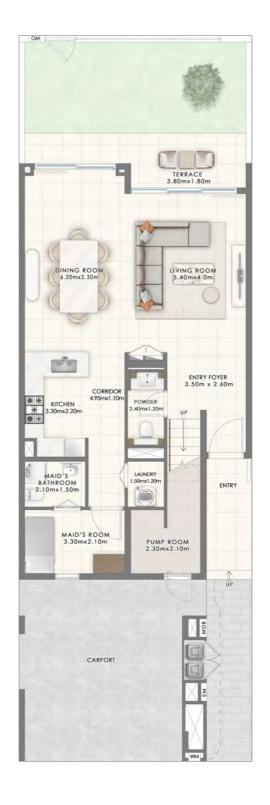


# **SLATE**3 BEDROOM

UNIT	TOTAL AREA	
TH02 3BED	AREA (SQFT)	AREA (SQM)
SUITE AREA	1982.28 SQFT	184.16 SQM
GARAGE AREA	395.25 SQFT	36.72 SQM
BALCONY/TERRACE AREA	74.81 SQFT	6.95 SQM
BUILT UP AREA	2452.34 SQFT	227.83 SQM

# **KEY PLAN**







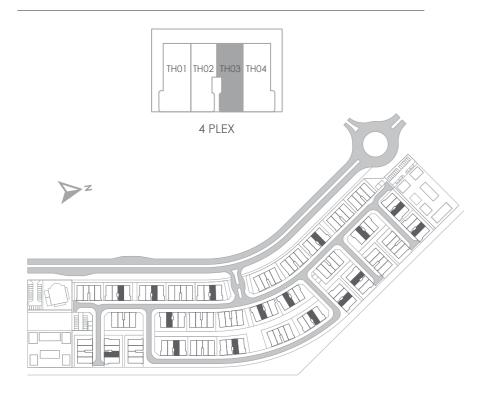


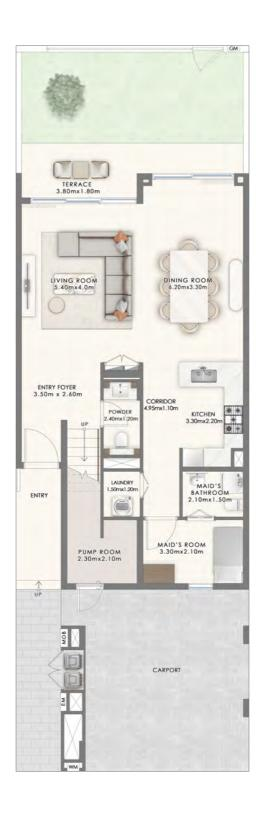


# **SLATE**3 BEDROOM

UNIT	TOTAL AREA	
TH03 3BED	AREA (SQFT)	AREA (SQM)
SUITE AREA	1982.50 SQFT	184.18 SQM
GARAGE AREA	395.25 SQFT	36.72 SQM
BALCONY/TERRACE AREA	74.06 SQFT	6.88 SQM
BUILT UP AREA	2451.80 SQFT	227.78 SQM

# **KEY PLAN**









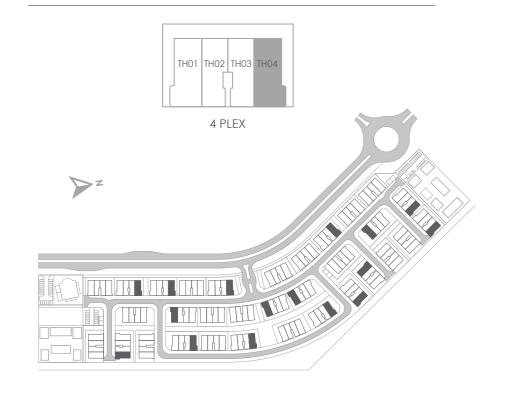
FIRST FLOOR



# **SLATE**4 BEDROOM

UNIT	TOTAL AREA	
TH04 4BED	AREA (SQFT)	AREA (SQM)
SUITE AREA	2255.58 SQFT	209.55 SQM
GARAGE AREA	509.99 SQFT	47.38 SQM
BALCONY/TERRACE AREA	72.23 SQFT	6.71 SQM
BUILT UP AREA	2837.79 SQFT	263.64 SQM

# **KEY PLAN**







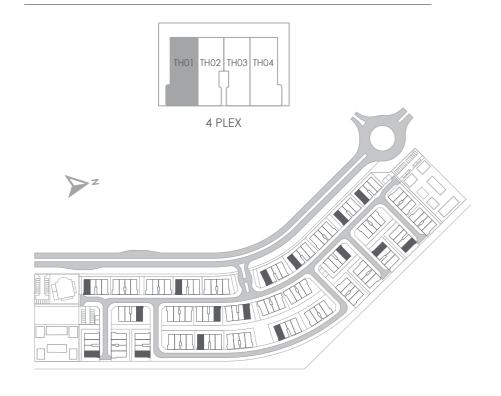
**GROUND FLOOR** 



# OAKLEY 4 BEDROOM

UNIT	TOTAL AREA	
THO1 4BED	AREA (SQFT)	AREA (SQM)
SUITE AREA	2251.92 SQFT	209.21 SQM
GARAGE AREA	366.94 SQFT	34.09 SQM
BALCONY/TERRACE AREA	61.78 SQFT	5.74 SQM
BUILT UP AREA	2680.64 SQFT	249.04 SQM

# **KEY PLAN**







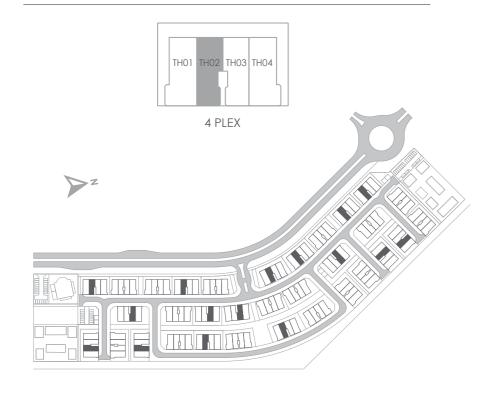
**GROUND FLOOR** 

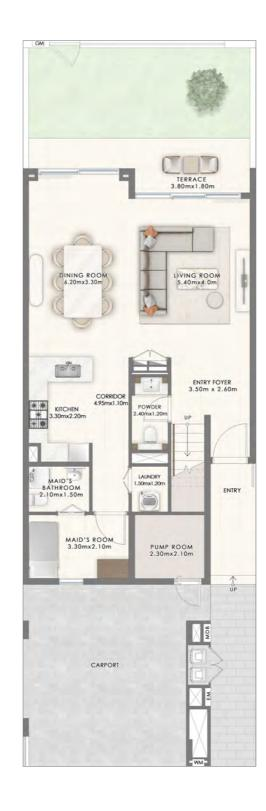


# OAKLEY 3 BEDROOM

UNIT	TOTAL AREA	
TH02 3BED	AREA (SQFT)	AREA (SQM)
SUITE AREA	1980.99 SQFT	184.04 SQM
GARAGE AREA	395.25 SQFT	36.72 SQM
BALCONY/TERRACE AREA	67.81 SQFT	6.30 SQM
BUILT UP AREA	2444.05 SQFT	227.06 SQM

# **KEY PLAN**









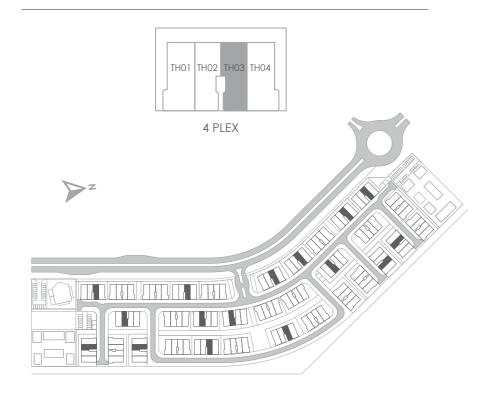
FIRST FLOOR

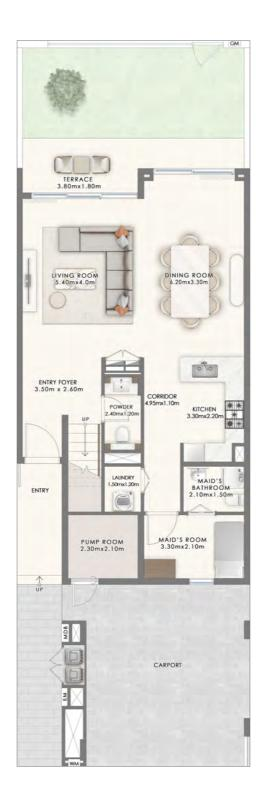


# OAKLEY 3 BEDROOM

UNIT	TOTAL AREA	
TH03 3BED	AREA (SQFT)	AREA (SQM)
SUITE AREA	1980.99 SQFT	184.04 SQM
GARAGE AREA	395.25 SQFT	36.72 SQM
BALCONY/TERRACE AREA	67.81 SQFT	6.30 SQM
BUILT UP AREA	2444.05 SQFT	227.06 SQM

# **KEY PLAN**









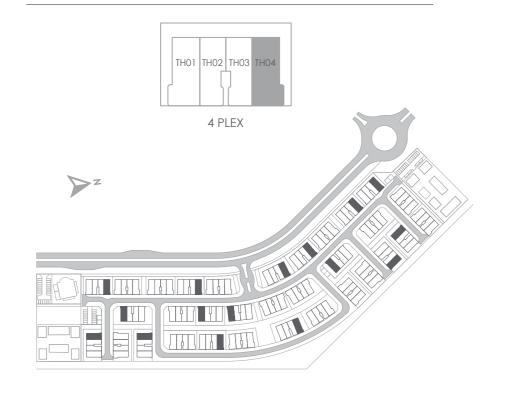
FIRST FLOOR



# OAKLEY 4 BEDROOM

UNIT	TOTAL AREA	
TH04 4BED	AREA (SQFT)	AREA (SQM)
SUITE AREA	2250.95 SQFT	209.12 SQM
GARAGE AREA	366.94 SQFT	34.09 SQM
BALCONY/TERRACE AREA	62.75 SQFT	5.83 SQM
BUILT UP AREA	2680.64 SQFT	249.04 SQM

# **KEY PLAN**







**GROUND FLOOR**