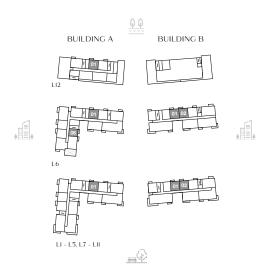
### CITY WALK

CRESTLANE

FLOOR PLANS CRESTLANE 2

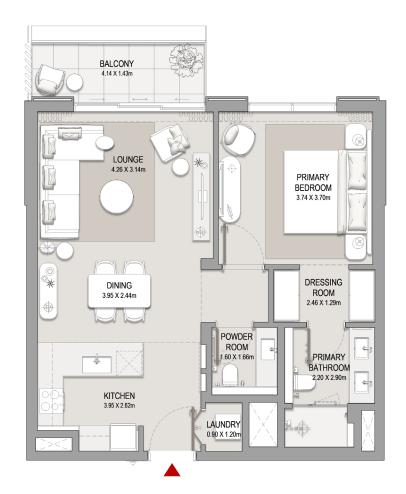


# 1-BEDR-00M APARTMENT



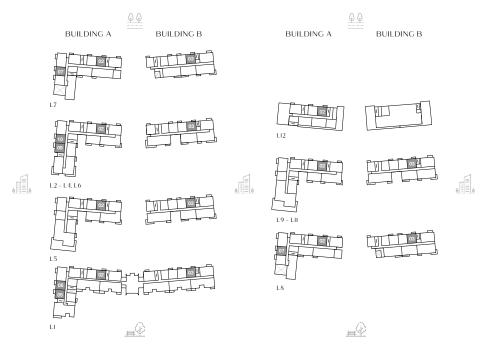


DI III DINIC	LINITALLMED	SUITE	AREA	BALCON	Y AREA	TOTAL	AREA
BUILDING	UNIT NUMBER	SQM	SQFT	SQM	SQFT	SQM	SQFT
	101-201-301-401-801-901- 1001-1101	68.33	735.50	6.60	71.04	74.93	806.54
A	501-601-701	68.33	735.50	6.45	69.43	74.78	804.93
	606	68.35	735.71	6.51	70.07	74.86	805.79
	1201	68.32	735.39	6.71	72.23	75.03	807.62
	101-201-301-401-501-701- 801-901-1001-1101	68.34	735.61	6.61	71.15	74.95	806.76
	102-202-302-402-502	68.34	735.61	6.64	71.47	74.98	807.08
В	602-802-902-1002-1102	68.34	735.61	6.49	69.86	74.83	805.46
	601	68.34	735.61	6.46	69.53	74.80	805.14
	702	68.34	735.61	6.53	70.29	74.87	805.89





### CITY WALK

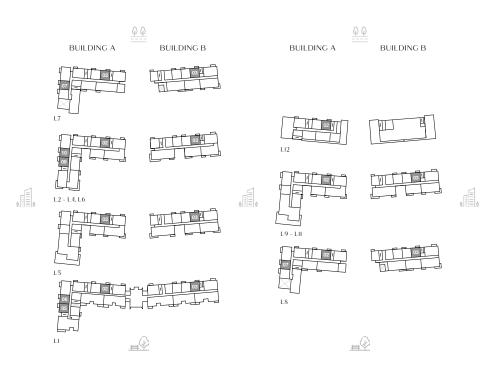




DIIII DING	LINIT NUMBER	SUITE	AREA	BALCON	NY AREA	TOTAL	AREA
BUILDING	UNIT NUMBER	SQM	SQFT	SQM	SQFT	SQM	SQFT
	102-202-302-402-802-902- 1002-1102	68.35	735.71	6.46	69.53	74.81	805.25
	502-602-702	68.35	735.71	6.61	71.15	74.96	806.86
	106-210-310-410-610-707- 807	68.34	735.61	6.49	69.86	74.83	805.46
A	309-409	68.15	733.56	6.50	69.97	74.65	803.53
	105	68.17	733.78	6.50	69.97	74.67	803.74
	209	68.16	733.67	6.50	69.97	74.66	803.63
	609	67.96	731.52	6.49	69.86	74.45	801.37
	1202	68.36	735.82	6.57	70.72	74.93	806.54





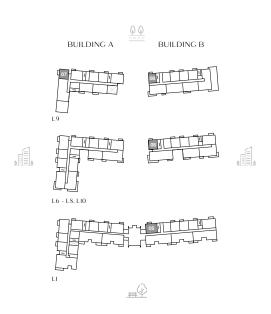






DUIL DING	DUILDING LINE NUMBER	SUITE	SUITE AREA		BALCONY AREA		AREA
BUILDING	UNIT NUMBER	SQM	SQFT	SQM	SQFT	SQM	SQFT
В	103-203-303-403-503-703-803- 903-1003-1103	68.34	735.61	6.46	69.53	74.80	805.14
	603	68.34	735.61	6.61	71.15	74.95	806.76





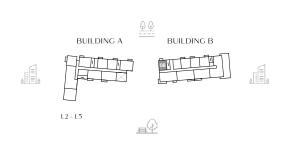


BUILDING U	LINIT NILIMBED	SUITE	SUITE AREA		BALCONY AREA		AREA
BUILDING	UNIT NUMBER	SQM	SQFT	SQM	SQFT	SQM	SQFT
А	907 (Mirrored Variation)	68.26	734.74	6.48	69.75	74.74	804.49
	105	68.35	735.71	4.90	52.74	73.25	788.46
В	608-708-808	68.38	736.04	4.81	51.77	73.19	787.81
	908-1008	68.39	736.14	4.81	51.77	73.20	787.92





CRESTIANE





DUIL DING LINIT NUMBER	SUITE AREA		BALCONY AREA		TOTAL AREA		
BUILDING	LDING UNIT NUMBER	SQM	SQFT	SQM	SQFT	SQM	SQFT
	208	68.40	736.25	4.87	52.42	73.27	788.67
В	308-408-508	68.40	736.25	4.91	52.85	73.31	789.10







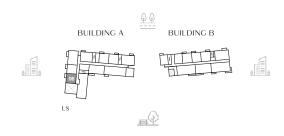






DUILDING LINIT NUMBER	SUITE AREA		BALCONY AREA		TOTAL AREA		
BUILDING	UNIT NUMBER	SQM	SQFT	SQM	SQFT	SQM	SQFT
А	104	67.32	724.63	6.34	68.24	73.66	792.87





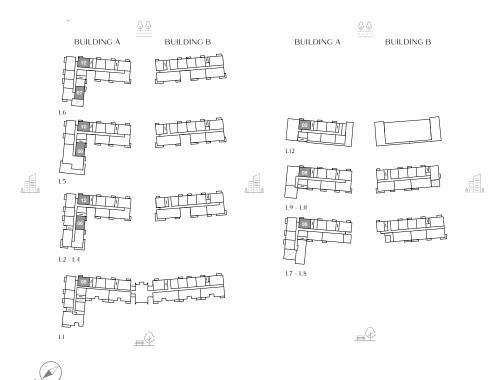




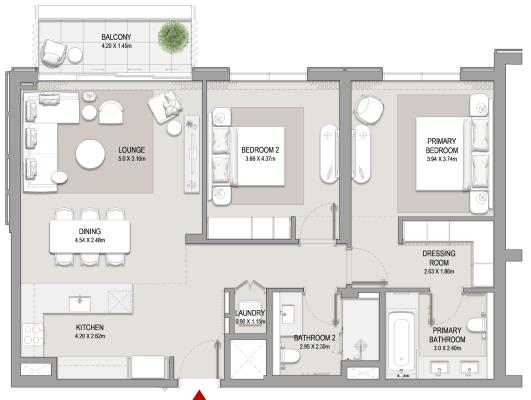
DUIL DING LINET NUMBER	SUITE AREA		BALCONY AREA		TOTAL AREA		
BUILDING	UNIT NUMBER	SQM	SQFT	SQM	SQFT	SQM	SQFT
А	806	69.63	749.49	6.32	68.03	75.95	817.52



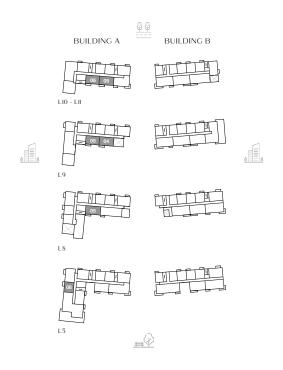
# 2 - B E D R O O M APARTMENT



DUIL DINIC	LIANT AND ADED	SUITE	AREA	BALCON	NY AREA	TOTAL	AREA
BUILDING	UNIT NUMBER	SQM	SQFT	SQM	SQFT	SQM	SQFT
	108-212	108.85	1171.65	6.70	72.12	115.55	1243.77
	206	103.85	1117.83	6.60	71.04	110.45	1188.87
	306-406	103.76	1116.86	6.60	71.04	110.36	1187.91
	312-809-1108	108.84	1171.54	6.70	72.12	115.54	1243.66
	412	108.84	1171.54	6.70	72.12	115.54	1243.66
	506	103.78	1117.08	6.60	71.04	110.38	1188.12
А	510-612	108.85	1171.65	6.59	70.93	115.44	1242.59
	607	103.48	1113.85	6.57	70.72	110.05	1184.57
	709	108.84	1171.54	6.55	70.50	115.39	1242.05
	908	109.04	1173.70	6.70	72.12	115.74	1245.81
	1008	103.79	1117.19	6.74	72.55	110.53	1189.74
	1205	109.02	1173.48	6.70	72.12	115.72	1245.60





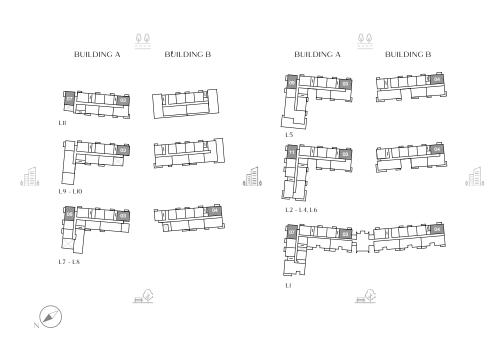




DI III DINIC	G UNIT NUMBER	SUITE AREA		BALCONY AREA		TOTAL AREA	
BUILDING	UNII NUMBER	SQM	SQFT	SQM	SQFT	SQM	SQFT
	508	103.39	1112.88	6.59	70.93	109.98	1183.81
	805-905	103.84	1117.72	6.68	71.90	110.52	1189.63
	904	103.66	1115.79	6.56	70.61	110.22	1186.40
A	1005	103.44	1113.42	6.56	70.61	110.00	1184.03
	1006	103.84	1117.72	6.58	70.83	110.42	1188.55
	1105	103.45	1113.53	6.56	70.61	10.01	1184.14
	1106	103.84	1117.72	6.54	70.40	110.38	1188.12





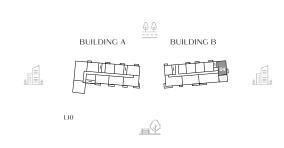


DIIII DINIG	LINITALIMEE	SUITE AREA		BALCONY AREA		TOTAL AREA	
BUILDING	UNIT NUMBER	SQM	SQFT	SQM	SQFT	SQM	SQFT
	103-203-303-403-803-903- 1003-1103	103.59	1115.03	6.34	68.24	109.93	1183.28
A	107-211-503-603-611-703-708- 808	103.59	1115.03	6.48	69.75	110.07	1184.78
	311-411-509	103.58	1114.93	6.48	69.75	110.06	1184.68
	1107	103.60	1115.14	6.49	69.86	110.09	1185.00
·	104	103.64	1115.57	6.48	69.75	110.12	1185.32
В	204-304-404-504-604-704- 804	103.63	1115.46	6.48	69.75	11.011	1185.21





RESTIANE







DIN DING LINE NUMBER	SUITE AREA		BALCONY AREA		TOTAL AREA		
BUILDING	UNIT NUMBER	SQM	SQFT	SQM	SQFT	SQM	SQFT
В	1004	112.02	1205.77	6.58	70.83	118.60	1276.60



CRESTLANE

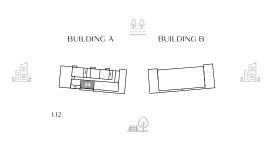


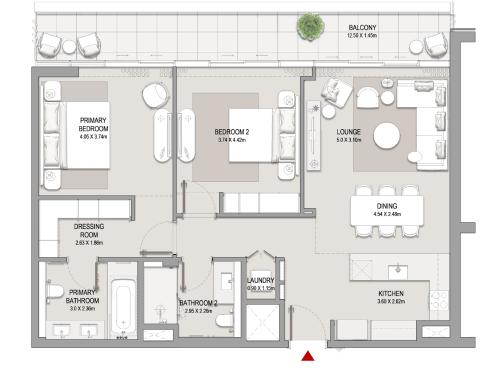




DI III DINIG	BUILDING LINE NUMBER	SUITE AREA		BALCONY AREA		TOTAL AREA	
BUILDING	UNIT NUMBER	SQM	SQFT	SQM	SQFT	SQM	SQFT
А	608	117.52	1264.97	7.99	86.00	125.51	1350.98



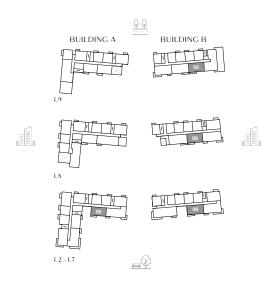






	LINIT NUMBER	SUITE AREA		BALCONY AREA		TOTAL AREA	
BUILDING	UILDING UNIT NUMBER	SQM	SQFT	SQM	SQFT	SQM	SQFT
А	1204	104.74	1127.41	18.54	199.56	123.28	1326.97





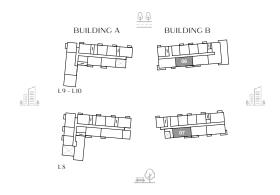




BUILDING	LINUTALLIMADED	SUITE AREA		BALCONY AREA		TOTAL AREA	
BUILDING	UNIT NUMBER	SQM	SQFT	SQM	SQFT	SQM	SQFT
	205-305-405	120.48	1296.84	9.97	107.32	130.45	1404.15
A	505-605-705	120.48	1296.84	9.86	106.13	130.34	1402.97
	206-306-406-506-606	120.67	1298.88	9.97	107.32	130.64	1406.20
В	706-905	120.49	1296.94	9.97	107.32	130.46	1404.26
	806	120.31	1295.01	9.97	107.32	130.28	1402.32





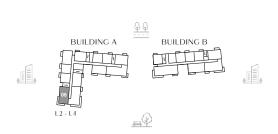






DUIL DINIC LINIT N	LINIT NUMBER	SUITE	SUITE AREA		BALCONY AREA		. AREA
BUILDING	UNIT NUMBER	SQM	SQFT	SQM	SQFT	SQM	SQFT
В	807-906-1006	120.76	1299.85	9.54	102.69	130.30	1402.54





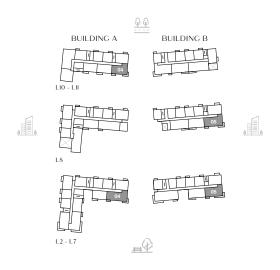




DI III DINIG	UILDING UNIT NUMBER	SUITE AREA		BALCONY AREA		TOTAL AREA	
BUILDING		SQM	SQFT	SQM	SQFT	SQM	SQFT
	208	124.44	1339.46	14.35	154.46	138.79	1493.92
A	308-408	124.43	1339.35	14.35	154.46	138.78	1493.82



# 3-BEDROOM APARTMENT

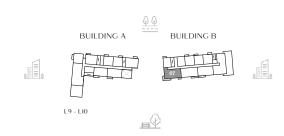






DI III DINIG	UNIT NUMBER	SUITE	AREA	BALCONY AREA		TOTAL AREA	
BUILDING		SQM	SQFT	SQM	SQFT	SQM	SQFT
	204-1004	148.11	1594.24	18.56	199.78	166.67	1794.02
	304-404	148.11	1594.24	18.19	195.80	166.30	1790.04
A	504	148.11	1594.24	18.67	200.96	166.78	1795.20
	604-704	148.11	1594.24	18.66	200.85	166.77	1795.10
	1104	148.11	1594.24	18.52	199.35	166.63	1793.59
В	205-305-405-505-705-805	148.10	1594.14	18.56	199.78	166.66	1793.91
В	605	148.31	1596.40	18.45	198.59	166.76	1794.99



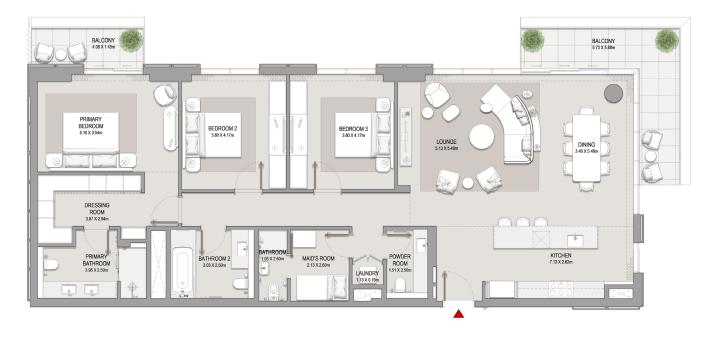


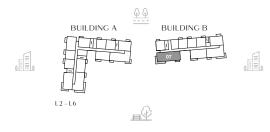




DUII DINIC	LINIT NUMBER	SUITE	SUITE AREA		BALCONY AREA		AREA
BUILDING	JILDING UNIT NUMBER	SQM	SQFT	SQM	SQFT	SQM	SQFT
	907	147.94	1592.41	18.45	198.59	166.39	1791.01
В	1007	147.95	1592.52	18.45	198.59	166.40	1791.11



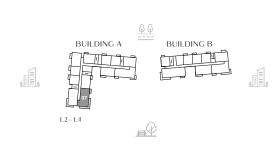






DUIL DINIC	DING UNIT NUMBER	SUITE	SUITE AREA		BALCONY AREA		AREA
BUILDING		SQM	SQFT	SQM	SQFT	SQM	SQFT
В	207-307-407-507-607	180.34	1941.16	21.34	229.70	201.68	2170.87



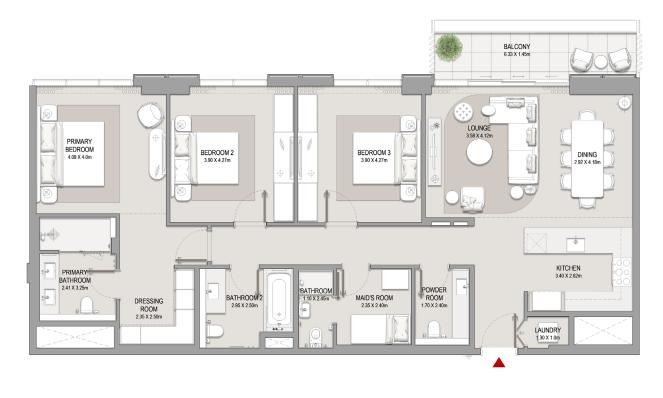






DUIL DING	JILDING UNIT NUMBER -	SUITE	SUITE AREA		BALCONY AREA		AREA
BUILDING		SQM	SQFT	SQM	SQFT	SQM	SQFT
	207	147.33	1585.85	34.08	366.83	181.41	1952.68
A	307-407	147.44	1587.03	33.94	365.33	181.38	1952.36



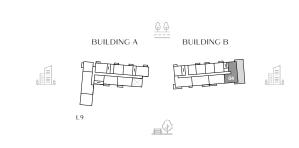






DUIL DINIC	LDING UNIT NUMBER	SUITE	SUITE AREA		BALCONY AREA		AREA
BUILDING		SQM	SQFT	SQM	SQFT	SQM	SQFT
В	1005	154.07	1658.40	9.97	107.32	164.04	1765.71

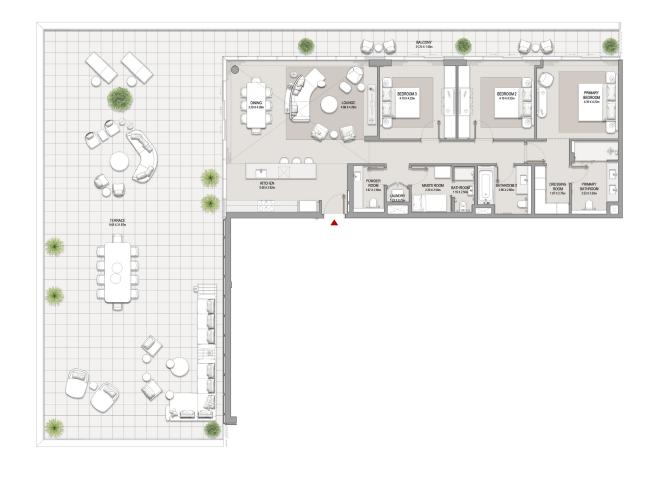




BUILDING	UNIT NUMBER -	SUITE AREA		BALCONY AREA		TOTAL AREA	
		SQM	SQFT	SQM	SQFT	SQM	SQFT
B (With Double-Height Void)	904 (Lower Level)	190.13	2046.54	127.79	1375.52	317.92	3422.06
	904 (Upper Level)	4.12	44.35	0.00	0.00	4.12	44.35
	904 (Total)	194.25	2090.89	127.79	1375.52	322.04	3466.41





















LI2



BUILDING	UNIT NUMBER	SUITE AREA		BALCONY AREA		TOTAL AREA	
		SQM	SQFT	SQM	SQFT	SQM	SQFT
A (With Double-Height	1203 (Lower Level)	178.17	1917.81	244.12	2627.69	422.29	4545.49
	1203 (Upper Level)	3.35	36.06	0.00	0.00	3.35	36.06
Void)	1203 (Total)	181.52	1953.87	244.12	2627.69	425.64	4581.55













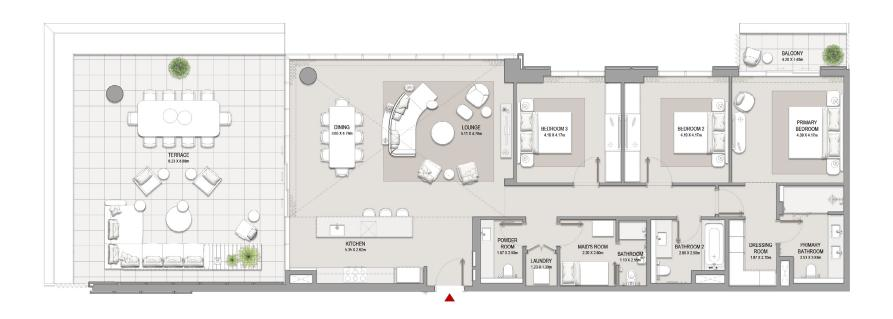


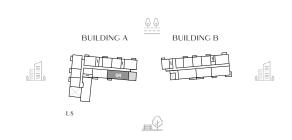




BUILDING	UNIT NUMBER	SUITE AREA		BALCONY AREA		TOTAL AREA	
		SQM	SQFT	SQM	SQFT	SQM	SQFT
B (With Double-Height	II05 (Lower Level)	178.17	1917.81	244.37	2630.38	422.54	4548.18
	II05 (Upper Level)	4.30	46.28	0.00	0.00	4.30	46.28
Void)	IIO5 (Total)	182.47	1964.09	244.37	2630.38	426.84	4594.47



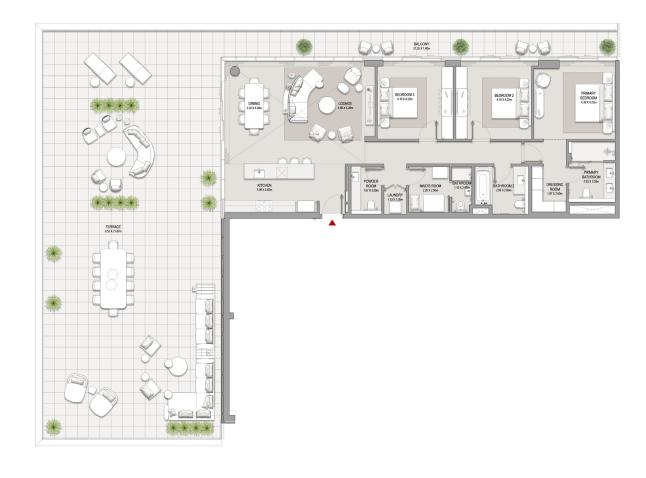






BUILDING	UNIT NUMBER	SUITE AREA		BALCONY AREA		TOTAL AREA	
		SQM	SQFT	SQM	SQFT	SQM	SQFT
A (With Double-Height Void)	804 (Lower Level)	188.46	2028.57	82.07	883.39	270.53	2911.96
	804 (Upper Level)	3.26	35.09	0.00	0.00	3.26	35.09
	804 (Total)	191.72	2063.66	82.07	883.39	273.79	2947.05















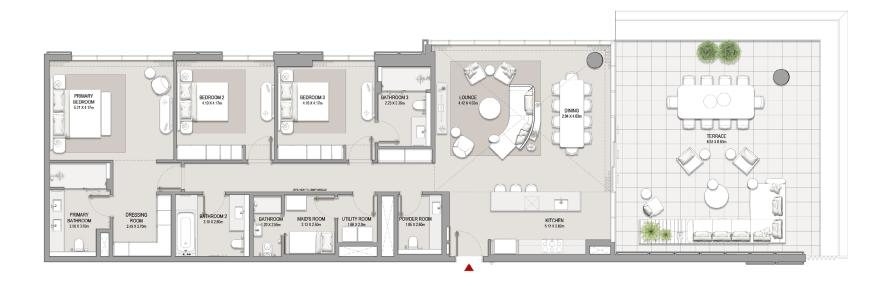


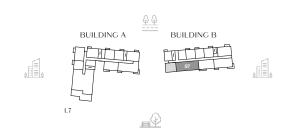




BUILDING	LINET ALLA (DED	SUITE AREA		BALCONY AREA		TOTAL AREA	
	UNIT NUMBER	SQM	SQFT	SQM	SQFT	SQM	SQFT
В	II04 (Lower Level)	177.83	1914.15	244.39	2630.59	422.22	4544.74
(With Double-Height	II04 (Upper Level)	3.76	40.47	0.00	0.00	3.76	40.47
Void)	IIO4 (Total)	181.59	1954.62	244.39	2630.59	425.98	4585.21









BUILDING	UNIT NUMBER	SUITE AREA		BALCONY AREA		TOTAL AREA	
		SQM	SQFT	SQM	SQFT	SQM	SQFT
В	707 (Lower Level)	200.53	2158.49	78.26	842.38	278.79	3000.87
(With Double-Height	707 (Upper Level)	3.12	33.58	0.00	0.00	3.12	33.58
Void)	707 (Total)	203.65	2192.07	78.26	842.38	281.91	3034.45











LIO





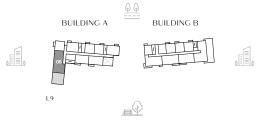




BUILDING	LINET NEW ARER	SUITE AREA		BALCONY AREA		TOTAL AREA	
	UNIT NUMBER	SQM	SQFT	SQM	SQFT	SQM	SQFT
A	1007 (Lower Level)	177.93	1915.22	91.71	987.16	269.64	2902.38
(With Double-Height	1007 (Upper Level)	3.38	36.38	0.00	0.00	3.38	36.38
Void)	1007 (Total)	181.31	1951.60	91.71	987.16	273.02	2938.76





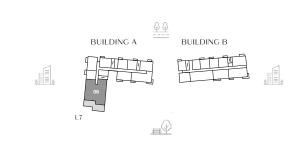




BUILDING	UNIT NUMBER	SUITE AREA		BALCONY AREA		TOTAL AREA	
		SQM	SQFT	SQM	SQFT	SQM	SQFT
A	906	176.57	1900.58	74.10	797.61	250.67	2698.19



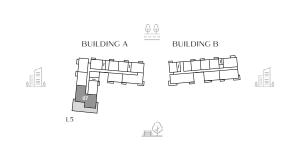




BUILDING	LINET NEW ARER	SUITE	AREA	BALCONY AREA		TOTAL AREA	
	UNIT NUMBER	SQM	SQFT	SQM	SQFT	SQM	SQFT
A	706 (Lower Level)	277.41	2986.02	165.59	1782.40	443.00	4768.41
(With Double-Height	706 (Upper Level)	4.71	50.70	0.00	0.00	4.71	50.70
Void)	706 (Total)	282.12	3036.71	165.59	1782.40	447.71	4819.11





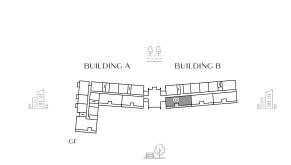


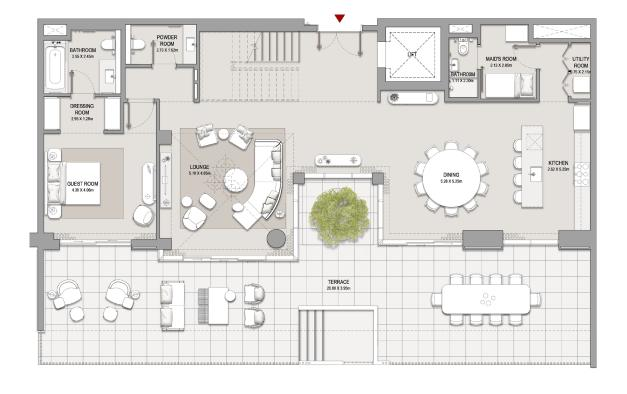
BUILDING	UNIT NUMBER	SUITE AREA		BALCONY AREA		TOTAL AREA	
		SQM	SQFT	SQM	SQFT	SQM	SQFT
A	507 (Lower Level)	275.12	2961.37	151.30	1628.58	426.42	4589.95
(With Double-Height	507 (Upper Level)	5.30	57.05	0.00	0.00	5.30	57.05
Void)	507 (Total)	280.42	3018.42	151.30	1628.58	431.72	4647.00







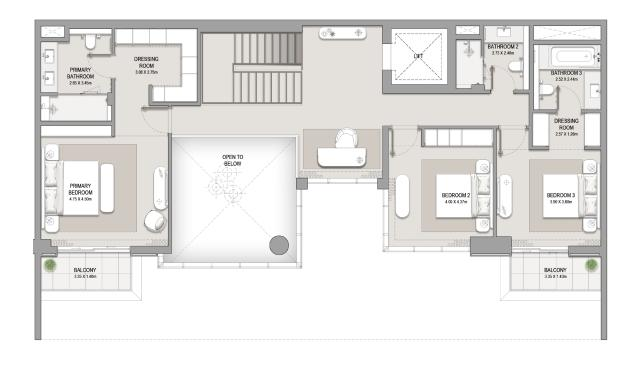


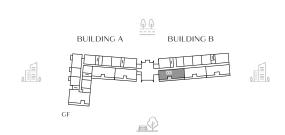


BUILDING	UNIT NUMBER	SUITE	SUITE AREA		BALCONY AREA		TOTAL AREA	
		SQM	SQFT	SQM	SQFT	SQM	SQFT	
В	G03 (Lower Level)	168.39	1812.53	100.22	1078.76	268.61	2891.29	
(With Double-Height	G03 (Upper Level)	147.50	1587.68	10.34	III.30	157.84	1698.98	
Void)	G03 (Total)	315.89	3400.21	110.56	1190.06	426.45	4590.27	







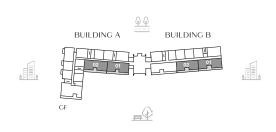


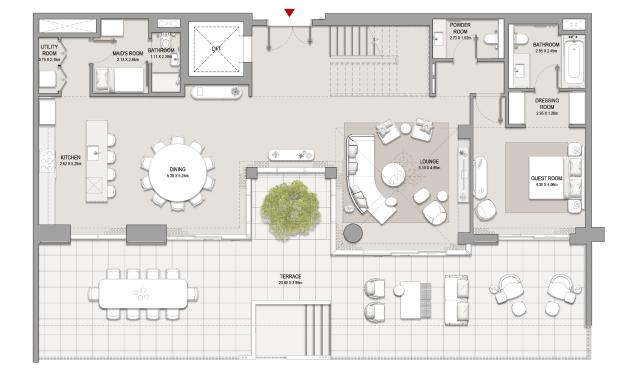
N	)

	BUILDING	UNIT NUMBER	SUITE	SUITE AREA		BALCONY AREA		_ AREA
			SQM	SQFT	SQM	SQFT	SQM	SQFT
	B (With Double-Height Void)	G03 (Lower Level)	168.39	1812.53	100.22	1078.76	268.61	2891.29
		G03 (Upper Level)	147.50	1587.68	10.34	III.30	157.84	1698.98
		G03 (Total)	315.89	3400.21	110.56	1190.06	426.45	4590.27







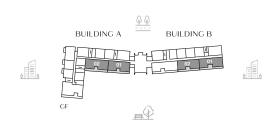


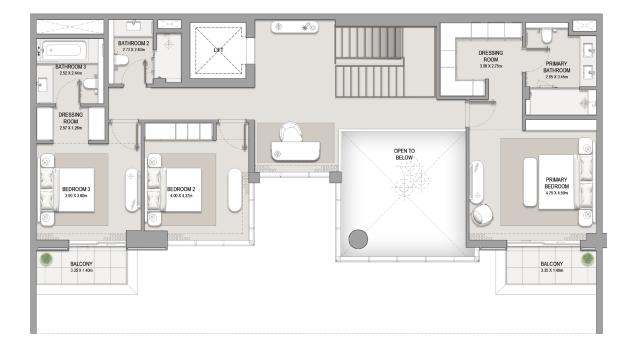
BUILDING	UNIT NUMBER	SUITE	AREA	BALCON	NY AREA	TOTAL AREA	
		SQM	SQFT	SQM	SQFT	SQM	SQFT
A	G0I (Lower Level)	168.39	1812.53	100.22	1078.76	268.61	2891.29
(With Double-Height	G0I (Upper Level)	147.32	1585.74	10.34	III.30	157.66	1697.04
Void)	GOI (Total)	315.71	3398.27	110.56	1190.06	426.27	4588.33
A	G02 (Lower Level)	168.76	1816.52	100.36	1080.27	269.12	2896.78
(With Double-Height	G02 (Upper Level)	147.69	1589.72	10.41	112.05	158.10	1701.77
Void)	G02 (Total)	316.45	3406.24	110.77	1192.32	427.22	4598.56

DUII DING	UNIT NUMBER	SUITE	AREA	BALCON	NY AREA	TOTAL	. AREA
BUILDING		SQM	SQFT	SQM	SQFT	SQM	SQFT
В	G0I (Lower Level)	168.38	1812.43	100.22	1078.76	268.60	2891.19
(With Double-Height	G0I (Upper Level)	147.28	1585.31	10.35	111.41	157.63	1696.72
Void)	G0I (Total)	315.66	3397.74	110.57	1190.17	426.23	4587.90
В	G02 (Lower Level)	168.45	1813.18	100.15	1078.01	268.60	2891.19
(With Double-Height	G02 (Upper Level)	147.35	1586.06	10.35	111.41	157.70	1697.47
Void)	G02 (Total)	315.80	3399.24	110.50	1189.41	426.30	4588.66







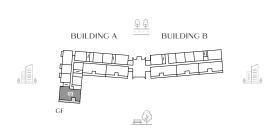


BUILDING	UNIT NUMBER	SUITE AREA		BALCONY AREA		TOTAL AREA	
		SQM	SQFT	SQM	SQFT	SQM	SQFT
A (With Double-Height Void)	G0I (Lower Level)	168.39	1812.53	100.22	1078.76	268.61	2891.29
	G0I (Upper Level)	147.32	1585.74	10.34	III.30	157.66	1697.04
	G0I (Total)	315.71	3398.27	110.56	1190.06	426.27	4588.33
A (With Double-Height Void)	G02 (Lower Level)	168.76	1816.52	100.36	1080.27	269.12	2896.78
	G02 (Upper Level)	147.69	1589.72	10.41	112.05	158.10	1701.77
	G02 (Total)	316.45	3406.24	110.77	1192.32	427.22	4598.56

BUILDING	UNIT NUMBER	SUITE AREA		BALCONY AREA		TOTAL AREA	
		SQM	SQFT	SQM	SQFT	SQM	SQFT
B (With Double-Height Void)	G0I (Lower Level)	168.38	1812.43	100.22	1078.76	268.60	2891.19
	G0I (Upper Level)	147.28	1585.31	10.35	111.41	157.63	1696.72
	G0I (Total)	315.66	3397.74	110.57	1190.17	426.23	4587.90
B (With Double-Height Void)	G02 (Lower Level)	168.45	1813.18	100.15	1078.01	268.60	2891.19
	G02 (Upper Level)	147.35	1586.06	10.35	111.41	157.70	1697.47
	G02 (Total)	315.80	3399.24	110.50	1189.41	426.30	4588.66





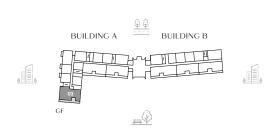


BUILDING	UNIT NUMBER	SUITE AREA		BALCONY AREA		TOTAL AREA	
		SQM	SQFT	SQM	SQFT	SQM	SQFT
A (With Double-Height Void)	G03 (Lower Level)	177.63	1911.99	92.42	994.80	270.05	2906.79
	G03 (Upper Level)	187.13	2014.25	6.06	65.23	193.19	2079.48
	G03 (Total)	364.76	3926.24	98.48	1060.03	463.24	4986.27









BUILDING	UNIT NUMBER	SUITE AREA		BALCONY AREA		TOTAL AREA	
		SQM	SQFT	SQM	SQFT	SQM	SQFT
A (With Double-Height Void)	G03 (Lower Level)	177.63	1911.99	92.42	994.80	270.05	2906.79
	G03 (Upper Level)	187.13	2014.25	6.06	65.23	193.19	2079.48
	G03 (Total)	364.76	3926.24	98.48	1060.03	463.24	4986.27







