



R O V E

Centrally located and stylish, our hotels are the perfect jump-off point to explore the city from.

A joint venture between
Emaar Properties PJSC and
Dubai Holding, Rove Hotels
redefines the art of hospitality
with a fresh, contemporary twist,
featuring tech-savvy rooms and
a range of amenities designed for
ultimate convenience.



R O V E

Our branded residences are for hassle-free living, creating distinct and personalised expressions of what your apartment and its surroundings should look and feel like.

From prime locations, fully-loaded amenities, interiors that uplift and energise, and stylish yet cosy fully-furnished apartments, we decided that this is the kind of place where we'd like to live – so we set out to build exactly that.

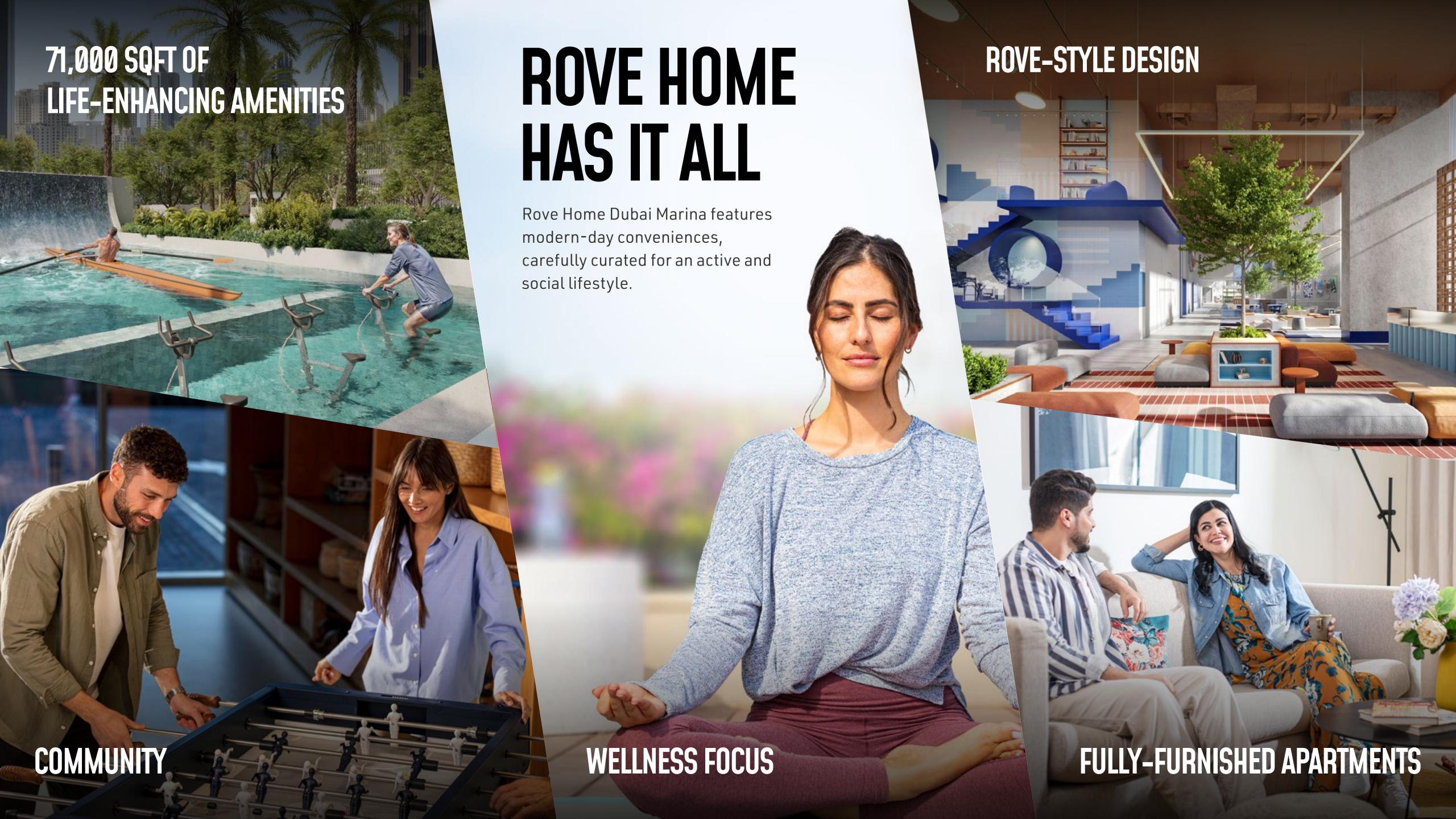














PROJECT DETAILS

PROJECT NAME

Rove Home Dubai Marina

PLOT AREA

59,944 Sqft

BRAND

Rove Hotels

ANTICIPATED HANDOVER DATE

Q4 2027

ESTIMATED SERVICE CHARGES

20 AED Per Sqft

OTHER SERVICES

A la Carte Services Available

ADDITIONAL USABLE AREAS

Ground Floor	13,000
Podium	
Level 5	35,000
Level 6	9,500
Sky44	13,500
Grand Total	71,000

AMENITIES MAKE 20% OF THE PROJECT

DEVELOPER

IRTH Elite Development LLC

TOTAL # OF UNITS

Studio ²	Type A. B. C	434
1 Bedroom ²	Type A, B	217
1 Bedroom Sky Loft	Type A, B, C	20
2 Bedroom Sky Loft		8
Total # of Units		679

FULLY FURNISHED UNITS

5 Years of Supplier Warranty All Units are Fully Furnished and Fully Equipped

TOTAL # OF PARKING


Basement	421	
Podium and Ground Floor	307	
Total # of Units	728	

ALLOTED PARKING

One Parking Per Unit One Additional Parking for Combinable Apartments

ELEVATORS

Residential 6
Service 1
Max. Travel Distance to Lift Lobby 16m
Elevator Speed 5m/s
Waiting Time 37sec



BUILDING OVERVIEW

Discover Whats's Inside Rove Home Dubai Marina



PANORAMIC VIEWS



DUBAI, WITHIN REACH



WELLNESS, WITHIN REACH

UNLOCK YOUR INNER ZEN
IN OUR WELLNESS PLAYGROUND



Vitality Pool



Reflexology Pool



Cold Plunge Pool



Convertible Indoor Infinity Pool



Zen Library Area



Finnish Sauna Pod



Aroma Steam Pod



Salt Steam Pod



Ultra Shield Oxygen Pod



Experience Shower Pods



Hydration Station





FITNESS, WITHIN REACH

Cancel all your memberships. Your new home has it all.



State-of-the-Art Gym



Crank Fitness
Studios Bike & Shape



Counter-current Pool



Rowing Workout



Aqua Cycling



Outdoor Semi-olympic Leisure Pool



Outdoor Gym Park



Pedal-powered Workstations











Your Smart Living Hub



Smart Home Digital Features



24x7 Convenience Store



Organic Smart Gardens



Rentable Guest Rooms



Electric Vehicle Charging Stations



Changing Rooms



TEMPERATURE

24.00 +

Bike/Scooter Rental and Storage



Rentable Storage



Free Wi-fi in Public Spaces



Concierge





GROUND LEVEL

- 1. Residential Entrance
- 2. Multifunctional Feature Staircase
- 3. Lobby Lounge & Concierge
- 4. Outdoor Landscape Seating Area
- 5. Lift Lobby
- 6. Rove Cafe & Energize Bar (Indoor & Outdoor)
- 7. Organic Smart Gardens & Seating
- 8. Co-working Area (Indoor & Outdoor)

Private Meeting Room Silent Meeting Pods

- 9. 24x7 Convenience Store
- 10. WCs
- 11. Visitor Parking
- 12. EV Charging Stations
- 13. Bicycle/Scooter Rental & Storage
- 14. Drop-off Area



DROP-OFF



PODIUM LEVEL LEVEL 5 - OUTDOOR

1. Semi-Olympic (25m) Leisure Pod	emi-Olym	npic (25m	n) Leisure	Pool
-----------------------------------	----------	-----------	------------	------

Cabanas with Daybeds Continuous Sunbeds Shallow Waterbeds

2. Outdoor Cinema & Amphitheatre

Popcorn Station

- Water Feature Wall
- 4. Multipurpose Fitness Pool

Countercurrent Swimming Rowing Workout

Aqua Cycling

- Communal Gardens
- BBQ & Social Zone
- Popsicle Cart
- 8. Gaming Lounge Terrace

Minigolf

Table Tennis

Lounge Seating

- 9. Zen Library
- 10. Co-working Area

Pedal Powered Working Stations

11. Multipurpose Hall with Terrace (Rentable)

Lounge Seating Foosball Table

Swings

12. Marina View Chill Zone

Viewing Deck

Fire Pit Gathering

13. Outdoor Gym





SEMI-OLYMPIC (25M) LEISURE POOL

PODIUM LEVEL LEVEL 5 - INDOOR

1. Multipurpose Hall (Rentable) - Lower Level Rentable Kitchen & Dining Giant Connect-4 Game Wall

2. Gaming Lounge - Lower Level

Karaoke Studio

Pool Table

Table Tennis

Foosball Table

Monkeybars

- State-of-the-art GYM Lower Level
- 4. 7m Climbing Wall
- 5. Changing Rooms & Lockers





PODIUM LEVEL

LEVEL 6

1. Multipurpose Hall (Rentable) - Mezzanine

Indoor Cinema

Suspended Net Lounge

2. Gaming Lounge - Mezzanine

Playstation

Arcade Zone

Dart Corner

Multi-ball Interactive Gaming (50+ Apps)

- 3. State-of-the-art GYM Mezzanine
- 4. Hydration Station
- 5. Boutique Fitness Studio Crank

Ride Studio

Shape Studio

- 6. Changing Rooms & Lockers
- 7. Rentable Guest Rooms (3 nos.)




MULTIPURPOSE HALL



ROOF TOP LEVEL 44

- 1. Sky Viewing Lounges
- 2. Convertible Indoor Infinity Pool (Semi-olympic 25m Lap Pool)
- 3. Marina View Amphitheatre
- 4. Ultra Shield Oxygen Pod
- 5. Aroma Steam Pod
- 6. Reflexology Pool
- 7. Cold Bucket Experience Shower Pod
- 8. Experience Shower Pod
- 9. Cold Plunge Pool
- 10. Salt Steam Pod
- 11. Finnish Sauna Pod
- 12. Water Feature Wall
- 13. Vitality Pool
- 14. Changing Rooms and Lockers







STUDIO²

Designed efficiently, Studio² apartments are your perfect place to relax and recharge. Featuring Flexibed that seamlessly converts your space, enjoy ultimate comfort and convenience.

1 BEDROOM²

Double up your space with next generation features that enhance smart living. With a disappearing pocket wall and Flexibed, you can transform your living room into an extra bedroom, anytime you want!

SKY LOFTS

Introducing the Sky Lofts, stylishly created with double-height ceilings. Enjoy stunning views of the water and Dubai's skyline, innovative design elements, and an unparalleled living experience, set above the city.

COMBINABLE APARTMENTS

Introducing combinable apartments on-demand. For the first time ever, enjoy the comfort of combining two units into one cohesive space with flexible options.

Featuring Flexibeds to convert your living room into a bedroom.

FIRST-EVER COMBINABLE APARTMENTS, ON-DEMAND

Enjoy the option to combine 2 apartments and create a larger space and configuration.

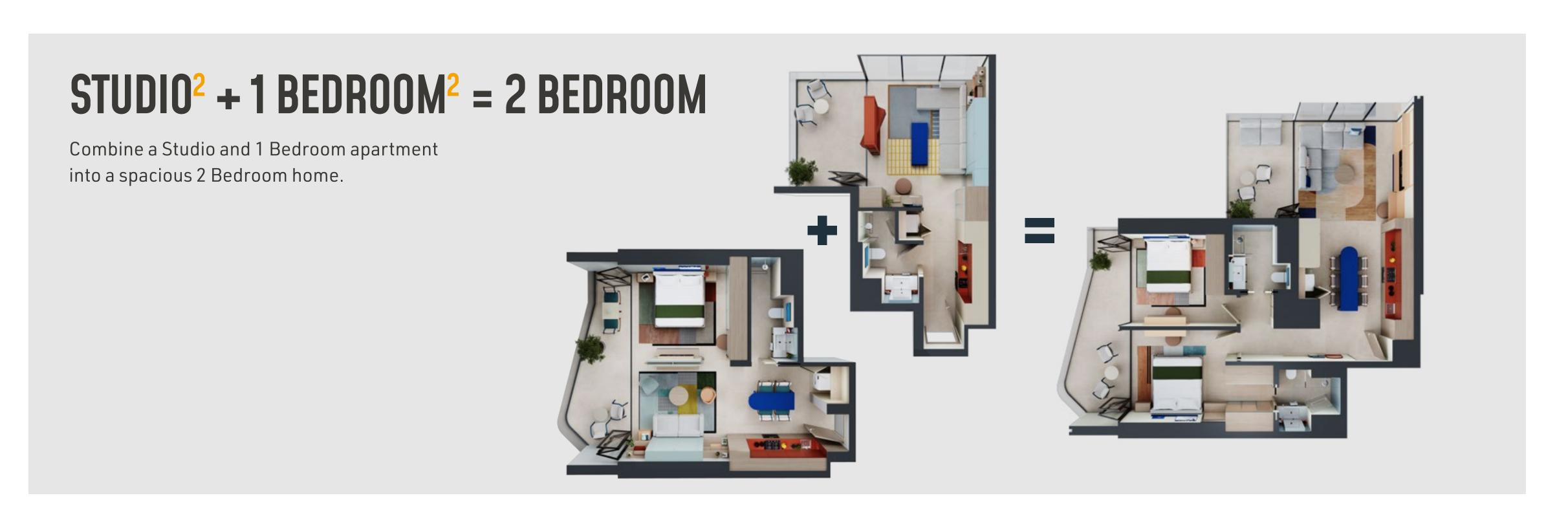
STUDIO² + STUDIO² = 1 BEDROOM²

Enjoy the flexibility to combine 2 Studio apartments into a 1 Bedroom space.



FIRST-EVER COMBINABLE APARTMENTS, ON-DEMAND

Enjoy the option to combine 2 apartments and create a larger space and configuration.

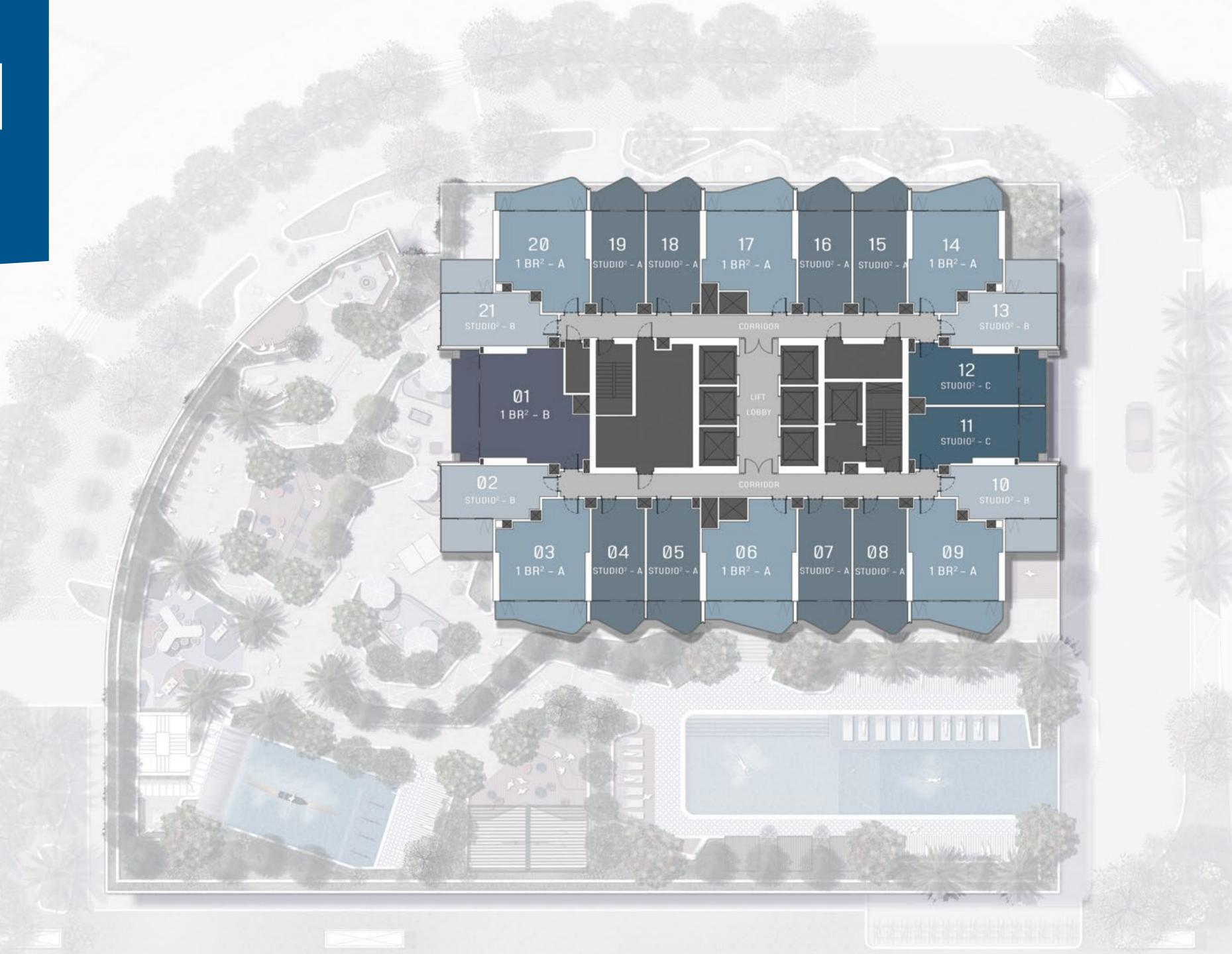


TYPICAL PLAN

7TH - 20TH FLOORS 22ND - 38TH FLOORS

UNITS PER FLOOR

Studio² 1 Bedroom² 14 Units7 Units



TYPICAL PLAN ON DEMAND 20/21 18/19 15/16 13/14 17 2 BR [1 BR + S] 2 BR (1 BR + S) 1 BR² - A 11/12 1 BR - D [S+S] 06 02/03 04/05 07/08 09/10 2 BR (1 BR + S) 2 BR [1BR+S]

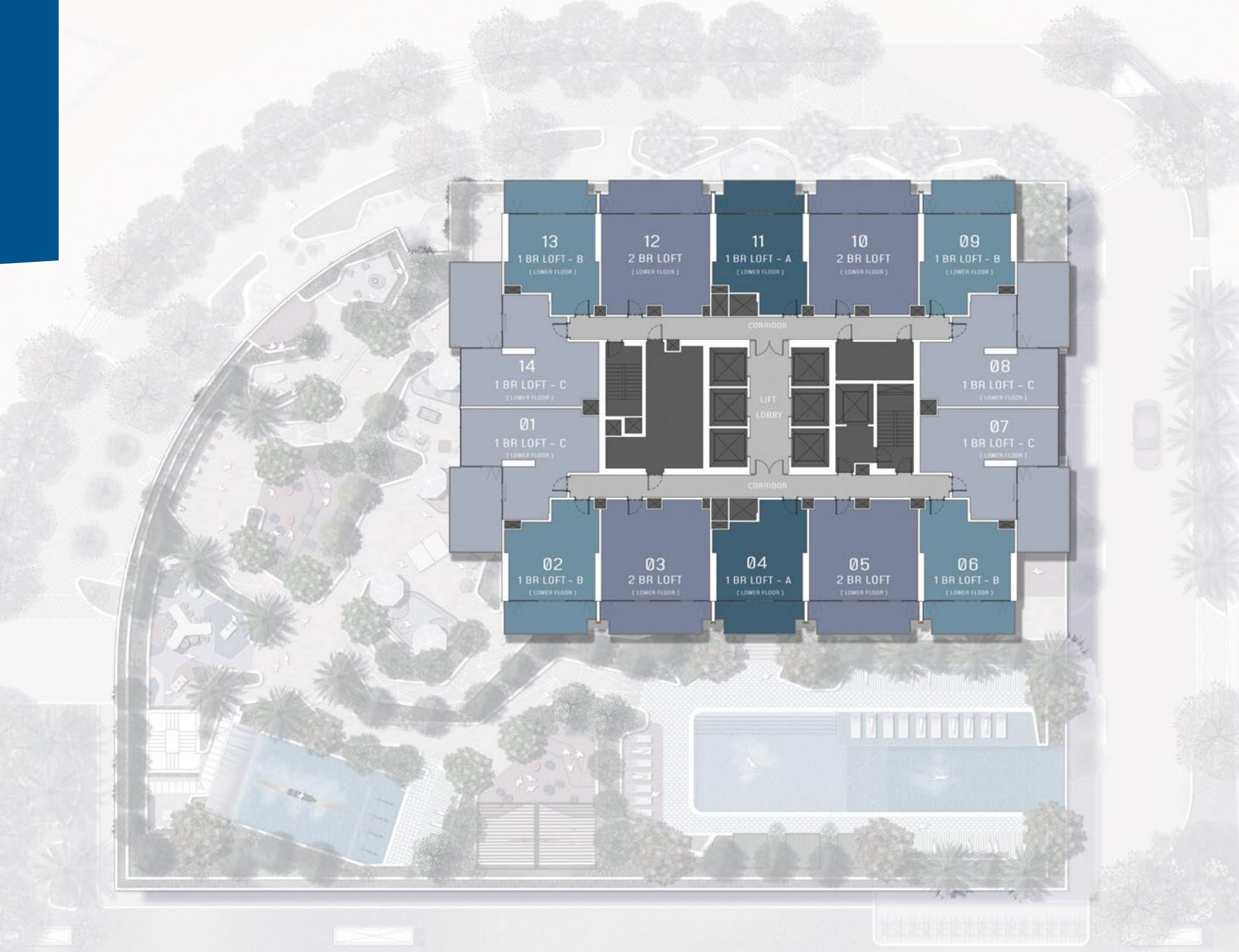
LOFT LOWER FLOOR

39TH & 41ST

UNITS PER FLOOR

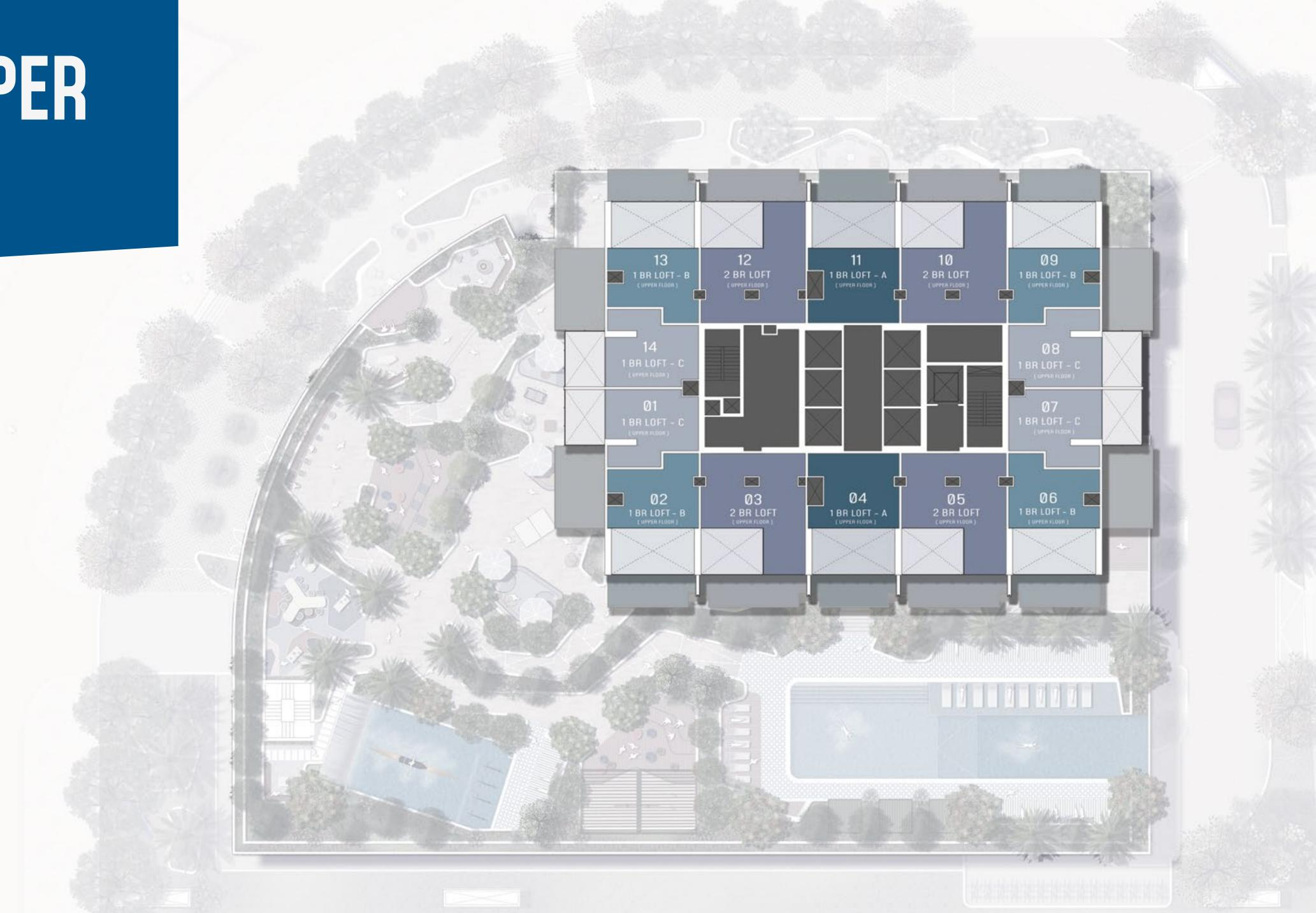
1 Bedroom Loft2 Bedroom Loft

10 Units 4 Units




LOFT UPPER FLOOR

40TH & 42ND



STUDIO² TYPE A

- 1. Entrance
- 2. Kitchen (1.85m x 2.7m)
- 3. Bathroom (1.95m x 2.7m)
- 4. Laundry & Storage
- 5. Living & Bedroom (3.8m x 4.6m)
- 6. Flexibed
- 7. Study/Vanity Corner
- 8. Wardrobe
- 9. Bifold Glass Doors
- 10. Balcony (3.9m x 1.35m ~ 2.4m)

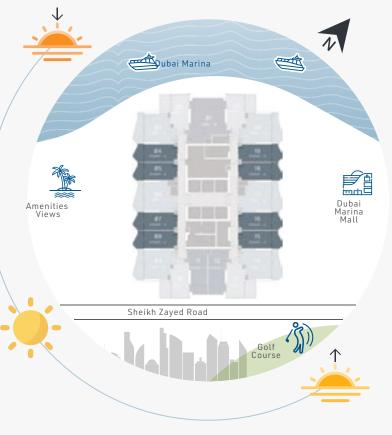




Opened Flexibed

STUDIO² - TYPE A

INTERNALAREA	29.73 m^2	(320 ft^2)
BALCONY AREA	7.61 m^2	(82 ft^2)
TOTALAREA	37.34 m^2	(402 ft ²)



Level 7-20 & Level 22-38





STUDIO² TYPE B

- 1. Entrance
- 2. Kitchen (3.7m x 1.95m)
- 3. Bathroom (2.75m x 1.85m)
- 4. Laundry & Storage
- 5. Living & Bedroom(4.8m x 3.8m)
- 6. Flexibed
- 7. Study/Vanity Corner
- 8. Wardrobe
- 9. Rotatable TV
- 10. Bifold Glass Doors
- 11. Balcony (3.9m x 2.4m)

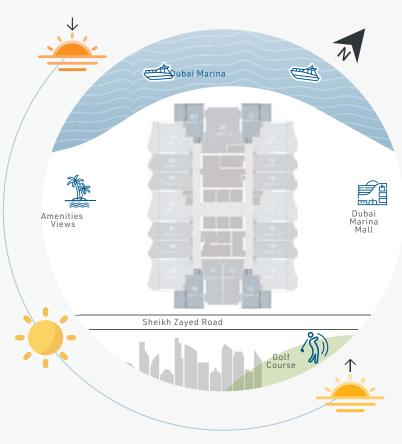
STUDIO² - TYPE B

INTERNALAREA	31.84 m^2	(343 ft^2)
BALCONYAREA	9.42 m ²	(101 ft ²)
TOTALAREA	41.26 m ²	(444 ft ²)





Opened Flexibed



Level 7-20 & Level 22-38





STUDIO² TYPE C

- 1. Entrance
- 2. Hideaway Kitchen (3.4m x 2.85m)
- 3. Bathroom (3.35m x 2.2m)
- 4. Laundry & Storage
- 5. Living & Bedroom (4.6m x 4m)
- 6. Flexibed
- 7. Study/Vanity Corner
- 8. Wardrobe
- 9. Bifold Glass Doors
- 10. Balcony $(2m \times 4m)$

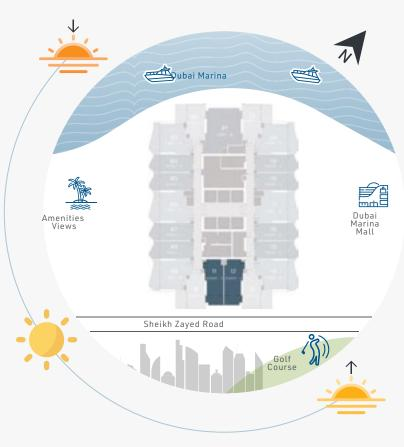
STUDIO² - TYPE C

INTERNALAREA	34.75 m ²	(374 ft ²)
BALCONYAREA	7.96 m ²	(86 ft ²)
TOTALAREA	42.71 m ²	(460 ft ²)






Opened Flexibed



Level 7-20 & Level 22-38







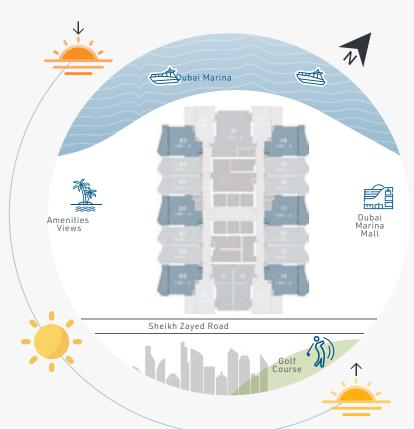


1 BEDROOM² TYPE A

- 1. Entrance
- 2. Kitchen & Dining (3.4m x 3.8m)
- 3. Bathroom (3.4m x 1.55m)
- 4. Laundry & Storage
- 5. Living Room (3.1m x 3.5m)
- 6. Flexibed
- 7. Bedroom (3.1m x 4.15m)
- 8. Wardrobe
- 9. Study/Vanity Corner
- 10. Pocket Wall
- 11. Bifold Glass Doors
- 12. Balcony $(6.4m \times 1.35m \sim 2.4m)$







Level 7-20 & Level 22-38

1 BEDROOM² - TYPE A

INTERNALAREA	44.88m ² & 45.4m ²	(483 ft ² & 489 ft ²)
BALCONY AREA	12.07m ² & 12.2m ²	(130 ft ² & 131 ft ²)
TOTALAREA	56.95m ² & 57.6m ²	(613 ft ² & 620 ft ²)






1BEDROOM² TYPE B

- 1. Entrance
- 2. Kitchen & Dining (4.5m x 3.67m)
- 3. Pantry Storage
- 4. Bathroom (2.55m x 1.63m)
- 5. Laundry/Storage & Hall (2m x 1.1m)
- 6. Living Room (3.5m x 3.1m)
- 7. Flexibed
- 8. Study Nook (2.2m x 1.1m)
- 9. Pocket Wall
- 10. Bedroom (3.55m x 3.2m)
- 11. Walk- in Closet (2.55m x 1.72m)
- 12. Vanity Corner
- 13. Master Bathroom (2.55m x 1.58m)
- 14. Bifold Glass Doors
- 15. Balcony (2m x 8m)

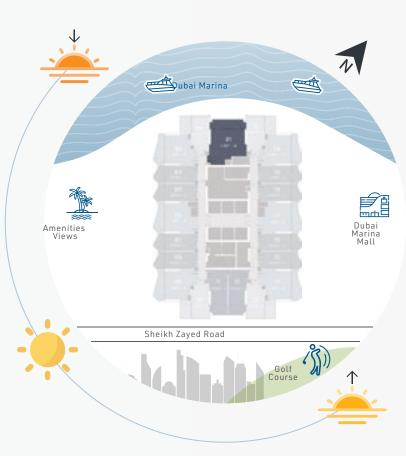
1 BEDROOM² - TYPE B

INTERNALAREA	60.93 m ²	(656 ft ²)
BALCONY AREA	15.92 m ²	(171 ft ²)
TOTALAREA	76.85 m ²	(827 ft ²)






Opened Flexibed



Level 7-20 & Level 22-38



TYPE B

FLEXIBED CLOSED




(STUDIO² + STUDIO²) TYPE C ON - DEMAND

- 1. Entrance
- 2. Kitchen & Dining (3.37m x 3.8m)
- 3. Pantry Storage
- 4. Bathroom (2.22m x 2.45m)
- 5. Laundry & Storage
- 6. Living Room (3.35m x 3.5m)
- 7. Flexibed
- 8. Study Nook (1.17m x 2.04m)
- 9. Pocket Wall
- 10. Bedroom(3.3m x 3.5m)
- 11. Vanity Corner (1.35m x 1.35m)
- 12. Walk-in Closet (2.2m x 1.57m)
- 13. Master Bathroom (2.2m x 2.2m)
- 14. Bifold Glass Doors
- 15. Balcony (8m x 1.35m ~ 2.4m)

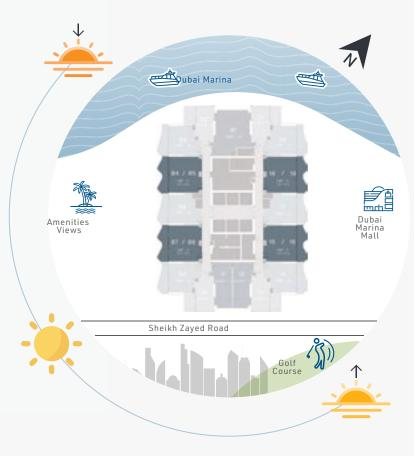
1 BEDROOM² - TYPE C

INTERNALAREA	59.46 m ²	(640 ft ²)
BALCONYAREA	15.22 m ²	(164 ft ²)
TOTALAREA	74.68 m ²	(804 ft ²)






Opened Flexibed



Level 7-20 & Level 22-38



TYPE C ON - DEMAND

FLEXIBED CLOSED



TYPE C ON - DEMAND

FLEXIBED CLOSED

1 BEDROOM


(STUDIO² + STUDIO²) TYPE D ON - DEMAND

- 1. Entrance
- 2. Kitchen & Dining (4.5m x 3.59m)
- 3. Pantry Storage
- 4. Laundry/Storage&Hall (1.75m x 1.24m)
- 5. Bathroom $(3m \times 1.62m)$
- 6. Living Room (3.5m x 4.22m)
- 7. Modular Sofa Bed
- 8. Study Cubicle (1.41m x 2.21m)
- 9. Pocket Wall
- 10. Bedroom (3.5m x 3.18m)
- 11. Vanity Corner (1.5m x 0.65m)
- 12. Walk-in Closet (2.48m x 2.15m)
- 13. Master Bathroom (2.02m x 2.55m)
- 14. Bifold Glass Doors
- 15. Balcony (2m x 8m)

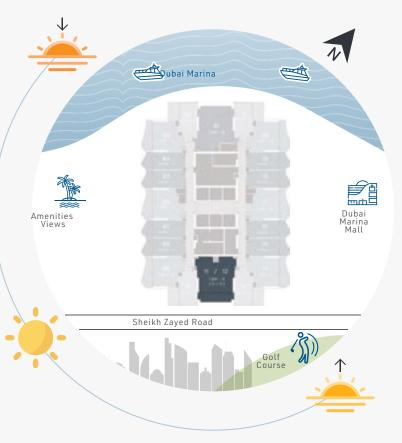
1 BEDROOM - TYPE D

INTERNALAREA	69.5 m ²	(748 ft ²)
BALCONY AREA	15.92 m ²	(171 ft ²)
TOTALAREA	85.42 m ²	(919 ft ²)





Open Modula Sofa



Level 7-20 & Level 22-38



1 BEDROOM

TYPE D ON - DEMAND

MODULAR SOFA - BED CLOSED



2 BEDROOM

(1BEDROOM² + STUDIO²) ON - DEMAND

- 1. Entrance
- 2. Kitchen & Dining (4.7m x 3.85m)
- 3. Laundry & Storage
- 4. Pantry Storage
- 5. Living Room (3.8m x 3.8m)
- 6. Modular Sofa Bed
- 7. Study Corner
- 8. Balcony (3.9m x 2.4m)
- 9. Hall & Storage (2.32m x 2.55m)
- 10. Bathroom (2.32m x 2.3m)
- 11. Bedroom (3.1m x 3.55m)
- 12. Vanity Corner
- 13. Wardrobe
- 14. Master Bedroom (3.1m x 3.5m)
- 15. Walk -in Closet (2.25m x 1.68m)
- 16. Master Bathroom (2.25m x 2.12m)
- 17. Bifold Glass Doors
- 18. Balcony $(6.65 \text{m} \times 1.35 \text{m} \sim 2.4 \text{m})$

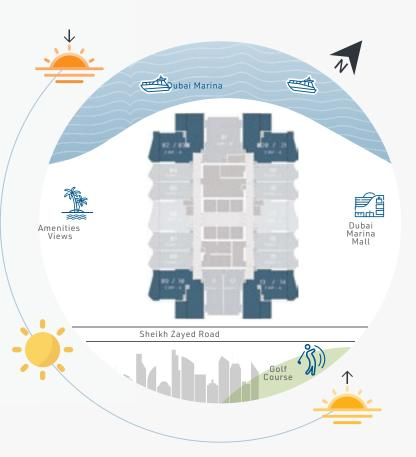
2 BEDROOM

INTERNALAREA	77.24 m²	(831 ft ²)
BALCONYAREA	21.62 m ²	(233 ft ²)
TOTALAREA	98.86 m²	(1064 ft ²)





Opened Modular Sofa



Level 7-20 & Level 22-38





SKY LOFT 1 BEDROOM - TYPE A LOWER

- 1. Entrance
- 2. Kitchen & Dining (3.38m x 3.15m)
- 3. Bathroom (3.42m x 1.55m)
- 4. Laundry & Storage
- 5. 6.8m Double Height Living Room (6.2m x 4.15m)
- 6. Modular Sofa Bed
- 7. Study & Reading Nook
- 8. Feature Staircase
- 9. Bifold Glass Doors
- 10. Balcony (6.4m x 2.4 m)





Opened Modular Sofa



Level 39 & Level 41

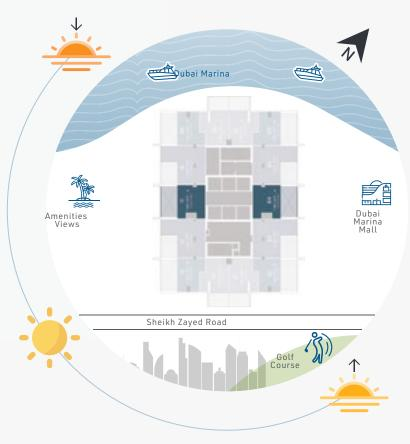
SKY LOFT 1 BEDROOM - TYPE A UPPER

- 11. Bedroom (5.6m x 3.1 m)
- 12. Tatami Bed on A Raised Platform
- 13. Built -in Storage
- 14. Roll Out TV Screen
- 15. Reading Pod
- 16. Vanity Corner
- 17. Walk-in Closet (4.28m x 2.5m)
- 18. Master Bathroom (2.52m x 2.7m)
- 19. Double Height Void
- 20. Motorized Curtains



SKY LOFT 1 BEDROOM - TYPE A

INTERNALAREA	90.47 m ²	(974 ft^2)
BALCONYAREA	14.51 m ²	(156 ft ²)
TOTALAREA	104.98 m²	(1130 ft ²



Level 40 & Level 42

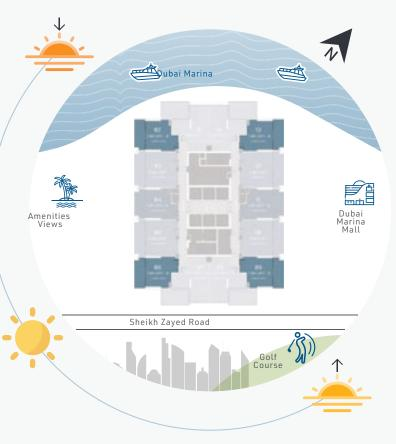
SKY LOFT 1 BEDROOM - TYPE B LOWER

- 1. Entrance
- 2. Kitchen & Dining (3.38m x 3.15m)
- 3. Bathroom (3.42m x 1.55m)
- 4. Laundry & Storage
- 5. 6.8m Double Height Living Room (6.2m x 4.15m)
- 6. Modular Sofa Bed
- 7. Study & Reading Nook
- 8. Feature Staircase
- 9. Bifold Glass Doors
- 10. Balcony (6.65m x 2.4m)





Opened Modular Sofa



Level 39 & Level 41

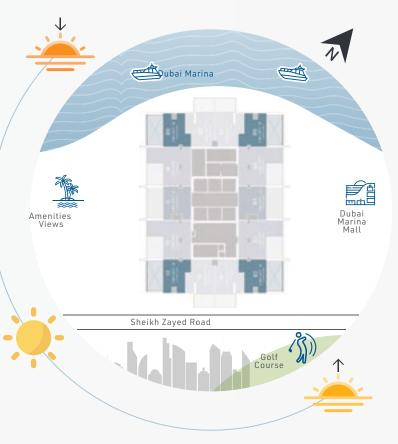
SKY LOFT 1 BEDROOM - TYPE B UPPER

- 11. Bedroom (4.23m x 3.1m)
- 12. Tatami Bed on a Raised Platform
- 13. Built-in Storage
- 14. Roll Out TV Screen
- 15. Vanity Corner
- 16. Walk-in Closet (4.23m x 2.5m)
- 17. Master Bathroom (2.57m x 2.8m)
- 18. Double Height Void
- 19. Motorized Curtains



SKY LOFT 1 BEDROOM - TYPE B

INTERNALAREA	86.21 m ²	(928 ft^2)
BALCONY AREA	15.53 m ²	(167 ft ²)
TOTALAREA	101.74 m ²	(1095 ft ²



Level 40 & Level 42



SKY LOFT - 1 BEDROOM TYPE A & B

SKY LOFT 1 BEDROOM - TYPE C

- 1. Entrance
- 2. Kitchen & Dining (3.4m x 4.05m)
- 3. Pantry Storage
- 4. Laundry/Storage (2.22m X 1.87m)
- 5. Bathroom (3.65m x 1.77m)

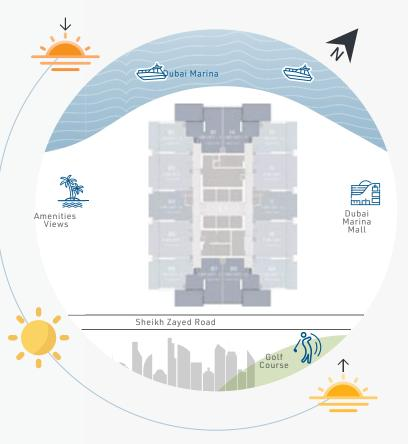
LOWER - OPTION 1

- 6. 6.8m Double Height Living Room (6.35m x 3.95m)
- 7. Modular Sofa Bed
- 8. Study Nook
- 9. Hall & Staircase
- 10. Bifold Glass Doors
- 11. Balcony (3.8m x 6.2m)





Opened Modular Sofa



Level 39 & Level 41

SKY LOFT

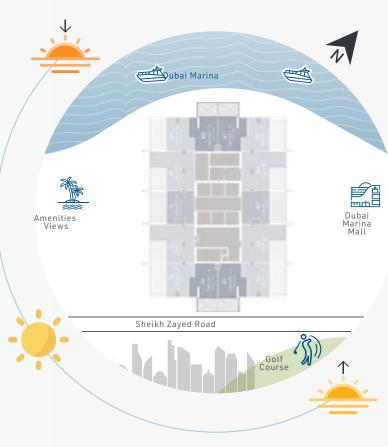
1 BEDROOM - TYPE C UPPER - OPTION 1

- 12. Bedroom (3.03m x 3.7m)
- 13. Tatami Bed on a Raised Platform
- 14. Built -in Storage
- 15. Roll Out TV Screen
- 16. Vanity Corner (1.16m x 1.85m)
- 17. Walk in Closet (3.97m x 1.75m)
- 18. Master Bathroom (4m x 1.65m)
- 19. Double Height Void
- 20. Motorized Curtains

SKY LOFT 1 BEDROOM - TYPE C

INTERNALAREA	102.64 m ²	(1105 ft ²
BALCONYAREA	23.84 m ²	(257 ft ²)
TOTALAREA	126.48 m ²	(1361 ft ²





Level 40 & Level 42

SKY LOFT 1 BEDROOM

TYPE C

MODULAR SOFA BED - CLOSED







SKY LOFT 2 BEDROOM LOWER

- 1. Entrance
- 2. Kitchen & Dining (4.65m x 3.15m)
- 3. Pantry Storage (0.97m x 1.52m)
- 4. Laundry/Storage & Hall (1.4m x 1.85m)
- 5. Bathroom (1.75m x 3.15m)
- 6. 6.8m Double Height living Room (4.72m x 4.15m)
- 7. Modular Sofa Bed
- 8. Smart Privacy glass
- 9. Sliding Doors
- 10 Roll out TV Screen
- 11 Bedroom (3.08m x 4.15m)
- 12. Flexibed
- 13. Wardrobe
- 14. Feature Staircase
- 15. Bifold Glass Door
- 16. Balcony (8m x 2.4m)

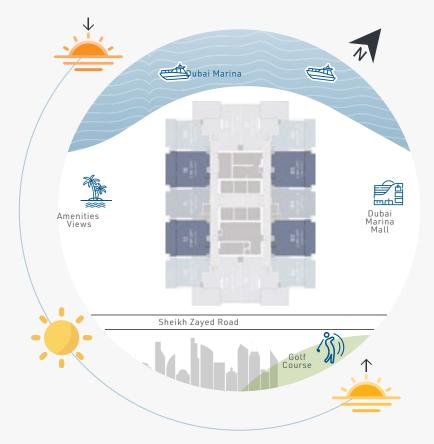




Opened Modular Sofa



Opened Flexibed



Level 39 & Level 41

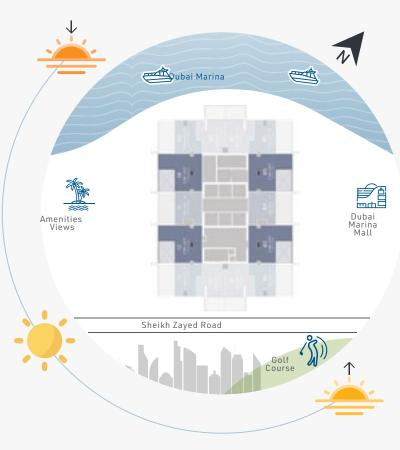
SKY LOFT 2 BEDROOM UPPER

- 17. Family Hall (3.19m x 3.2m)
- 18. Study Room (4.05m x 2.4m)
- 19. Foldable Desk
- 20. Master Bedroom (3.17m x 3.8)
- 21. Floating Bed
- 22. Vanity Corner
- 23. Walk-in Closet (3.12m x 3.55m)
- 24. Master Bathroom (3.75m x 1.75m)
- 25. Double Height Void
- 26. Motorized Curtains

SKY LOFT 2 BEDROOM

INTERNALAREA	122.03 m ²	(1314 ft ²)
BALCONYAREA	18.35 m ²	(198 ft ²)
TOTALAREA	140.38 m ²	(1511 ft ²)





Level 40 & Level 42


SKY LOFT 2 BEDROOM

MODULAR SOFA BED - CLOSED FLEXIBED - CLOSED





LIVING















KITCHEN AND DINING















BEDROOMS

















BATHROOMS













STUDI0²



Coffee Table



Pouf



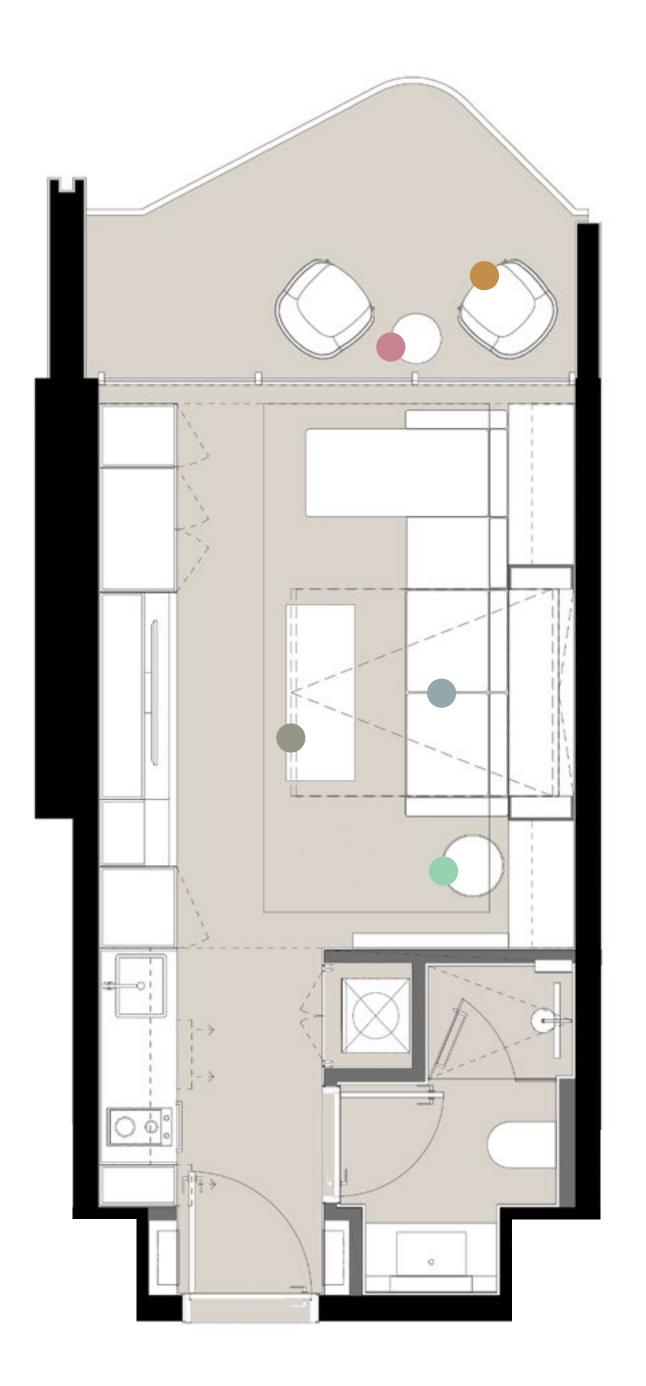
Coffee Table



Armchair



Sofa



1 BEDROOM²



Sofa



Coffee Table



Pouf



ArmChair



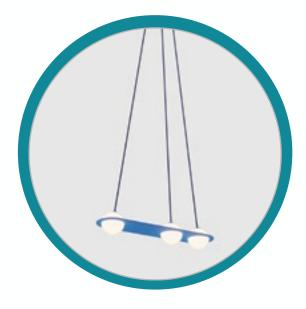
Pouf




Dining Chair



Side Table



Pendant



Rug



LOFT LOWER



Sofa



Dining Table



Pouf



Armchair



Dining Chair

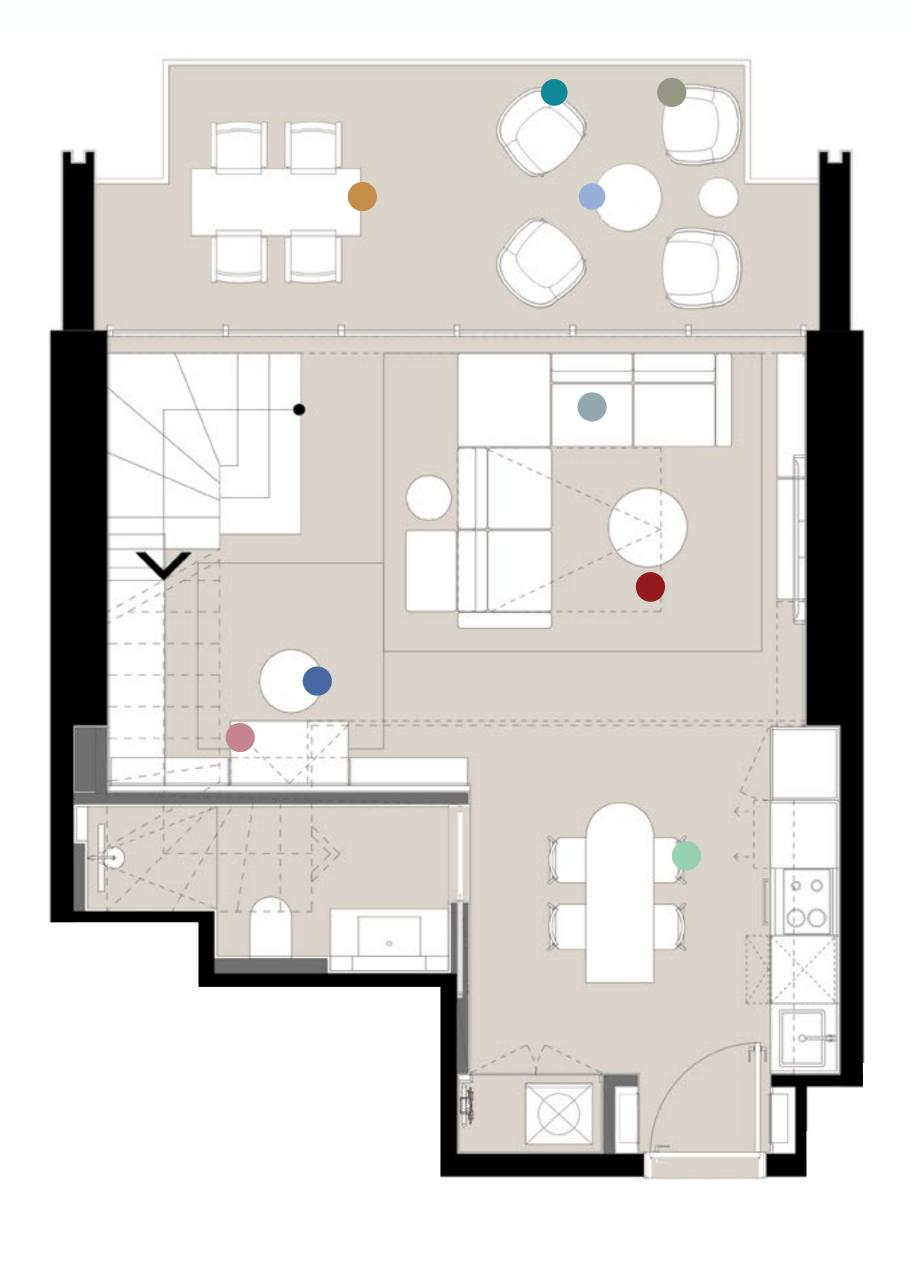


Coffee Table









LOFT UPPER







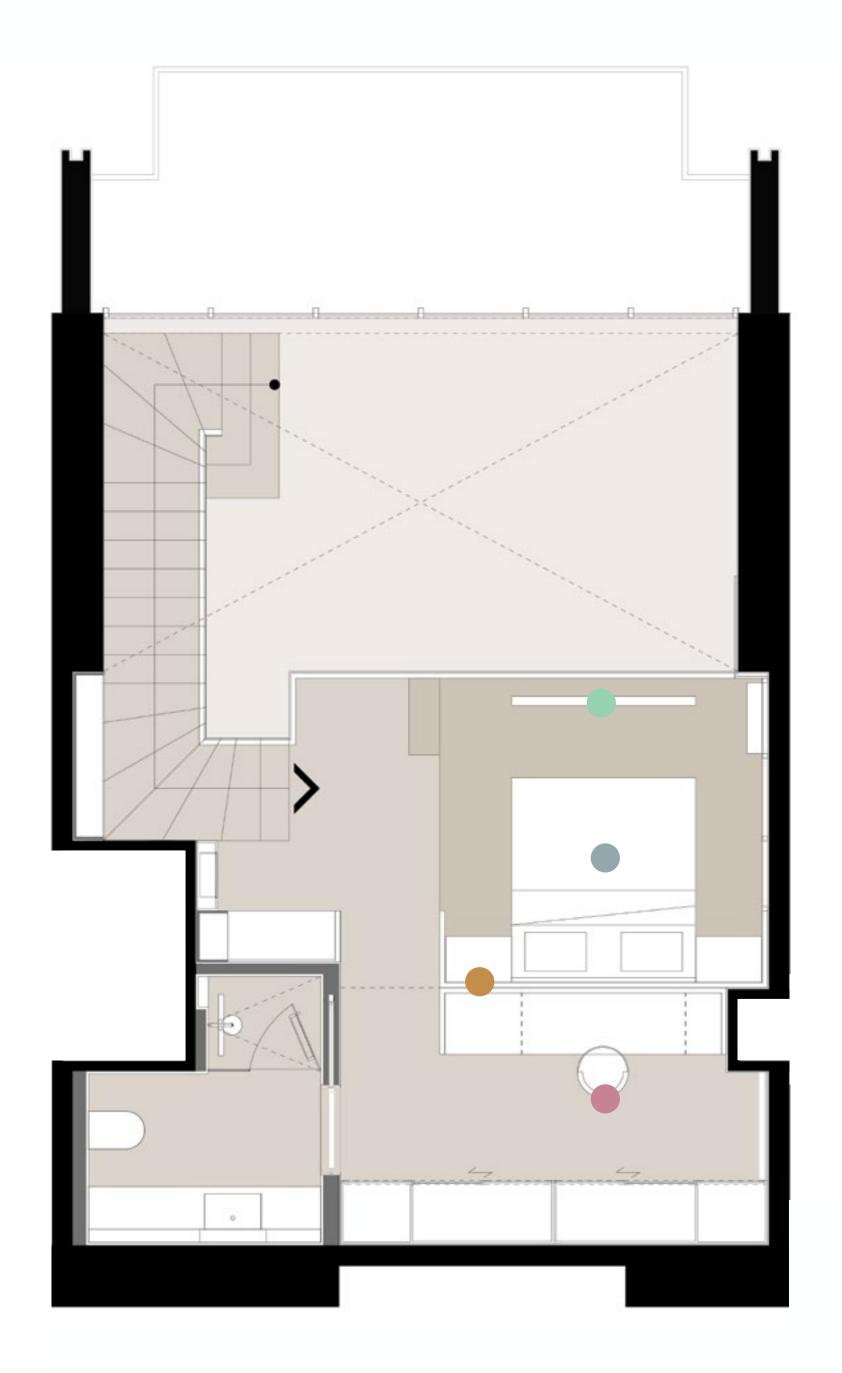
Floor Recessed Projector



Bedside Lamp



Pou



BRAND SERVICES

24/7 Concierge

Reception

Door Person - 24 Hours/Day

Rove Connect - Bell Person Service (7.00am - 12.00am)

Management and Coordination of

Gym / Fitness / Yoga / Steam Room / Jacuzzi / Leisure

Pool / Salt Cave Room / Lap Pool / Running Track /

Sport Courts (Padel) / Entertainment

(Gaming, TV & Movies) / Infrared Sauna



À LA CARTE SERVICES

ADD-ONS WITH EXTRA CHARGES

CRANK Studio

Housekeeping Services

Laundry, Dry-cleaning and Alteration

Personal Services, from Fitness to Shopping

Accommodation, Storage and Event Spaces

Chef Services

Food and Beverage Services

Assistant/Secretarial

Air and Land Transportation Services

Off-site Restaurant Reservations

Florist Services

Tour Organisations

Childcare and Nursing Services

Vacant Home Maintenance and Engineering Services



INTRODUCING ROVE HOME CONNECT

YOUR NEW HOME PROMISES EXCLUSIVE PERKS AND BENEFITS.

ROVE HOME OWNERS ENJOY

U By Emaar Gold membership. Exclusive benefits and discounts at over 100 participating venues, including hotels, restaurants, entertainment, and more

Significant discounts on stays at Rove Hotels

Preferential dining rates across Rove properties

Access to special rates and promotions

Privileged access to events across Rove locations

Dedicated customer care

First access to new Rove Home launches and exclusive owners-only programs





ROWE HOME DUBAI MARINA

DEVELOPED BY