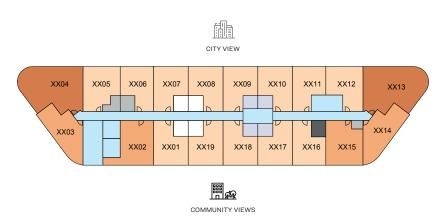


FLOOR & UNIT PLANS

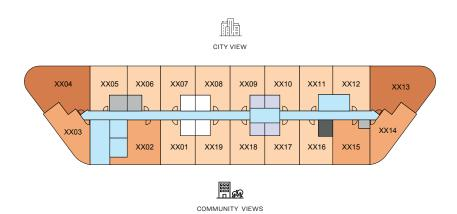
TOWER A







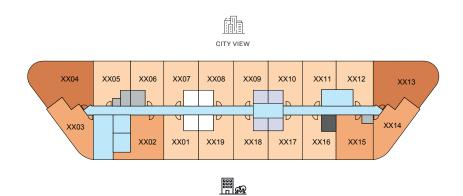
LEVEL - 05-09, 11, 13-19, 21-23



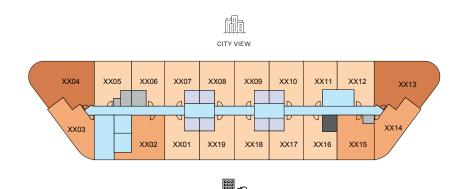
LEVEL - 10 & 20







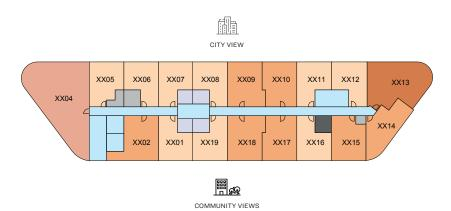
COMMUNITY VIEWS LEVEL - 12



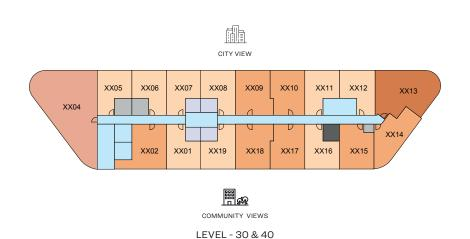
COMMUNITY VIEWS LEVEL - 24







LEVEL - 27-29, 31-35, 37-39, 41-45

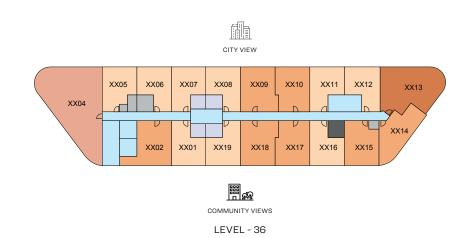




FLOOR PLAN LAYOUT

TOWER A - SOBHA SOLIS





1 BED UNIT 2 BED UNIT CIRCULATION LIFTS

1.5 BED UNIT SERVICES GARBAGE ROOM

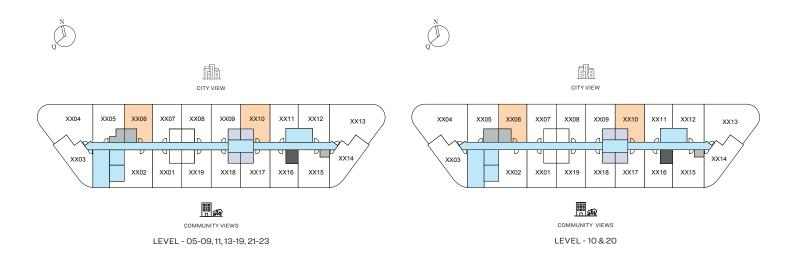
TYPE A (with balcony)

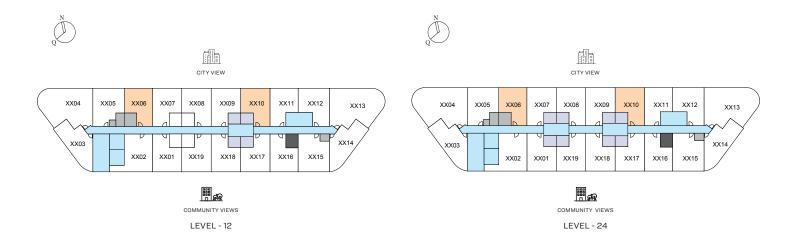
TOTAL SALEABLE AREA

SUITE RANGE = 488.36 SQ.FT. - 492.02 SQ.FT. BALCONY = 54.36 SQ.FT.

TOTAL RANGE = 542.72 SQ.FT. - 546.38 SQ.FT.

UNIT





List of unit numbers with this unit plan:

VIEWS

Community View

A506, A510, A606, A610, A706, A710, A806, A810, A906, A910

City View

A1006, A1010, A1106, A1110, A1206, A1210, A1306, A1310, A1406, A1410, A1506, A1510, A1606, A1610, A1706, A1710, A1806, A1810, A1906, A1910, A2006, A2010, A2106, A2110, A2206, A2210, A2306, A2310, A2406, A2410, A2706, A2806, A2906, A3006, A3106, A3206, A3306, A3406, A3506, A3606, A3706, A3806, A3906, A4006, A4106, A4206, A4306

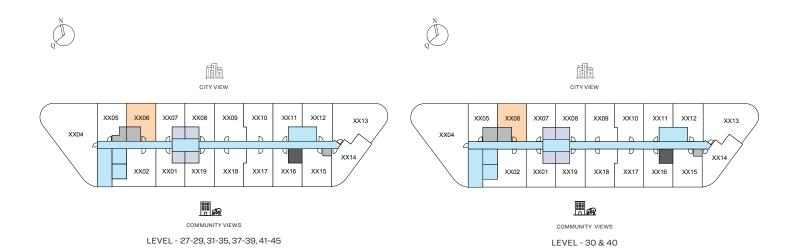
TYPE A (with balcony)

TOTAL SALEABLE AREA

SUITE RANGE = 488.36 SQ.FT. - 492.02 SQ.FT. BALCONY = 54.36 SQ.FT.

TOTAL RANGE = 542.72 SQ.FT. - 546.38 SQ.FT.





血 XX12 XX05 XX06 XX07 XX08 XX09 XX10 XX11 XX13 XX04 ΔП XX14 XX02 XX01 XX19 XX18 XX17 XX16 XX15

LEVEL - 36

List of unit numbers with this unit plan:

VIEWS

Community View

A506, A510, A606, A610, A706, A710, A806, A810, A906, A910

City View

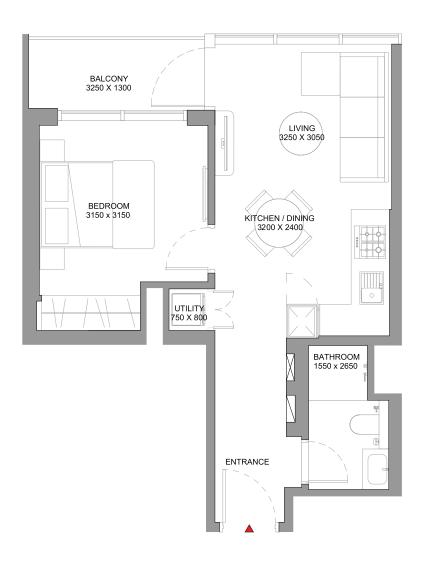
A1006, A1010, A1106, A1110, A1206, A1210, A1306, A1310, A1406, A1410, A1506, A1510, A1606, A1610, A1706, A1710, A1806, A1810, A1906, A1910, A2006, A2010, A2106, A2110, A2206, A2210, A2306, A2310, A2406, A2410, A2706, A2806, A2906, A3006, A3106, A3206, A3306, A3406, A3506, A3606, A3706, A3806, A3906, A4006, A4106, A4206, A4306

TYPE A (with balcony)

TOTAL SALEABLE AREA

SUITE RANGE = 488.36 SQ.FT. - 492.02 SQ.FT. BALCONY = 54.36 SQ.FT.

TOTAL RANGE = 542.72 SQ.FT. - 546.38 SQ.FT.



List of unit numbers with this unit plan:

VIEWS

Community View

A506, A510, A606, A610, A706, A710, A806, A810, A906, A910

City View

A1006, A1010, A1106, A1110, A1206, A1210, A1306, A1310, A1406, A1410, A1506, A1510, A1606, A1610, A1706, A1710, A1806, A1810, A1906, A1910, A2006, A2010, A2106, A2110, A2206, A2210, A2306, A2310, A2406, A2410, A2706, A2806, A2906, A3006, A3106, A3206, A3306, A3406, A3506, A3606, A3706, A3806, A3906, A4006, A4106, A4206, A4306

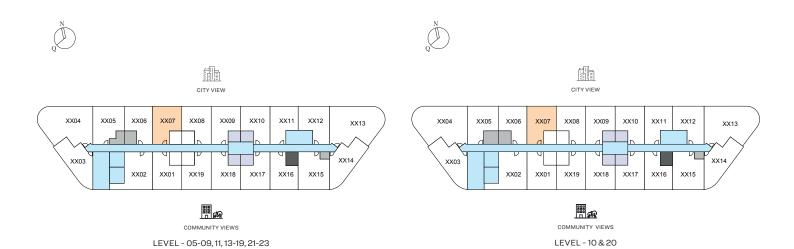


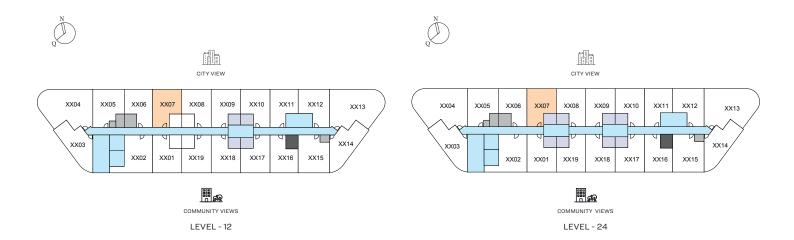
TYPE A - VARIANT 1 (with balcony)

TOTAL SALEABLE AREA

SUITE = 492.02 SQ.FT. BALCONY = 54.36 SQ.FT. TOTAL = 546.38 SQ.FT.

UNIT





List of unit numbers with this unit plan:

VIEWS

Community View

A507, A607, A707, A807, A907

City Viev

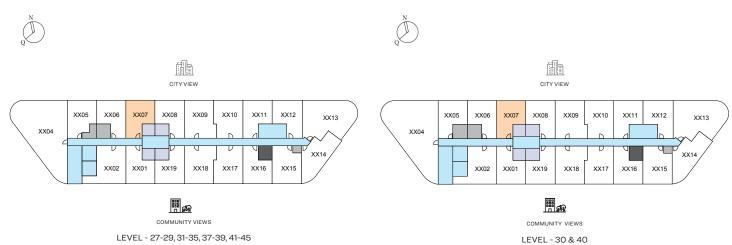
A1007, A1107, A1207, A1307, A1407, A1507, A1607, A1707, A1807, A1907, A2007, A2107, A2207, A2307, A2407, A2707, A2807, A2907, A3007, A3107, A3207, A3307, A3407, A3507, A3607, A3707, A3807, A3907, A4007, A4107, A4207, A4307

TYPE A - VARIANT 1 (with balcony)

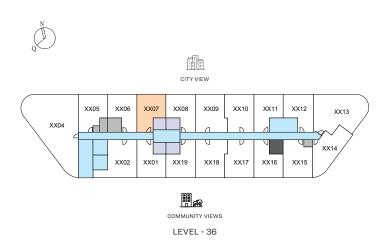
TOTAL SALEABLE AREA

SUITE = 492.02 SQ.FT. BALCONY = 54.36 SQ.FT. TOTAL = 546.38 SQ.FT.

UNIT



LEVEL - 27-29, 31-35, 37-39, 41-45



List of unit numbers with this unit plan:

VIEWS

Community View

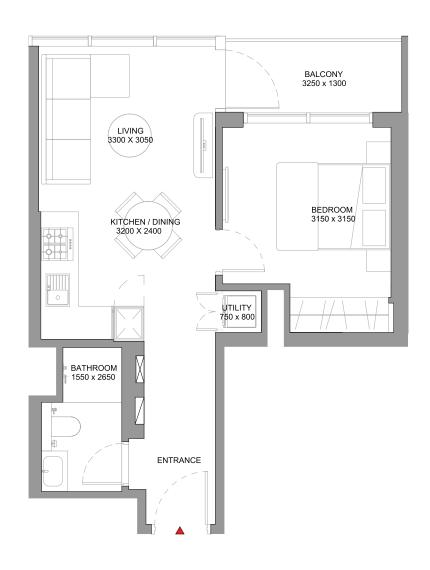
A507, A607, A707, A807, A907

A1007, A1107, A1207, A1307, A1407, A1507, A1607, A1707, A1807, A1907, A2007, A2107, A2207, A2307, A2407, A2707, A2807, A2907, A3007, A3107, A3207, A3307, A3407, A3507, A3607, A3707, A3807, A3907, A4007, A4107, A4207, A4307

TYPE A - VARIANT 1 (with balcony)

TOTAL SALEABLE AREA

SUITE = 492.02 SQ.FT. BALCONY = 54.36 SQ.FT. TOTAL = 546.38 SQ.FT.



List of unit numbers with this unit plan:

VIEWS

Community View

A507, A607, A707, A807, A907

City Viev

A1007, A1107, A1207, A1307, A1407, A1507, A1607, A1707, A1807, A1907, A2007, A2107, A2207, A2307, A2407, A2707, A2807, A2907, A3007, A3107, A3207, A3307, A3407, A3507, A3607, A3707, A3807, A3907, A4007, A4107, A4207, A4307, A4307, A4407, A4407,



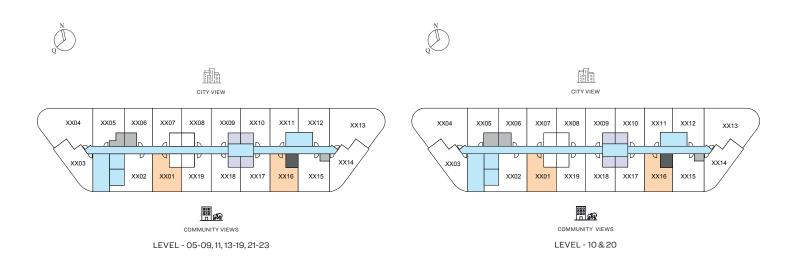
TYPE A - VARIANT 2 (with balcony)

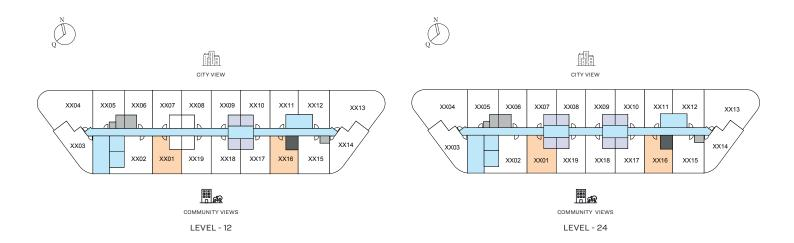
TOTAL SALEABLE AREA

SUITE RANGE = 492.02 SQ.FT. - 495.14 SQ.FT. BALCONY = 54.36 SQ.FT.

TOTAL RANGE = 546.38 SQ.FT. - 549.50 SQ.FT.







List of unit numbers with this unit plan:

VIEWS

Community View

A501, A516, A601, A616, A701, A716, A801, A816, A901, A916, A1001, A1016, A1101, A1116, A1201, A1216, A1301, A1316, A1401, A1416, A1501, A1516, A1601, A1616, A1701, A1716, A1801, A1816, A1901, A1916, A2001, A2016, A2101, A2116, A2201, A2216, A2301, A2316, A2401, A2416, A2701, A2716, A2801, A2816, A2901, A2916, A3001, A3016, A3101, A3116, A3201, A3216, A3301, A3316, A3401, A3416, A3501, A3516, A3601, A3616, A3701, A3716, A3801, A3816, A3901, A3916, A4001, A4016, A4101, A4116, A4201, A4216, A4301, A4316

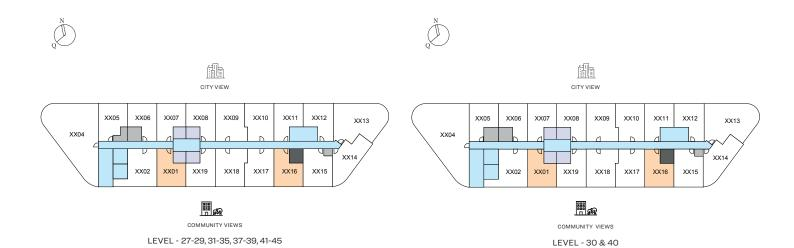
TYPE A - VARIANT 2 (with balcony)

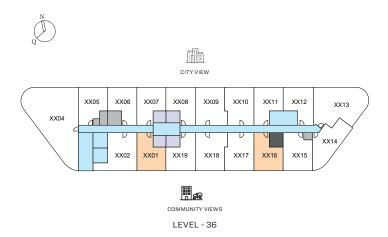
TOTAL SALEABLE AREA

SUITE RANGE = 492.02 SQ.FT. - 495.14 SQ.FT. BALCONY = 54.36 SQ.FT.

TOTAL RANGE = 546.38 SQ.FT. - 549.50 SQ.FT.

UNIT





List of unit numbers with this unit plan:

VIEWS

Community View

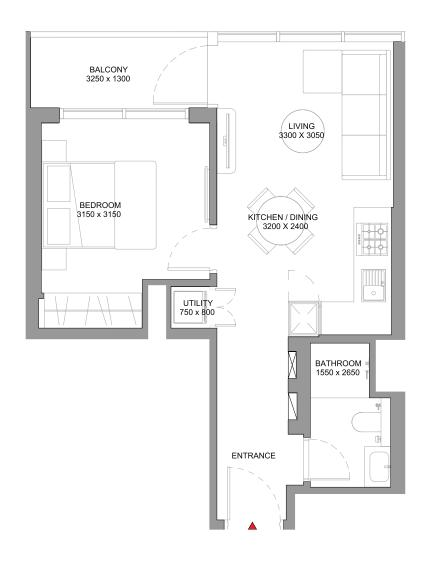
A501, A516, A601, A616, A701, A716, A801, A816, A901, A916, A1001, A1016, A1101, A1116, A1201, A1216, A1301, A1316, A1401, A1416, A1501, A1516, A1601, A1616, A1701, A1716, A1801, A1816, A1901, A1916, A2001, A2016, A2101, A2116, A2201, A2216, A2301, A2316, A2401, A2416, A2701, A2716, A2801, A2816, A2901, A2916, A3001, A3016, A3101, A3116, A3201, A3216, A3301, A3316, A3401, A3416, A3501, A3516, A3601, A3616, A3701, A3716, A3801, A3816, A3901, A3916, A4001, A4016, A4101, A4116, A4201, A4216, A4301, A4316

TYPE A - VARIANT 2 (with balcony)

TOTAL SALEABLE AREA

SUITE RANGE = 492.02 SQ.FT. - 495.14 SQ.FT. BALCONY = 54.36 SQ.FT.

TOTAL RANGE = 546.38 SQ.FT. - 549.50 SQ.FT.





List of unit numbers with this unit plan:

VIEWS

Community View

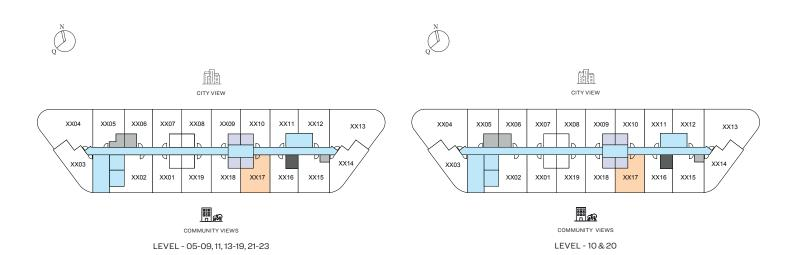
A501, A516, A601, A616, A701, A716, A801, A816, A901, A916, A1001, A1016, A1101, A1116, A1201, A1216, A1301, A1316, A1401, A1416, A1501, A1516, A1601, A1616, A1701, A1716, A1801, A1816, A1901, A1916, A2001, A2016, A2101, A2116, A2201, A2216, A2301, A2316, A2401, A2416, A2701, A2716, A2801, A2816, A2901, A2916, A3001, A3016, A3101, A3116, A3201, A3216, A3301, A3316, A3401, A3416, A3501, A3516, A3601, A3616, A3701, A3716, A3801, A3816, A3901, A3916, A4001, A4016, A4101, A4116, A4201, A4216, A4301, A4316

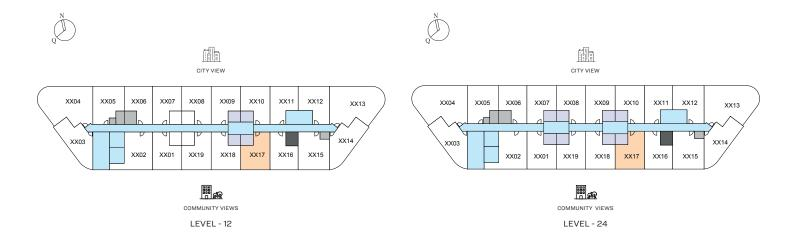
TYPE A - VARIANT 3 (with balcony)

TOTAL SALEABLE AREA

SUITE = 491.91 SQ.FT. BALCONY = 54.36 SQ.FT. TOTAL = 546.27 SQ.FT.

UNIT





List of unit numbers with this unit plan:

VIEWS

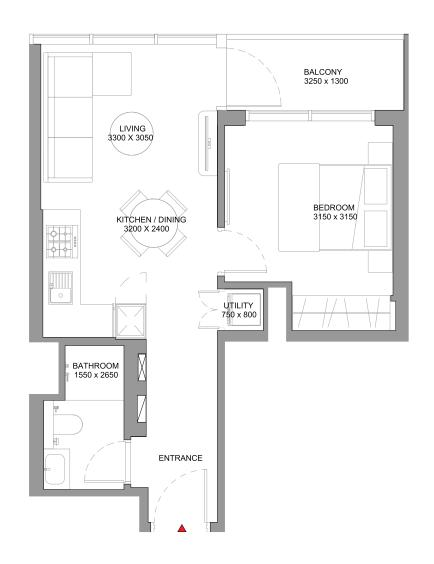
Community View

A517, A617, A717, A817, A917, A1017, A1117, A1217, A1317, A1417, A1517, A1617, A1717, A1817, A1917, A2017, A2117, A2217, A2317, A2417, A2417

TYPE A - VARIANT 3 (with balcony)

TOTAL SALEABLE AREA

SUITE = 491.91 SQ.FT. BALCONY = 54.36 SQ.FT. TOTAL = 546.27 SQ.FT.





List of unit numbers with this unit plan:

VIEWS

Community View

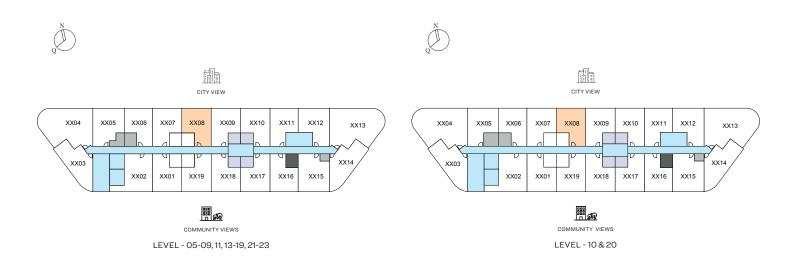
A517, A617, A717, A817, A917, A1017, A1117, A1217, A1317, A1417, A1517, A1617, A1717, A1817, A1917, A2017, A2117, A2217, A2317, A2417

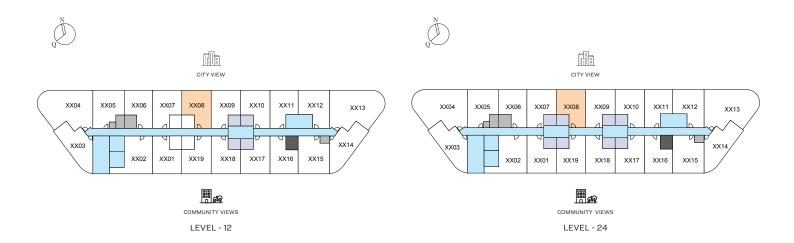
TYPE A - VARIANT 4 (with balcony)

TOTAL SALEABLE AREA

SUITE = 491.48 SQ.FT. BALCONY = 54.36 SQ.FT. TOTAL = 545.84 SQ.FT.

UNIT





List of unit numbers with this unit plan:

VIEWS

Community View

A508, A608, A708, A808, A908

City View

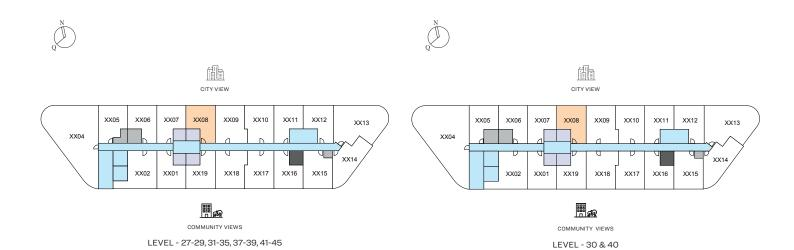
A1008, A1108, A1208, A1308, A1408, A1508, A1608, A1708, A1808, A1908, A2008, A2108, A2208, A2308, A2408, A2708, A2808, A2908, A3008, A3108, A3208, A3308, A3408, A3508, A3608, A3708, A3808, A3908, A4008, A4108, A4208, A4308

TYPE A - VARIANT 4 (with balcony)

TOTAL SALEABLE AREA

SUITE = 491.48 SQ.FT. BALCONY = 54.36 SQ.FT. TOTAL = 545.84 SQ.FT.

UNIT



M XX05 XX06 XX07 XX08 XX09 XX10 XX11 XX12 XX13 XX04 ΔП XX14 XX02 XX01 XX19 XX18 XX17 XX16 XX15 LEVEL - 36

List of unit numbers with this unit plan:

VIEWS

Community View

A508, A608, A708, A808, A908

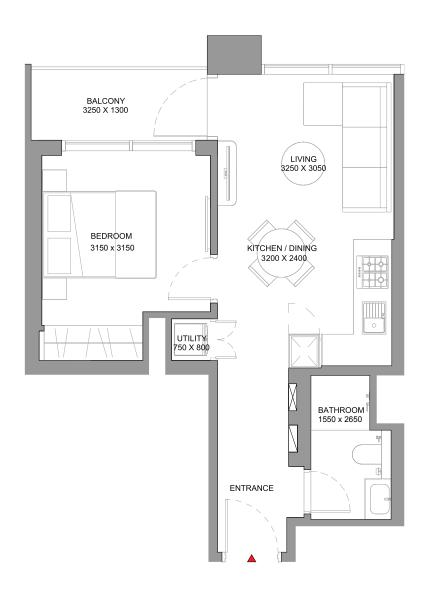
City Viev

A1008, A1108, A1208, A1308, A1408, A1508, A1608, A1708, A1808, A1908, A2008, A2108, A2208, A2308, A2408, A2708, A2808, A2908, A3008, A3108, A3208, A3308, A3408, A3508, A3608, A3708, A3808, A3908, A4008, A4108, A4208, A4308

TYPE A - VARIANT 4 (with balcony)

TOTAL SALEABLE AREA

SUITE = 491.48 SQ.FT. BALCONY = 54.36 SQ.FT. TOTAL = 545.84 SQ.FT.



List of unit numbers with this unit plan:

VIEWS

Community View

A508, A608, A708, A808, A908

City Viev

A1008, A1108, A1208, A1308, A1408, A1508, A1608, A1708, A1808, A1908, A2008, A2108, A2208, A2308, A2408, A2708, A2808, A2908, A3008, A3108, A3208, A3308, A3408, A3508, A3608, A3708, A3808, A3908, A4008, A4108, A4208, A4308

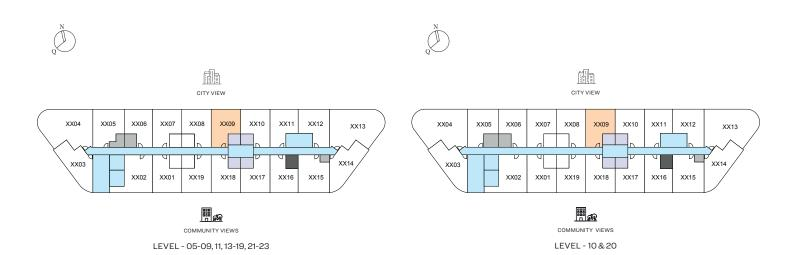


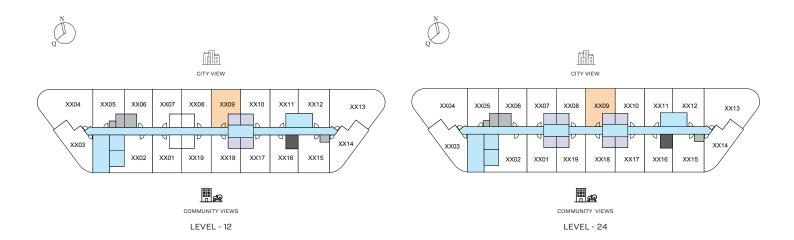
TYPE A - VARIANT 5 (with balcony)

TOTAL SALEABLE AREA

SUITE = 491.48 SQ.FT. BALCONY = 54.36 SQ.FT. TOTAL = 545.84 SQ.FT.

UNIT





List of unit numbers with this unit plan:

VIEWS

Community View A509, A609, A709, A809, A909

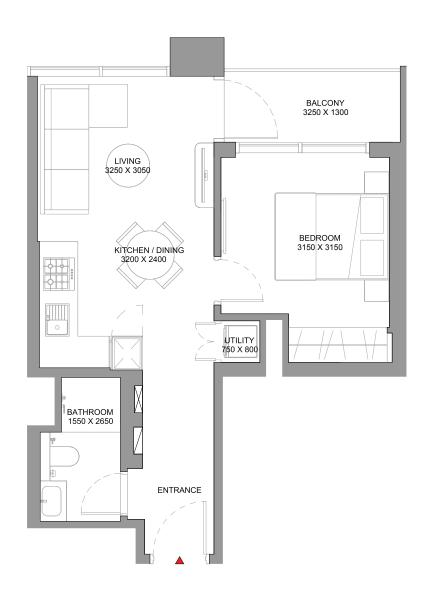
City View

A1009, A1109, A1209, A1309, A1409, A1509, A1609, A1709, A1809, A1909, A2009, A2109, A2209, A2309, A2409

TYPE A - VARIANT 5 (with balcony)

TOTAL SALEABLE AREA

SUITE = 491.48 SQ.FT. BALCONY = 54.36 SQ.FT. TOTAL = 545.84 SQ.FT.



List of unit numbers with this unit plan:

VIEWS

Community View A509, A609, A709, A809, A909

City View

A1009, A1109, A1209, A1309, A1409, A1509, A1609, A1709, A1809, A1909, A2009, A2109, A2209, A2309, A2409

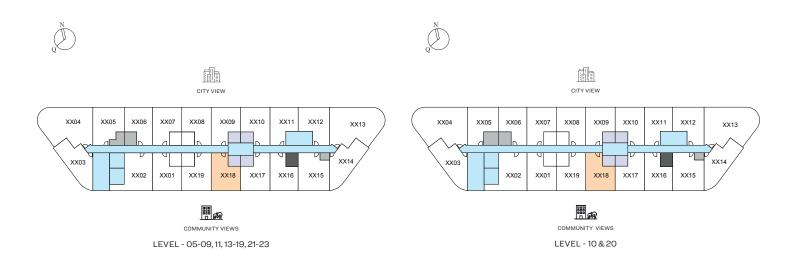


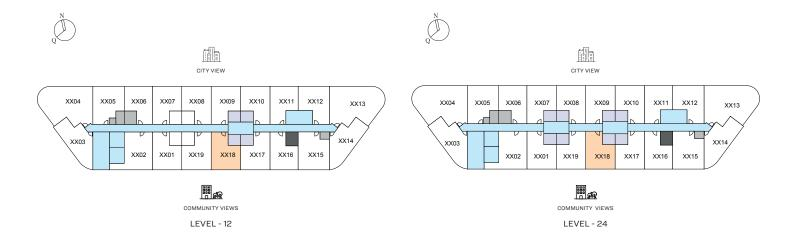
TYPE A - VARIANT 6 (with balcony)

TOTAL SALEABLE AREA

SUITE = 491.48 SQ.FT. BALCONY = 54.36 SQ.FT. TOTAL = 545.84 SQ.FT.

UNIT





List of unit numbers with this unit plan:

VIEWS

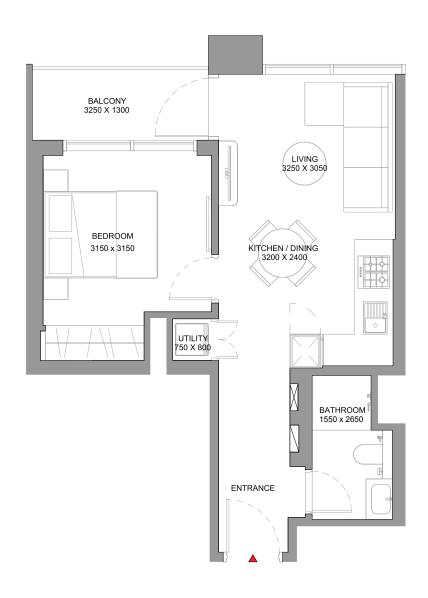
Community View

A518, A618, A718, A818, A918, A1018, A1118, A1218, A1318, A1418, A1518, A1618, A1718, A1818, A1918, A2018, A2118, A2218, A2318, A2418

TYPE A - VARIANT 6 (with balcony)

TOTAL SALEABLE AREA

SUITE = 491.48 SQ.FT. BALCONY = 54.36 SQ.FT. TOTAL = 545.84 SQ.FT.





List of unit numbers with this unit plan:

VIEWS

Community View

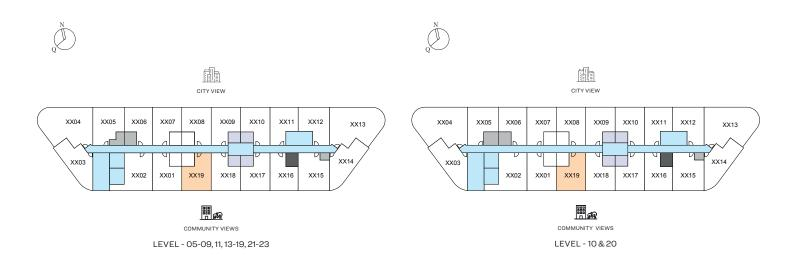
A518, A618, A718, A818, A918, A1018, A1118, A1218, A1318, A1418, A1518, A1618, A1718, A1818, A1918, A2018, A2118, A2218, A2318, A2418

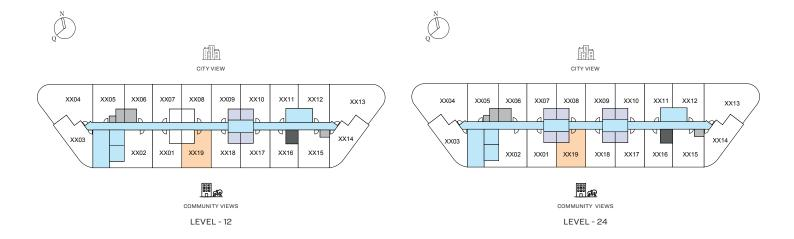
TYPE A - VARIANT 7 (with balcony)

TOTAL SALEABLE AREA

SUITE = 491.48 SQ.FT. BALCONY = 54.36 SQ.FT. TOTAL = 545.84 SQ.FT.

UNIT





List of unit numbers with this unit plan:

VIEWS

Community View

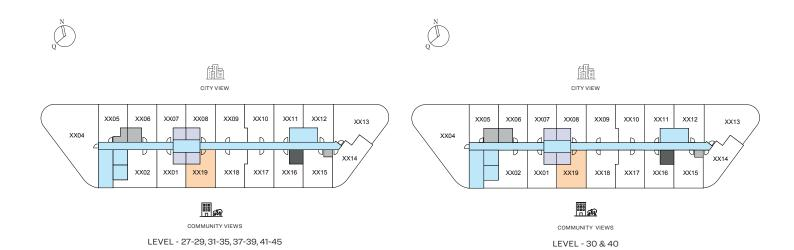
A519, A619, A719, A819, A919, A1019, A1119, A1219, A1319, A1419, A1519, A1619, A1719, A1819, A1919, A2019, A2119, A2219, A2319, A2419, A2719, A2819, A2919, A3019, A3119, A3219, A3319, A3419, A3519, A3619, A3719, A3819, A3919, A4019, A4119, A4219, A4319

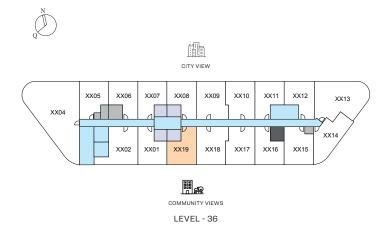
TYPE A - VARIANT 7 (with balcony)

TOTAL SALEABLE AREA

SUITE = 491.48 SQ.FT. BALCONY = 54.36 SQ.FT. TOTAL = 545.84 SQ.FT.

UNIT





List of unit numbers with this unit plan:

VIEWS

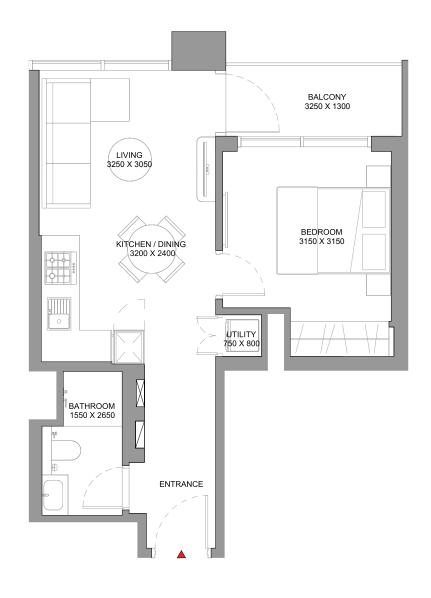
Community View

A519, A619, A719, A819, A919, A1019, A1119, A1219, A1319, A1419, A1519, A1619, A1719, A1819, A1919, A2019, A2119, A2219, A2319, A2419, A2719, A2819, A2919, A3019, A3119, A3219, A3319, A3419, A3519, A3619, A3719, A3819, A3919, A4019, A4119, A4219, A4319

TYPE A - VARIANT 7 (with balcony)

TOTAL SALEABLE AREA

SUITE = 491.48 SQ.FT. BALCONY = 54.36 SQ.FT. TOTAL = 545.84 SQ.FT.





List of unit numbers with this unit plan:

VIEWS

Community View

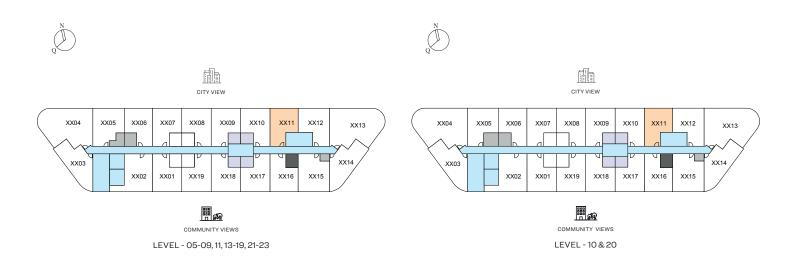
A519, A619, A719, A819, A919, A1019, A1119, A1219, A1319, A1419, A1519, A1619, A1719, A1819, A1919, A2019, A2119, A2219, A2319, A2419, A2719, A2819, A2919, A3019, A3119, A3219, A3319, A3419, A3519, A3619, A3719, A3819, A3919, A4019, A4119, A4219, A4319

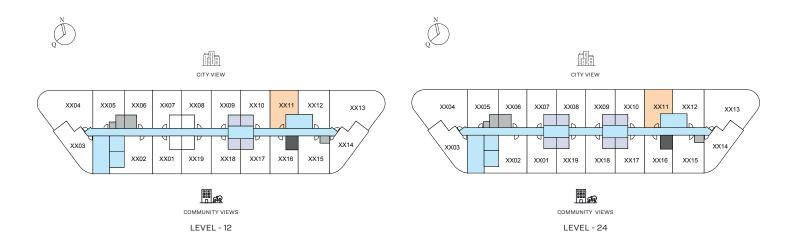
TYPE B (with balcony)

TOTAL SALEABLE AREA

SUITE = 481.47 SQ.FT. BALCONY = 54.36 SQ.FT. TOTAL = 535.83 SQ.FT.

UNIT





List of unit numbers with this unit plan:

VIEWS

Community View A511, A611, A711, A811, A911

City View

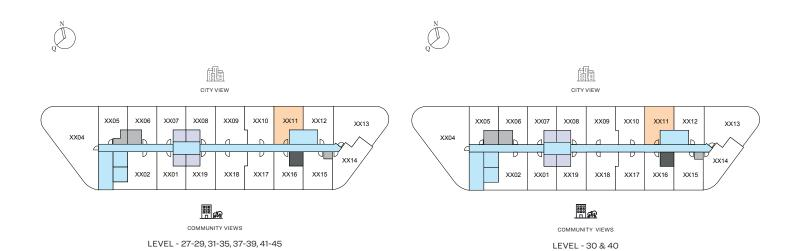
A1011, A1111, A1211, A1311, A1411, A1511, A1611, A1711, A1811, A1911, A2011, A2111, A2211, A2311, A2411, A2711, A2811, A2911, A3011, A3111, A3211, A3311, A3411, A3511, A3611, A3711, A3811, A3911, A4011, A4111, A4211, A4311

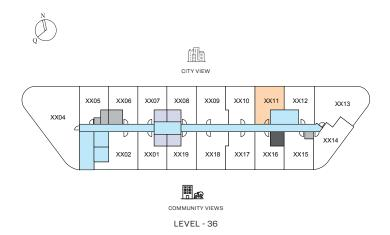
TYPE B (with balcony)

TOTAL SALEABLE AREA

SUITE = 481.47 SQ.FT. BALCONY = 54.36 SQ.FT. TOTAL = 535.83 SQ.FT.

UNIT





List of unit numbers with this unit plan:

VIEWS

Community View A511, A611, A711, A811, A911

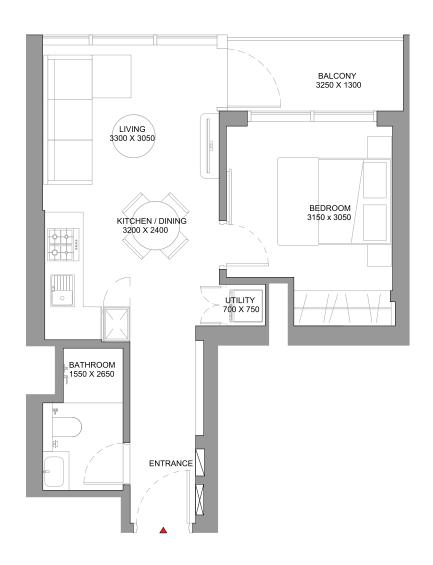
City View

A1011, A1111, A1211, A1311, A1411, A1511, A1611, A1711, A1811, A1911, A2011, A2111, A2211, A2311, A2411, A2711, A2811, A2911, A3011, A3111, A3211, A3311, A3411, A3511, A3611, A3711, A3811, A3911, A4011, A4111, A4211, A4311

TYPE B (with balcony)

TOTAL SALEABLE AREA

SUITE = 481.47 SQ.FT. BALCONY = 54.36 SQ.FT. TOTAL = 535.83 SQ.FT.



List of unit numbers with this unit plan:

VIEWS

Community View A511, A611, A711, A811, A911

City View

A1011, A1111, A1211, A1311, A1411, A1511, A1611, A1711, A1811, A1911, A2011, A2111, A2211, A2311, A2411, A2711, A2811, A2911, A3011, A3111, A3211, A3311, A3411, A3511, A3611, A3711, A3811, A3911, A4011, A4111, A4211, A4311

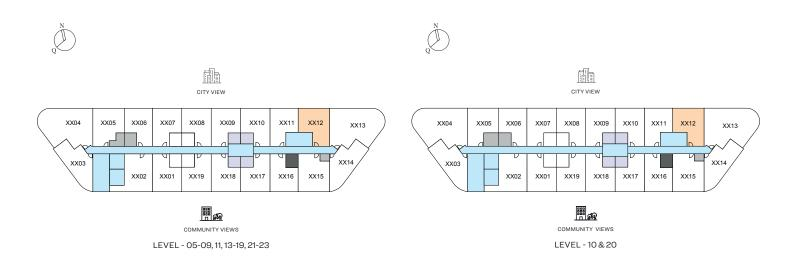


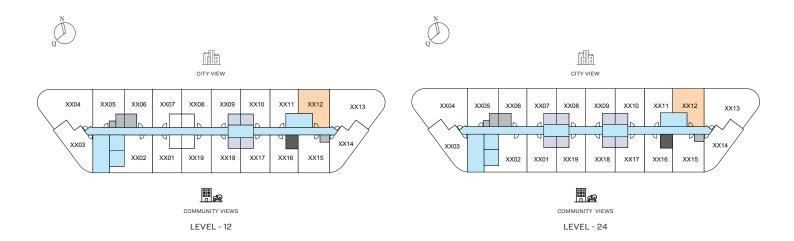
TYPE B - VARIANT 1 (with balcony)

TOTAL SALEABLE AREA

SUITE = 484.05 SQ.FT. BALCONY = 54.36 SQ.FT. TOTAL = 538.41 SQ.FT.

UNIT





List of unit numbers with this unit plan:

VIEWS

Community View

A512, A612, A712, A812, A912

City View

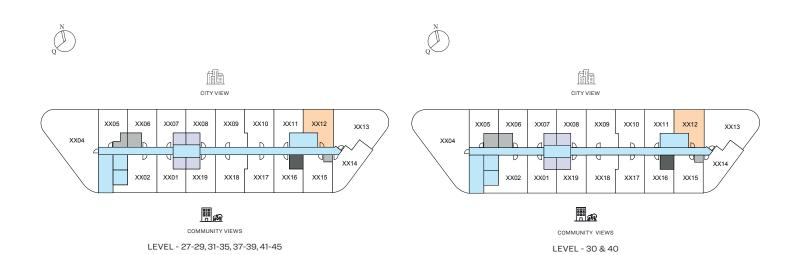
A1012, A1112, A1212, A1312, A1412, A1512, A1612, A1712, A1812, A1912, A2012, A2112, A2212, A2312, A2412, A2712, A2812, A2912, A3012, A3112, A3212, A3312, A3412, A3512, A3612, A3712, A3812, A3912, A4012, A4112, A4212, A4312

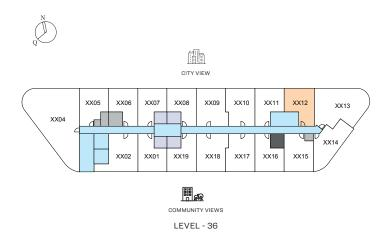
TYPE B - VARIANT 1 (with balcony)

TOTAL SALEABLE AREA

SUITE = 484.05 SQ.FT. BALCONY = 54.36 SQ.FT. TOTAL = 538.41 SQ.FT.







List of unit numbers with this unit plan:

VIEWS

Community View

A512, A612, A712, A812, A912

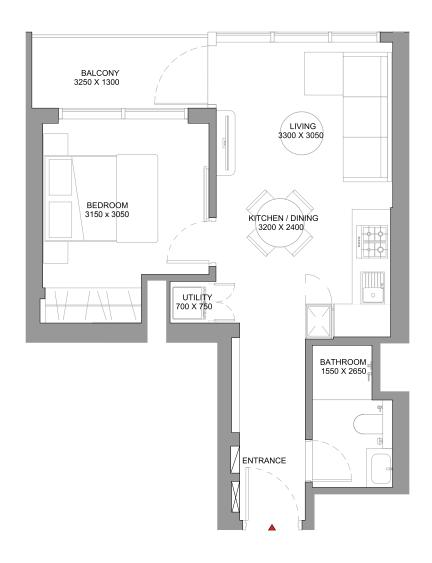
City View

A1012, A1112, A1212, A1312, A1412, A1512, A1612, A1712, A1812, A1912, A2012, A2112, A2212, A2312, A2412, A2712, A2812, A2912, A3012, A3112, A3212, A3312, A3412, A3512, A3612, A3712, A3812, A3912, A4012, A4112, A4212, A4312

TYPE B - VARIANT 1 (with balcony)

TOTAL SALEABLE AREA

SUITE = 484.05 SQ.FT. BALCONY = 54.36 SQ.FT. TOTAL = 538.41 SQ.FT.



List of unit numbers with this unit plan:

VIEWS

Community View

A512, A612, A712, A812, A912

City View

A1012, A1112, A1212, A1312, A1412, A1512, A1612, A1712, A1812, A1912, A2012, A2112, A2212, A2312, A2412, A2712, A2812, A2912, A3012, A3112, A3212, A3312, A3412, A3512, A3612, A3712, A3812, A3912, A4012, A4112, A4212, A4312

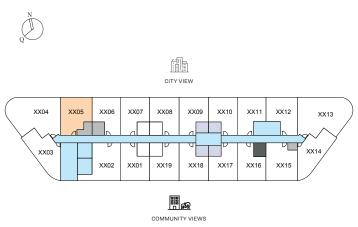


TYPE C (with study room + balcony)

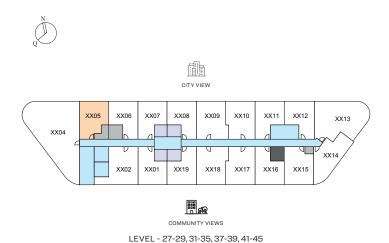
TOTAL SALEABLE AREA

SUITE = 521.94 SQ.FT. BALCONY = 54.36 SQ.FT. TOTAL = 576.3 SQ.FT.

UNIT



LEVEL - 05-09, 11, 13-19, 21-23



List of unit numbers with this unit plan:

VIEWS

Community View

A505, A605, A705, A805, A905

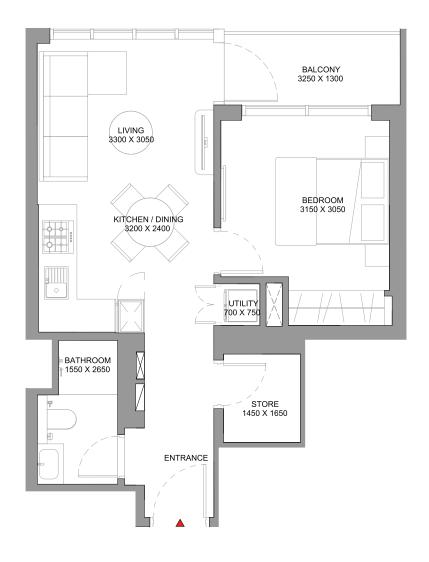
City View

A1105, A1305, A1405, A1505, A1605, A1705, A1805, A1905, A2105, A2205, A2205, A2305, A2805, A2805, A2905, A3105, A3205, A3305, A3405, A3505, A3705, A3805, A3905, A4105, A4205, A4305

TYPE C (with study room + balcony)

TOTAL SALEABLE AREA

SUITE = 521.94 SQ.FT. BALCONY = 54.36 SQ.FT. TOTAL = 576.3 SQ.FT.





VIEWS

Community View

A505, A605, A705, A805, A905

City View

A1105, A1305, A1405, A1505, A1605, A1705, A1805, A1905, A2105, A2205, A2305, A2705, A2805, A2905, A3105, A3205, A3305, A3405, A3505, A3705, A3805, A3905, A4105, A4205, A4305

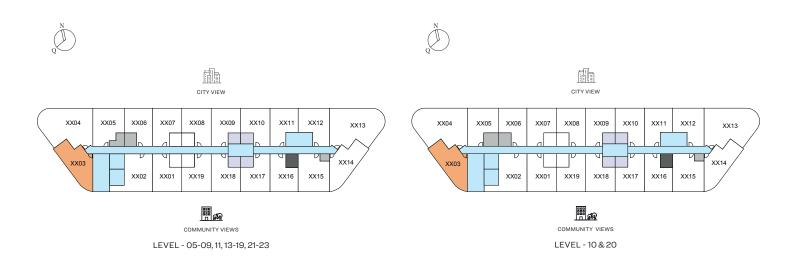


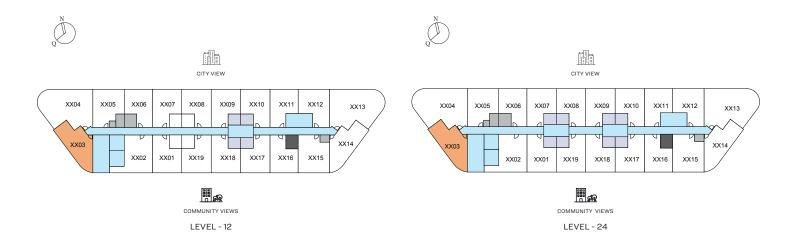
TYPE A (with study room + balcony)

TOTAL SALEABLE AREA

SUITE = 612.14 SQ.FT. BALCONY = 64.37 SQ.FT. TOTAL = 676.51 SQ.FT.







List of unit numbers with this unit plan:

VIEWS

Community View A503, A603, A703, A803, A903

Sports City, Community View

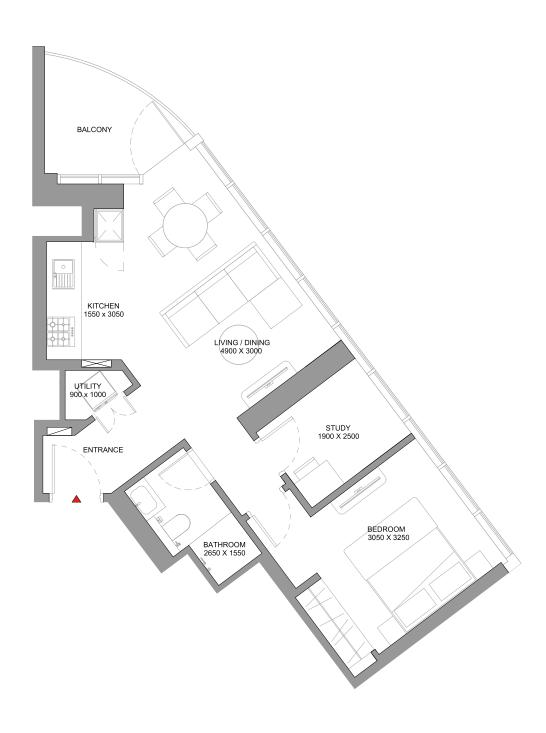
A1003, A1103, A1203, A1303, A1403, A1503, A1603, A1703, A1803, A1903, A2003, A2103, A2203, A2303, A2403

Disclaimer: 1. All dimensions are in metric, measured to wall finishes. 2. All materials, dimensions & drawings are approximate. 3. Information is subject to change without notice, at developer's absolute discretion. 4. Actual area may vary from the stated area. 5. Drawing are not to scale. 6. All images used are for illustrative purpose only and do not represent the actual size, features, specifications, fittings and furnishings. 7. The developer reserves the right to make revisions/ alterations, at its absolute discretion, without any liability whatsoverer.

TYPE A (with study room + balcony)

TOTAL SALEABLE AREA

SUITE = 612.14 SQ.FT. BALCONY = 64.37 SQ.FT. TOTAL = 676.51 SQ.FT.



List of unit numbers with this unit plan:

VIEWS

Community View A503, A603, A703, A803, A903

Sports City, Community View

A1003, A1103, A1203, A1303, A1403, A1503, A1603, A1703, A1803, A1903, A2003, A2103, A2203, A2303, A2403

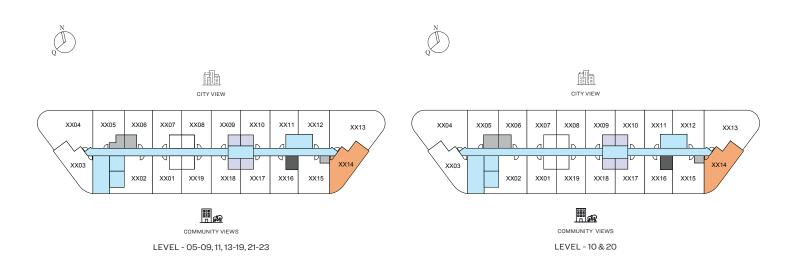


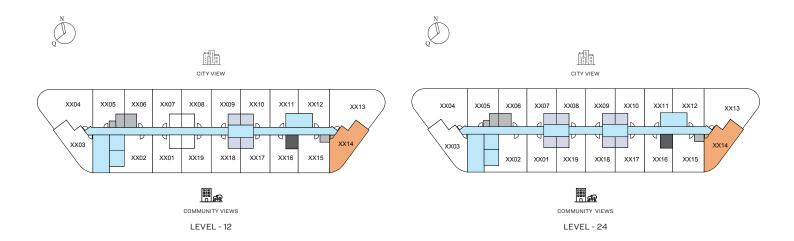
TYPE A - VARIANT 1 (with study room + balcony)

TOTAL SALEABLE AREA

SUITE = 609.99 SQ.FT. BALCONY = 64.58 SQ.FT. TOTAL = 674.57 SQ.FT.







List of unit numbers with this unit plan:

VIEWS

Community View, Amenity View

A514, A614, A714, A814, A914, A1014, A1114, A1214, A1314, A1414, A1514, A1614, A1714, A1814, A1914, A2014, A2114, A2214, A2314, A2414

Community View

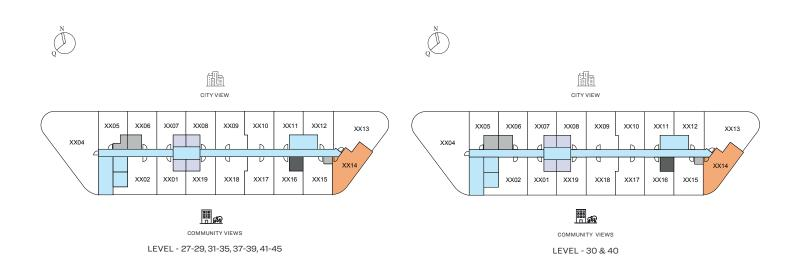
A2714, A2814, A2914, A3014, A3114, A3214, A3314, A3414, A3514, A3614, A3714, A3814, A3914, A4014, A4114, A4214, A4314

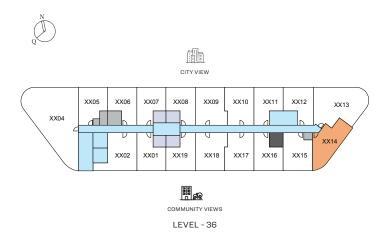
TYPE A - VARIANT 1 (with study room + balcony)

TOTAL SALEABLE AREA

SUITE = 609.99 SQ.FT. BALCONY = 64.58 SQ.FT. TOTAL = 674.57 SQ.FT.







List of unit numbers with this unit plan:

VIEWS

Community View, Amenity View

A514, A614, A714, A814, A914, A1014, A1114, A1214, A1314, A1414, A1514, A1614, A1714, A1814, A1914, A2014, A2114, A2214, A2314, A2414

Community View

A2714, A2814, A2914, A3014, A3114, A3214, A3314, A3414, A3514, A3614, A3714, A3814, A3914, A4014, A4114, A4214, A4314

Disclaimer: 1. All dimensions are in metric, measured to wall finishes. 2. All materials, dimensions & drawings are approximate. 3. Information is subject to change without notice, at developer's absolute discretion. 4. Actual area may vary from the stated area. 5. Drawing are not to scale. 6. All images used are for illustrative purpose only and do not represent the actual size, features, specifications, fittings and furnishings. 7. The developer reserves the right to make revisions/ alterations, at its absolute discretion, without any liability whatsoverer.

TYPE A - VARIANT 1 (with study room + balcony)

TOTAL SALEABLE AREA

SUITE = 609.99 SQ.FT. BALCONY = 64.58 SQ.FT. TOTAL = 674.57 SQ.FT.



List of unit numbers with this unit plan:

VIEWS

Community View, Amenity View

A514, A614, A714, A814, A914, A1014, A1114, A1214, A1314, A1414, A1514, A1614, A1714, A1814, A1914, A2014, A2114, A2214, A2314, A2414

Community View

A2714, A2814, A2914, A3014, A3114, A3214, A3314, A3414, A3514, A3614, A3714, A3814, A3914, A4014, A4114, A4214, A4314

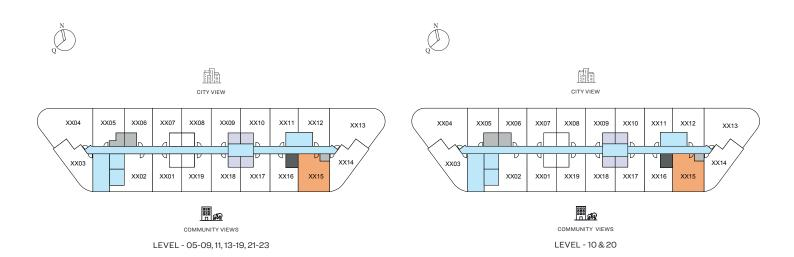


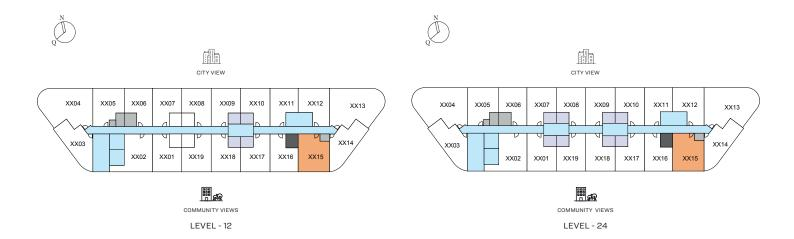
TYPE B (with powder room, study room + balcony)

TOTAL SALEABLE AREA

SUITE = 561.12 SQ.FT. BALCONY = 54.36 SQ.FT. TOTAL = 615.48 SQ.FT.

UNIT





List of unit numbers with this unit plan:

VIEWS

Community View

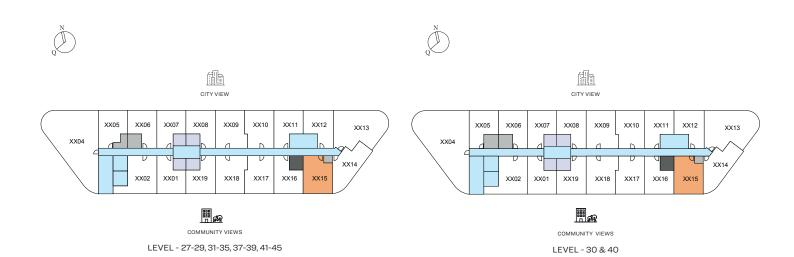
A515, A615, A715, A815, A915, A1015, A1115, A1215, A1315, A1415, A1515, A1615, A1715, A1815, A1915, A2015, A2115, A2215, A2315, A2415, A2715, A2815, A2915, A3015, A3115, A3215, A3315, A3415, A3515, A3615, A3715, A3815, A3915, A4015, A4115, A4215, A4315

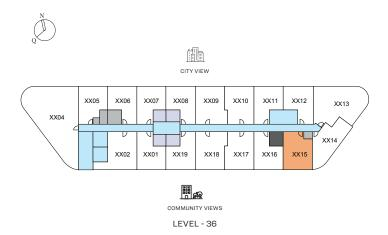
TYPE B (with powder room, study room + balcony)

TOTAL SALEABLE AREA

SUITE = 561.12 SQ.FT. BALCONY = 54.36 SQ.FT. TOTAL = 615.48 SQ.FT.







List of unit numbers with this unit plan:

VIEWS

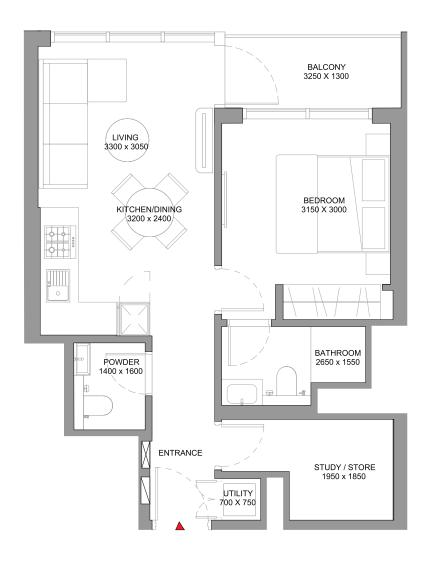
Community View

A515, A615, A715, A815, A915, A1015, A1115, A1215, A1315, A1415, A1515, A1615, A1715, A1815, A1915, A2015, A2115, A2215, A2315, A2415, A2715, A2815, A2915, A3015, A3115, A3215, A3315, A3415, A3515, A3615, A3715, A3815, A3915, A4015, A4115, A4215, A4315

TYPE B (with powder room, study room + balcony)

TOTAL SALEABLE AREA

SUITE = 561.12 SQ.FT. BALCONY = 54.36 SQ.FT. TOTAL = 615.48 SQ.FT.





List of unit numbers with this unit plan:

VIEWS

Community View

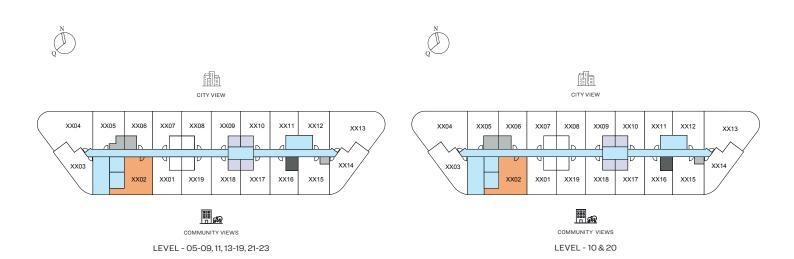
A515, A615, A715, A815, A915, A1015, A1115, A1215, A1315, A1415, A1515, A1615, A1715, A1815, A1915, A2015, A2115, A2215, A2315, A2415, A2715, A2815, A2915, A3015, A3115, A3215, A3315, A3415, A3515, A3615, A3715, A3815, A3915, A4015, A4115, A4215, A4315

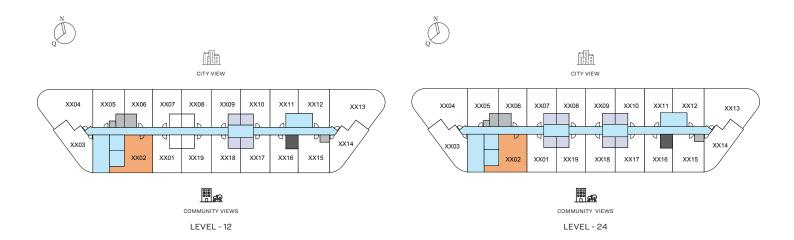
TYPE C (with powder room, study room + balcony)

TOTAL SALEABLE AREA

SUITE = 599.87 SQ.FT. BALCONY = 100.32 SQ.FT. TOTAL = 700.19 SQ.FT.







List of unit numbers with this unit plan:

VIEWS

Community View

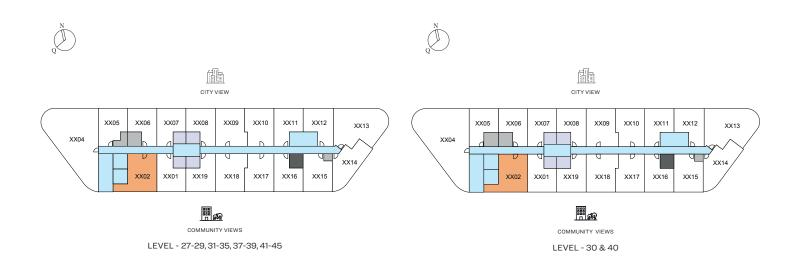
A502, A602, A702, A802, A902, A1002, A1102, A1202, A1302, A1402, A1502, A1602, A1702, A1802, A1902, A2002, A2102, A2202, A2302, A2402, A2702, A2802, A2902, A3002, A3102, A3202, A3302, A3402, A3502, A3602, A3702, A3802, A3902, A4002, A4102, A4202, A4302

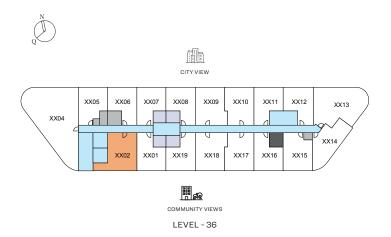
TYPE C (with powder room, study room + balcony)

TOTAL SALEABLE AREA

SUITE = 599.87 SQ.FT. BALCONY = 100.32 SQ.FT. TOTAL = 700.19 SQ.FT.







List of unit numbers with this unit plan:

VIEWS

Community View

A502, A602, A702, A802, A902, A1002, A1102, A1202, A1302, A1402, A1502, A1602, A1702, A1802, A1902, A2002, A2102, A2202, A2302, A2402, A2702, A2802, A2902, A3002, A3102, A3202, A3302, A3402, A3502, A3602, A3702, A3802, A3902, A4002, A4102, A4202, A4302

TYPE C (with powder room, study room + balcony)

TOTAL SALEABLE AREA

SUITE = 599.87 SQ.FT. BALCONY = 100.32 SQ.FT. TOTAL = 700.19 SQ.FT.





List of unit numbers with this unit plan:

VIEWS

Community View

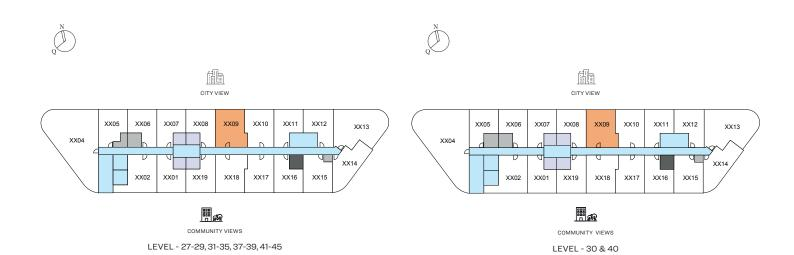
A502, A602, A702, A802, A902, A1002, A1102, A1202, A1302, A1402, A1502, A1602, A1702, A1802, A1902, A2002, A2102, A2202, A2302, A2402, A2702, A2802, A2902, A3002, A3102, A3202, A3302, A3402, A3502, A3602, A3702, A3802, A3902, A4002, A4102, A4202, A4302

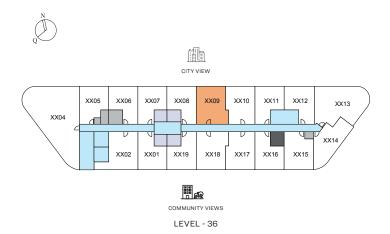
TYPE D (with powder room, study room + balcony)

TOTAL SALEABLE AREA

SUITE = 618.6 SQ.FT. BALCONY = 54.36 SQ.FT. TOTAL = 672.96 SQ.FT.







List of unit numbers with this unit plan:

VIEWS

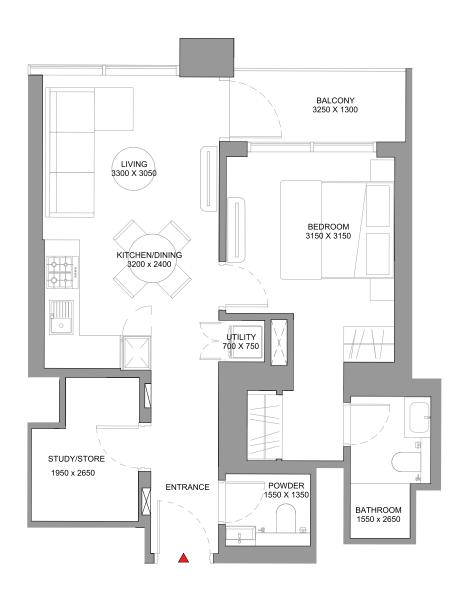
City View

A2709, A2809, A2909, A3009, A3109, A3209, A3309, A3409, A3509, A3609, A3709, A3809, A3909, A4009, A4109, A4209, A4309, A4109, A4209, A4209,

TYPE D (with powder room, study room + balcony)

TOTAL SALEABLE AREA

SUITE = 618.6 SQ.FT. BALCONY = 54.36 SQ.FT. TOTAL = 672.96 SQ.FT.





List of unit numbers with this unit plan:

VIEWS

City View

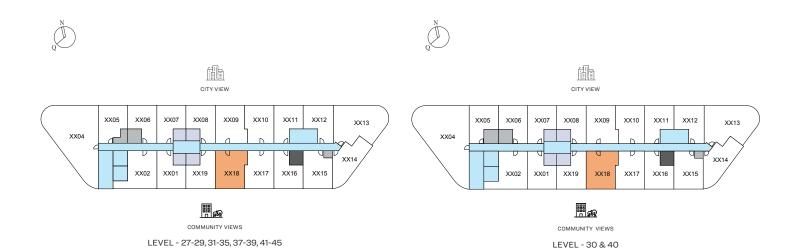
A2709, A2809, A2909, A3009, A3109, A3209, A3309, A3409, A3509, A3609, A3709, A3809, A3909, A4009, A4109, A4209, A4309

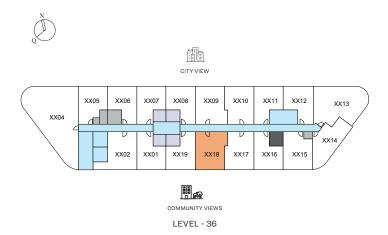
TYPE D - VARIANT 1 (powder room, study room + balcony)

TOTAL SALEABLE AREA

SUITE = 618.6 SQ.FT. BALCONY = 54.36 SQ.FT. TOTAL = 672.96 SQ.FT.

UNIT





List of unit numbers with this unit plan:

VIEWS

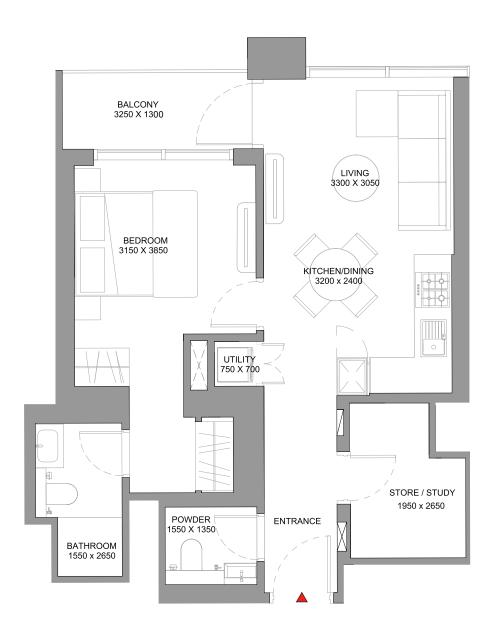
Community View

A2718, A2818, A2918, A3018, A3118, A3218, A3318, A3418, A3518, A3618, A3718, A3818, A3918, A4018, A4118, A4218, A4318

TYPE D - VARIANT 1 (powder room, study room + balcony)

TOTAL SALEABLE AREA

SUITE = 618.6 SQ.FT. BALCONY = 54.36 SQ.FT. TOTAL = 672.96 SQ.FT.





List of unit numbers with this unit plan:

VIEWS

Community View

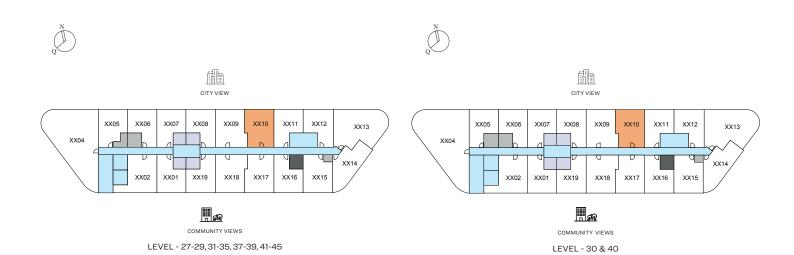
A2718, A2818, A2918, A3018, A3118, A3218, A3318, A3418, A3518, A3618, A3718, A3818, A3918, A4018, A4118, A4218, A4318

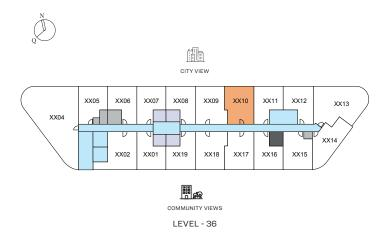
TYPE E (study room + balcony)

TOTAL SALEABLE AREA

SUITE = 583.19 SQ.FT. BALCONY = 54.36 SQ.FT. TOTAL = 637.55 SQ.FT.







List of unit numbers with this unit plan:

VIEWS

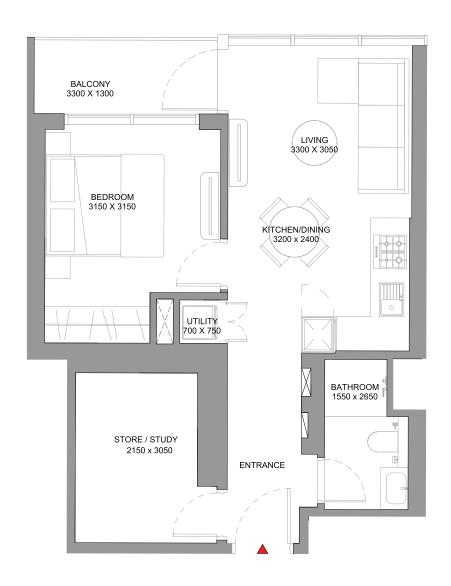
City View

A2710, A2810, A2910, A3010, A3110, A3210, A3310, A3410, A3510, A3610, A3710, A3810, A3910, A4010, A4110, A4210, A4310

TYPE E (study room + balcony)

TOTAL SALEABLE AREA

SUITE = 583.19 SQ.FT. BALCONY = 54.36 SQ.FT. TOTAL = 637.55 SQ.FT.





List of unit numbers with this unit plan:

VIEWS

City View

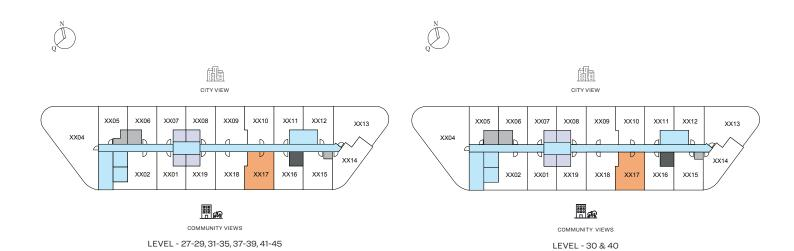
A2710, A2810, A2910, A3010, A3110, A3210, A3310, A3410, A3510, A3610, A3710, A3810, A3910, A4010, A4110, A4210, A4310, A3610, A3610,

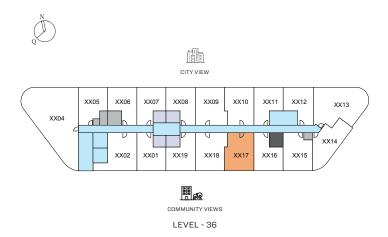
TYPE E - VARIANT 1 (study room + balcony)

TOTAL SALEABLE AREA

SUITE = 583.08 SQ.FT. BALCONY = 54.36 SQ.FT. TOTAL = 637.44 SQ.FT.

UNIT





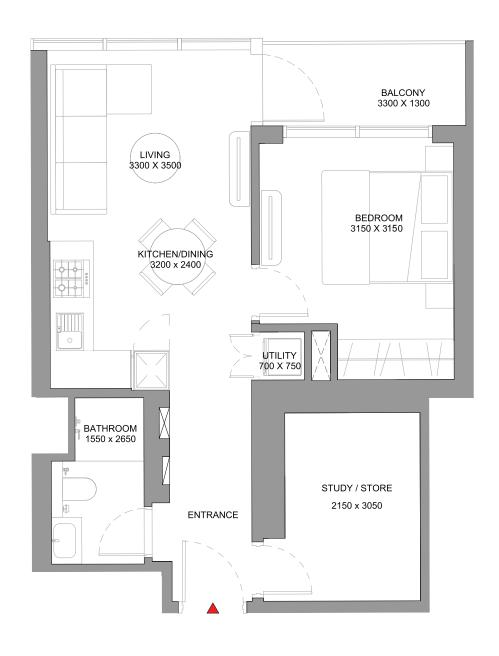
List of unit numbers with this unit plan:

VIEWS

Community View

A2717, A2817, A2917, A3017, A3117, A3217, A3317, A3417, A3517, A3617, A3717, A3817, A3917, A4017, A4117, A4217, A4317

TYPE E - VARIANT 1 (study room + balcony)





List of unit numbers with this unit plan:

VIEWS

Community View

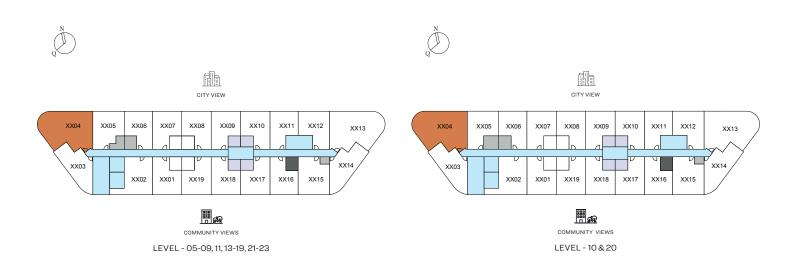
A2717, A2817, A2917, A3017, A3117, A3217, A3317, A3417, A3517, A3617, A3717, A3817, A3917, A4017, A4117, A4217, A4317

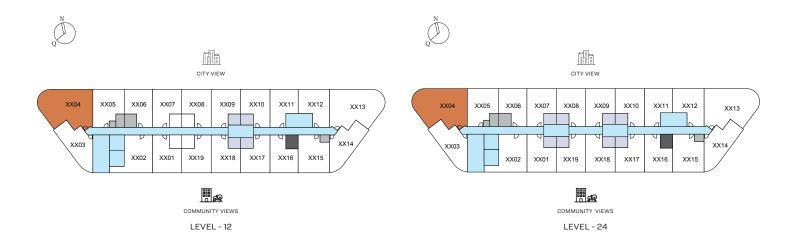
TYPE A (with shared powder room + balcony)

TOTAL SALEABLE AREA

SUITE = 899.65 SQ.FT. BALCONY = 224.75 SQ.FT. TOTAL = 1124.4 SQ.FT.







List of unit numbers with this unit plan:

VIEWS

Community View A504, A604, A704, A804, A904

Sports City, City View (180 degree views)

A1004, A1104, A1204, A1304, A1404, A1504, A1604, A1704, A1804, A1904, A2004, A2104, A2204, A2304, A2404

TYPE A (with shared powder room + balcony)

TOTAL SALEABLE AREA

SUITE = 899.65 SQ.FT. BALCONY = 224.75 SQ.FT. TOTAL = 1124.4 SQ.FT.



List of unit numbers with this unit plan:

VIEWS

Community View A504, A604, A704, A804, A904

Sports City, City View (180 degree views)

A1004, A1104, A1204, A1304, A1404, A1504, A1604, A1704, A1804, A1904, A2004, A2104, A2204, A2304, A2404

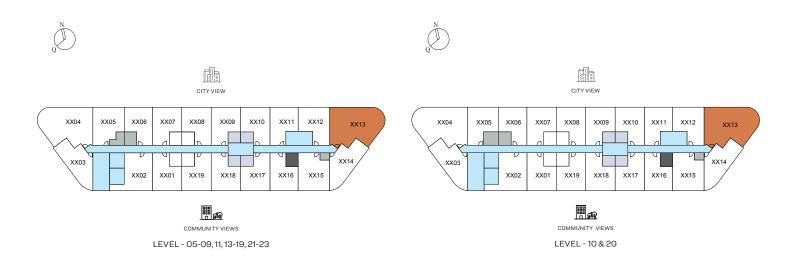
Q C

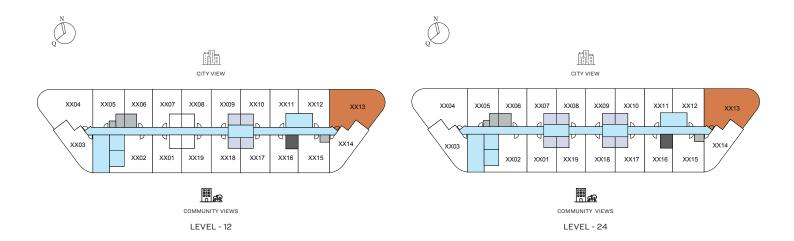
TYPE A - VARIANT 1 (with shared powder room + balcony)

TOTAL SALEABLE AREA

SUITE = 900.19 SQ.FT. BALCONY = 225.07 SQ.FT. TOTAL = 1125.26 SQ.FT.

UNIT





List of unit numbers with this unit plan:

VIEWS

Community View, Amenity View A513, A613, A713, A813, A913

Villa Community, City View, Community View, Amenity View
A1013, A1113, A1213, A1313, A1413, A1513, A1613, A1713, A1813, A1913, A2013, A2113, A2213, A2313, A2413

Villa Community, City View, Community View

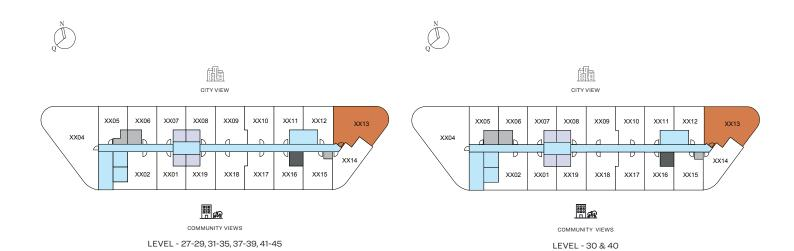
A2713, A2813, A2913, A3013, A3113, A3213, A3313, A3413, A3513, A3613, A3713, A3813, A3913, A4013, A4113, A4213, A4313

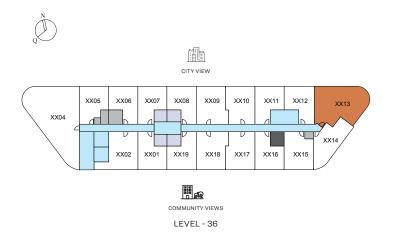
TYPE A - VARIANT 1 (with shared powder room + balcony)

TOTAL SALEABLE AREA

SUITE = 900.19 SQ.FT. BALCONY = 225.07 SQ.FT. TOTAL = 1125.26 SQ.FT.

UNIT





List of unit numbers with this unit plan:

VIEWS

Community View, Amenity View A513, A613, A713, A813, A913

Villa Community, City View, Community View, Amenity View
A1013, A1113, A1213, A1313, A1413, A1513, A1613, A1713, A1813, A1913, A2013, A2113, A2213, A2313, A2413

Villa Community, City View, Community View

A2713, A2813, A2913, A3013, A3113, A3213, A3313, A3413, A3513, A3613, A3713, A3813, A3913, A4013, A4113, A4213, A4313

TYPE A - VARIANT 1 (with shared powder room + balcony)

TOTAL SALEABLE AREA

SUITE = 900.19 SQ.FT. BALCONY = 225.07 SQ.FT. TOTAL = 1125.26 SQ.FT.



List of unit numbers with this unit plan:

VIEWS

Community View, Amenity View A513, A613, A713, A813, A913

Villa Community, City View, Community View, Amenity View
A1013, A1113, A1213, A1313, A1413, A1513, A1613, A1713, A1813, A1913, A2013, A2113, A2213, A2313, A2413

Villa Community, City View, Community View

A2713, A2813, A2913, A3013, A3113, A3213, A3313, A3413, A3513, A3613, A3713, A3813, A3913, A4013, A4113, A4213, A4313

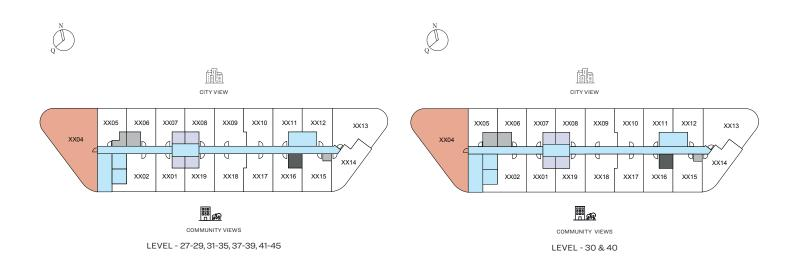


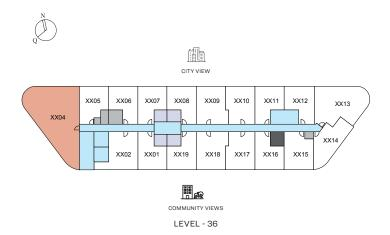
TYPE A (with powder room, maid room + balcony)

TOTAL SALEABLE AREA

SUITE = 1599.62 SQ.FT. BALCONY = 289.23 SQ.FT. TOTAL = 1888.85 SQ.FT.

UNIT





List of unit numbers with this unit plan:

VIEWS

Sports City, City View, Community View (180 degree views)
A2704, A2804, A2904, A3004, A3104, A3204, A3304, A3404, A3504, A3604, A3704, A3804, A3904, A4004, A4104, A4204, A4304

TYPE A (with powder room, maid room + balcony)

TOTAL SALEABLE AREA

SUITE = 1599.62 SQ.FT. BALCONY = 289.23 SQ.FT. TOTAL = 1888.85 SQ.FT.





List of unit numbers with this unit plan:

VIEWS

Sports City, City View, Community View (180 degree views)
A2704, A2804, A2904, A3004, A3104, A3204, A3304, A3404, A3504, A3604, A3704, A3804, A3904, A4004, A4104, A4204, A4304