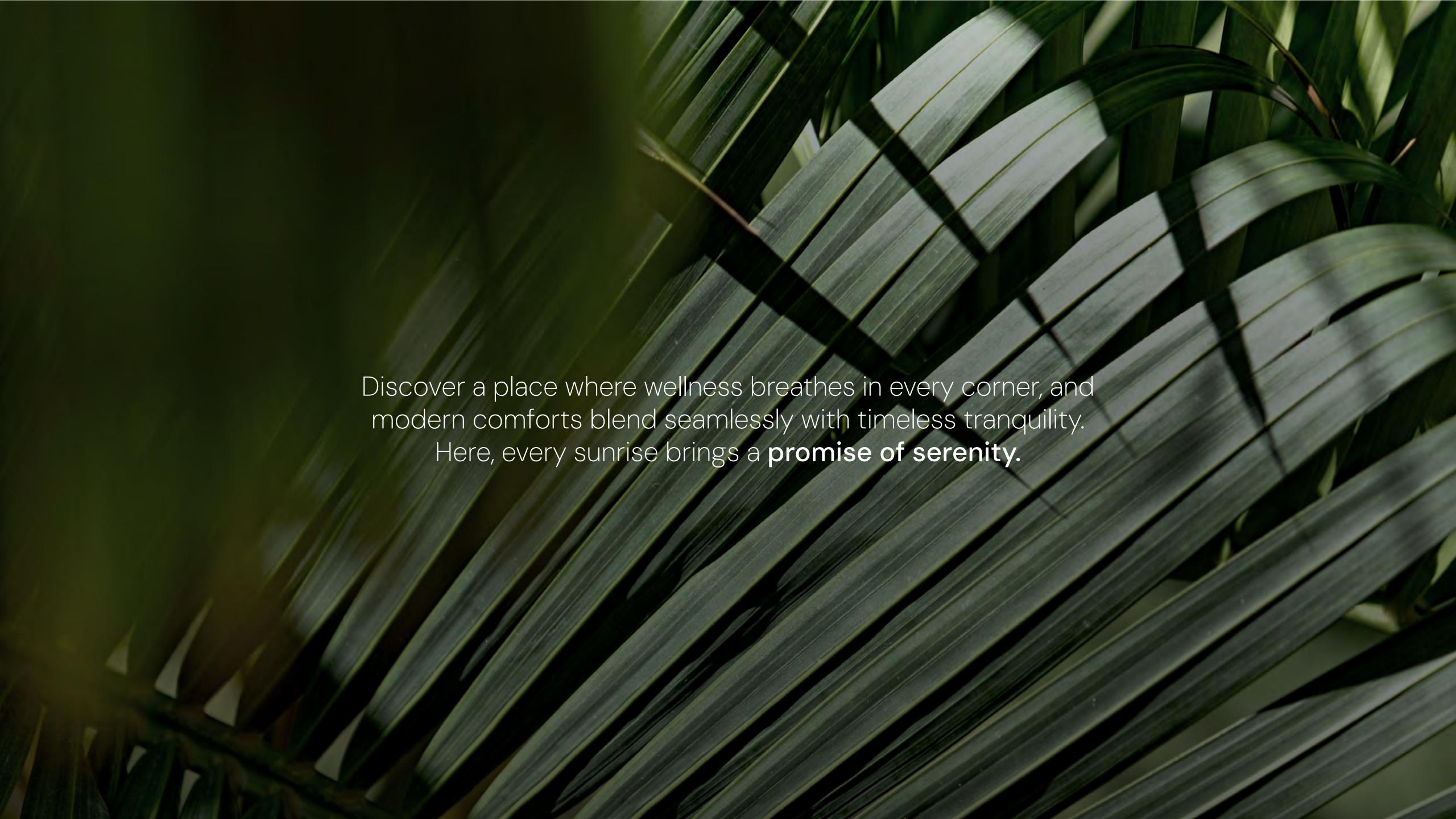

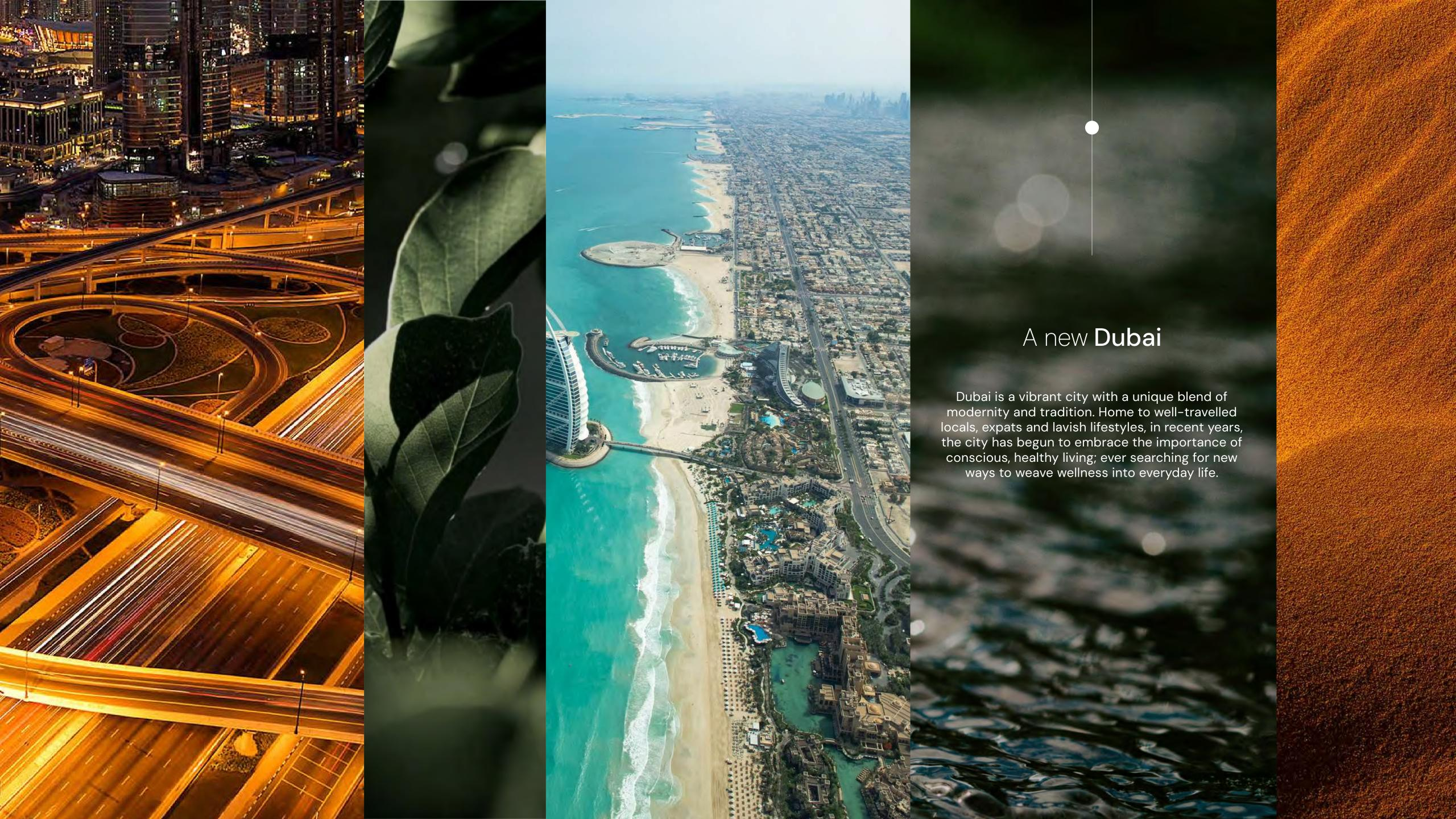
Verdes BY HAVEN











Introducing Verdes Apartment living in Dubai's first wellness-inspired community BY HAVEN
















See yourself in harmony with nature

Verdes by Haven looks after the wellbeing of the environment

too. Carefully considered sustainability measures will help to reduce your utility bills, and contribute towards a greener,

earth-friendly living experience.

Sustainability features:

Human-centric community design

Energy and water efficiency

Optimised HVAC system

Natural lighting

Generous green spaces

Native landscaping

Easy accessibility to services

Public transport

Shaded walkways & bikeways

EV charging facilities

Enhanced air quality

Photovoltaic systems

Water conservation

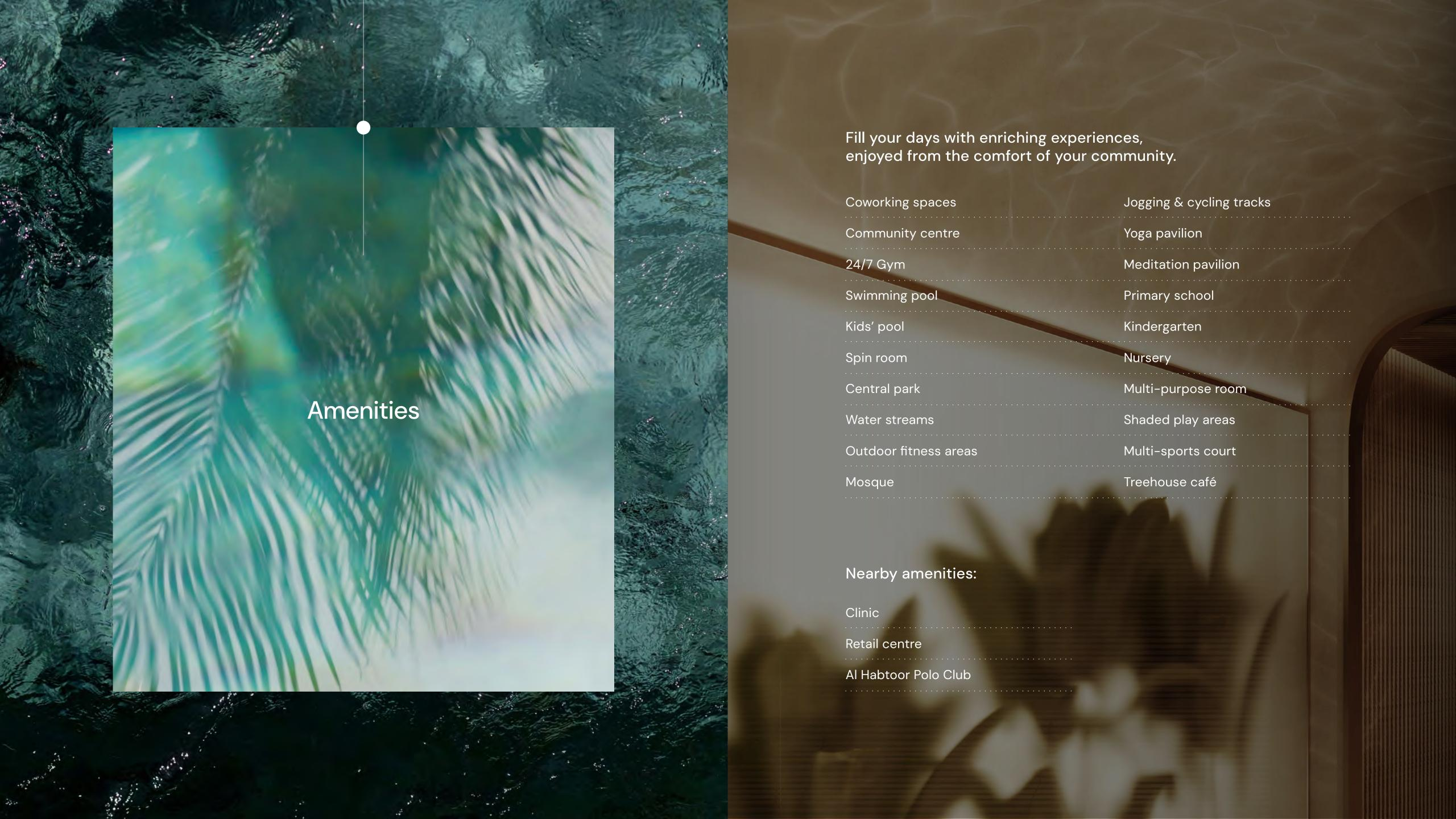
Smart waste systems

Local materials

Sustainable construction

3-star WELL certification

Gold LEED certification



















Services

Spa room facilities	Car wash
Free Yoga & Pilates	Car rental bookings
Cooking classes	Car mechanic transportation
Home maintenance	Move-in assistance
24/7 Housekeeping	Babysitting service
Lifestyle concierge	Nursing care
Travel concierge	



















1-BEDROOM

Average GFA (excluding balcony) 730sqft / 67sqm



2 BEDROOM (MIDDLE UNIT)

Average GFA (excluding balcony) 1,259sqft / 117sqm



2-BEDROOM (CORNER UNIT)

Average GFA (excluding balcony) 1,485sqft / 138sqm



2 BEDROOM DUPLEX TYPE 1

Average GFA (excluding balcony) 1,485sqft / 138sqm





LOWER LEVEL UPPER LEVEL

2 BEDROOM DUPLEX TYPE 2

Average GFA (excluding balcony) 1,582sqft / 147sqm



LOWER LEVEL

BALCONY

MASTER BEDROOM
3.7 X 4.5 m

BEDROOM
3.7 X 4.4 m

WALK-IN CLOSET
1.9 X 2.8 m

BEDROOM
3.7 X 4.4 m

WALK-IN CLOSET
1.6 X 2.7 m

2.3 X 2.7 m

UPPER LEVEL

2 BEDROOM DUPLEX TYPE 3

Average GFA (excluding balcony) 1,690sqft / 157sqm





LOWER LEVEL UPPER LEVEL

3 BEDROOM WITH KIDS PLAY AREA

Average GFA (excluding balcony) 1,625sqft / 151sqm



3-BEDROOM + MAID

Average GFA (excluding balcony) 1,625sqft / 151sqm





Finishes: light scheme



GENERAL WALLS
Paint




GENERAL CEILING
Paint



KITCHEN/BATHROOM JOINERY, LIVING ROOM SLATS AND MAIN DOOR Laminate



INTERIOR DOORS AND WARDROBE Lacquer



SANITARYWARE, IRONMONGERY AND JOINERY Metal



SANITARY WARE MATT WHITE



GENERAL FLOOR
Porcelain Tile




SOLID LAMINATE



BATHROOM FLOOR AND WALLS
Porcelain Tile



SHOWER ACCENT WALL
Porcelain Tile



KITCHEN BACKSPLASH



KITCHEN COUNTERTOP,
BACKSPLASH AND BATHROOM VANITY
Reconsituted Stone


Finishes: dark scheme



GENERAL WALLS
Paint



GENERAL CEILING
Paint



KITCHEN/BATHROOM JOINERY, LIVING ROOM SLATS AND MAIN DOOR Laminate



INTERIOR DOORS AND
WARDROBE
Lacquer



SANITARYWARE, IRONMONGERY AND JOINERY Metal



SANITARY WARE MATT WHITE




GENERAL FLOOR
Porcelain Tile



SOLID LAMINATE



BATHROOM FLOOR AND WALLS
Porcelain Tile



SHOWER ACCENT WALL
Porcelain Tile



KITCHEN BACKSPLASH



KITCHEN COUNTERTOP,
BACKSPLASH AND BATHROOM VANITY
Reconsituted Stone



