### FLOOR PLANS

# Greenway

EMAAR SOUTH



### CLASSIC

### EMAAR SOUTH

### Classic 4 BEDROOM

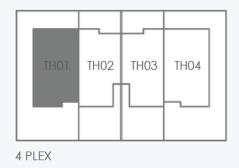
UNIT	TOTAL AREA	
4 PLEX - TH01	3,513.01 SQFT	326.37 SQM

SUITE AREA	2,758.90 SQFT	256.31 SQM
GARAGE AREA	409.67 SQFT	38.06 SQM
BALCONY/TERRACE AREA	344.44 SQFT	32.00 SQM





#### **KEY PLAN**



### **GROUND FLOOR**

FIRST FLOOR

FLOOR PLAN 1. All dimensions are in imperial and metric, and measured from finish to finish excluding construction tolerances. 2. All materials, dimensions, and drawings are approximate only. 3. Information is subject to change without notice, at developer's absolute discretion. 4. Actual area may vary from the stated area. 5. Drawings not to scale. 6. All images used are for illustrative purposes only and do not represent the actual size, features, specifications, fittings, and furnishings. 7. The developer reserves the right to make revisions / alterations, at it's absolute discretion, without any liability whatsoever.





### EMAAR SOUTH

### Classic 3 BEDROOM

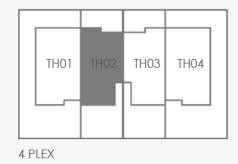
UNIT	TOTAL AREA	
4 PLEX - TH02	3,071.37 SQFT	285.34 SQM

SUITE AREA	2,403.36 SQFT	223.28 SQM
GARAGE AREA	382.23 SQFT	35.51 SQM
BALCONY/TERRACE AREA	285.79 SQFT	26.55 SQM





### **KEY PLAN**



### GROUND FLOOR

FIRST FLOOR

FLOOR PLAN 1. All dimensions are in imperial and metric, and measured from finish to finish excluding construction tolerances. 2. All materials, dimensions, and drawings are approximate only. 3. Information is subject to change without notice, at developer's absolute discretion. 4. Actual area may vary from the stated area. 5. Drawings not to scale. 6. All images used are for illustrative purposes only and do not represent the actual size, features, specifications, fittings, and furnishings. 7. The developer reserves the right to make revisions / alterations, at it's absolute discretion, without any liability whatsoever.





### EMAAR SOUTH

### Classic 3 BEDROOM

MIRRORED

UNIT TOT		AL AREA	
4 PLEX - TH03	3,071.37 SQFT	285.34 SQM	

SUITE AREA	2,403.36 SQFT	223.28 SQM
GARAGE AREA	382.23 SQFT	35.51 SQM
BALCONY/TERRACE AREA	285.79 SQFT	26.55 SQM





### **KEY PLAN**



GROUND FLOOR

FIRST FLOOR

FLOOR PLAN 1. All dimensions are in imperial and metric, and measured from finish to finish excluding construction tolerances. 2. All materials, dimensions, and drawings are approximate only. 3. Information is subject to change without notice, at developer's absolute discretion. 4. Actual area may vary from the stated area. 5. Drawings not to scale. 6. All images used are for illustrative purposes only and do not represent the actual size, features, specifications, fittings, and furnishings. 7. The developer reserves the right to make revisions / alterations, at it's absolute discretion, without any liability whatsoever.



### SECOND FLOOR

\_\_\_\_\_





### EMAAR SOUTH

Classic 4 BEDROOM

MIRRORED	
	TOTAL AREA

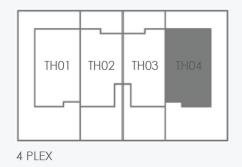
UNIT	TOTAL AREA	
4 PLEX - TH04	3,513.01 SQFT	326.37 SQM

SUITE AREA	2,758.90 SQFT	256.31 SQM
GARAGE AREA	409.67 SQFT	38.06 SQM
BALCONY/TERRACE AREA	344.44 SQFT	32.00 SQM





### **KEY PLAN**



### GROUND FLOOR

FIRST FLOOR

FLOOR PLAN 1. All dimensions are in imperial and metric, and measured from finish to finish excluding construction tolerances. 2. All materials, dimensions, and drawings are approximate only. 3. Information is subject to change without notice, at developer's absolute discretion. 4. Actual area may vary from the stated area. 5. Drawings not to scale. 6. All images used are for illustrative purposes only and do not represent the actual size, features, specifications, fittings, and furnishings. 7. The developer reserves the right to make revisions / alterations, at it's absolute discretion, without any liability whatsoever.





### FLOOR PLANS

# Greenway

EMAAR SOUTH



### MODERN



### EMAAR SOUTH

### Modern

### 4 BEDROOM

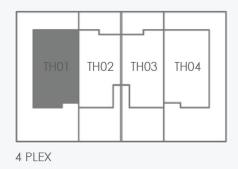
4 PLEX - TH01	TOTAL AREA	
	3,512.05 SQFT	326.28 SQM

SUITE AREA	2,757.60 SQFT	256.19 SQM
GARAGE AREA	410.21 SQFT	38.11 SQM
BALCONY/TERRACE AREA	344.22 SQFT	31.98 SQM





#### **KEY PLAN**



### **GROUND FLOOR**

FIRST FLOOR

FLOOR PLAN 1. All dimensions are in imperial and metric, and measured from finish to finish excluding construction tolerances. 2. All materials, dimensions, and drawings are approximate only. 3. Information is subject to change without notice, at developer's absolute discretion. 4. Actual area may vary from the stated area. 5. Drawings not to scale. 6. All images used are for illustrative purposes only and do not represent the actual size, features, specifications, fittings, and furnishings. 7. The developer reserves the right to make revisions / alterations, at it's absolute discretion, without any liability whatsoever.





### EMAAR SOUTH

### Modern

### 3 BEDROOM

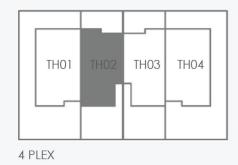
UNIT	TOTAL	AREA
4 PLEX - TH02	3,092.90 SQFT	287.34 SQM

SUITE AREA	2,401.10 SQFT	223.07 SQM
GARAGE AREA	382.87 SQFT	35.57 SQM
BALCONY/TERRACE AREA	308.92 SQFT	28.70 SQM





### **KEY PLAN**



### GROUND FLOOR

FIRST FLOOR

FLOOR PLAN 1. All dimensions are in imperial and metric, and measured from finish to finish excluding construction tolerances. 2. All materials, dimensions, and drawings are approximate only. 3. Information is subject to change without notice, at developer's absolute discretion. 4. Actual area may vary from the stated area. 5. Drawings not to scale. 6. All images used are for illustrative purposes only and do not represent the actual size, features, specifications, fittings, and furnishings. 7. The developer reserves the right to make revisions / alterations, at it's absolute discretion, without any liability whatsoever.





### EMAAR SOUTH

#### Modern

3 BEDROOM

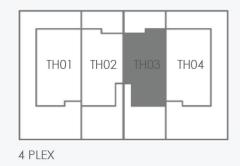
TOTAL AREA	
2.90 SQFT	287.34 SQM
2	92.90 SQFT

SUITE AREA	2,401.10 SQFT	223.07 SQM
GARAGE AREA	382.87 SQFT	35.57 SQM
BALCONY/TERRACE AREA	308.92 SQFT	28.70 SQM





#### **KEY PLAN**



GROUND FLOOR

FIRST FLOOR

FLOOR PLAN 1. All dimensions are in imperial and metric, and measured from finish to finish excluding construction tolerances. 2. All materials, dimensions, and drawings are approximate only. 3. Information is subject to change without notice, at developer's absolute discretion. 4. Actual area may vary from the stated area. 5. Drawings not to scale. 6. All images used are for illustrative purposes only and do not represent the actual size, features, specifications, fittings, and furnishings. 7. The developer reserves the right to make revisions / alterations, at it's absolute discretion, without any liability whatsoever.







### EMAAR SOUTH

Modern

4 BEDROOM

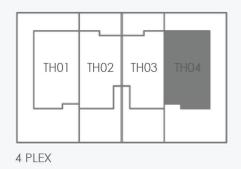
TOTAL AREA	
12.05 SQFT	326.28 SQM
	12.05 SQFT

SUITE AREA	2,757.60 SQFT	256.19 SQM
GARAGE AREA	410.21 SQFT	38.11 SQM
BALCONY/TERRACE AREA	344.22 SQFT	31.98 SQM





### **KEY PLAN**



**GROUND FLOOR** 

FIRST FLOOR

FLOOR PLAN 1. All dimensions are in imperial and metric, and measured from finish to finish excluding construction tolerances. 2. All materials, dimensions, and drawings are approximate only. 3. Information is subject to change without notice, at developer's absolute discretion. 4. Actual area may vary from the stated area. 5. Drawings not to scale. 6. All images used are for illustrative purposes only and do not represent the actual size, features, specifications, fittings, and furnishings. 7. The developer reserves the right to make revisions / alterations, at it's absolute discretion, without any liability whatsoever.



