





APARTMENT TYPE A1

LEVELS:GR









	BALCONY 8.41X3.55
⊕ BEDROOM	IVING 0X5.10
3.60X4.30 BATHROOM 1.80X2.60 LAUN. 1.40X0.80	DINING KITCHEN 3.00X2.60

	UNIT No.	SUITE	AREA	BALCON	IY AREA	TOTAL AREA		
	G01	SQM SQFT		SQM	SQFT	SQM	SQFT	
		60.45	650.68	30.92 332.82		91.37	983.50	



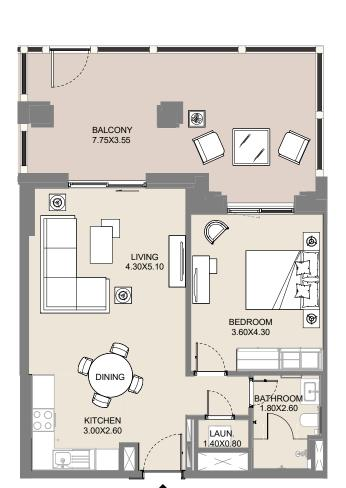
APARTMENT TYPE A1

LEVELS:GR









UNIT No.	SUITE	SUITE AREA		IY AREA	TOTAL AREA		
G02	SQM	SQFT	SQM	SQFT	SQM	SQFT	
GUZ	61.09	657.57	30.42	327.44	91.51	985.01	

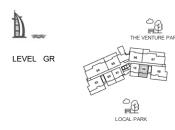


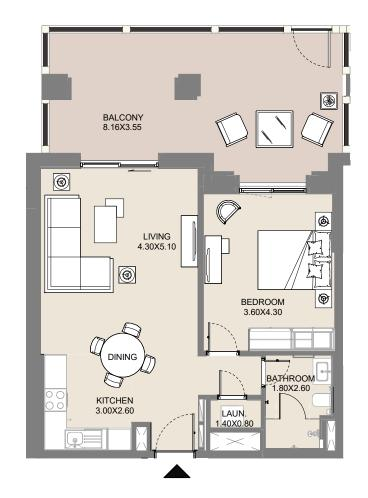
Lamaa

1 BEDROOM

APARTMENT TYPE A1 LEVELS:GR







	UNIT No.	SUITE	AREA	BALCON	IY AREA	TOTAL AREA	
	G09	SQM	SQFT	SQM	SQFT	SQM	SQFT
		61.24	659.18	30.97	333.36	92.21	992.54

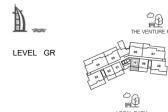


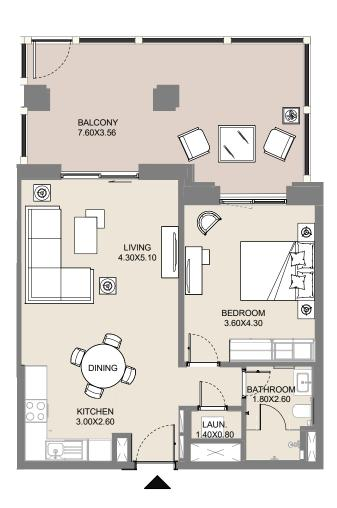


APARTMENT TYPE A1

LEVELS:GR







	UNIT No.	SUITE	AREA	BALCON	IY AREA	TOTAL AREA		
	G10	SQM	SQFT	SQM	SQFT	SQM	SQFT	
l	310	60.31	649.17	29.25	314.84	89.56	964.02	



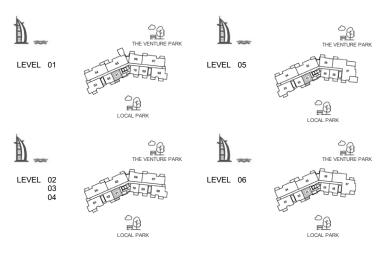
Lamaa

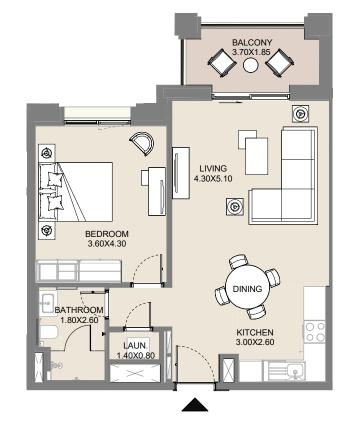
1 BEDROOM

APARTMENT TYPE A1

LEVELS:1,2,3,4,5,6







UNIT No.	SUITE AREA		BALCON	IY AREA	TOTAL AREA			
404 204 204	SQM	SQFT	SQM	SQFT		SQM	SQFT	
101-201-301 401-501-601	60.45	650.68	7.45	80.19	Min.	67.90	730.87	
	60.46	650.79	7.96	85.68	Max.	68.42	736.47	



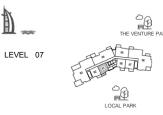


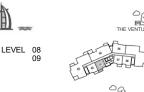


APARTMENT TYPE A1

LEVELS:7,8,9









	UNIT No.	SUITE AREA		BALCONY AREA		TOTAL AREA		
		SQM	SQFT	SQM	SQFT		SQM	SQFT
	701-801-901	60.46	650.79	7.84	84.39	Min.	68.30	735.18
		60.45	650.68	7.86	84.60	Max.	68.31	735.28

|III| MERAAS

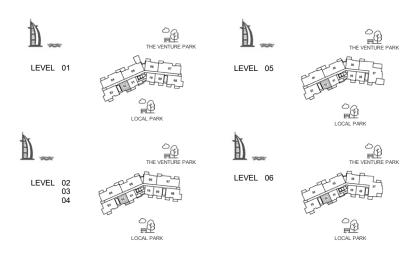
Lamaa

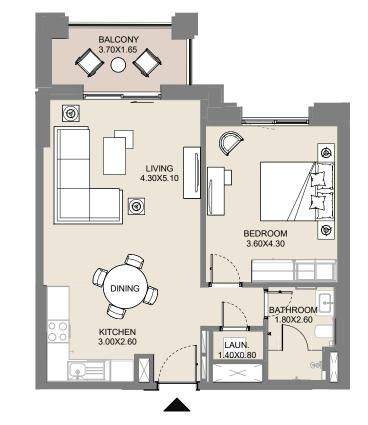
1 BEDROOM

APARTMENT TYPE A1

LEVELS:1,2,3,4,5,6







UNIT No.	SUITE AREA		BALCON	IY AREA	TOTAL AREA			
102-202-302 402-502-602	SQM	SQFT	SQM	SQFT		SQM	SQFT	
	61.07	657.35	7.42	79.87	Min.	68.49	737.22	
	61.07	657.35	7.94	85.47	Max.	69.01	742.82	













BEDROOM

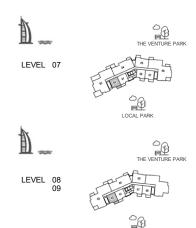
3.60X4.30

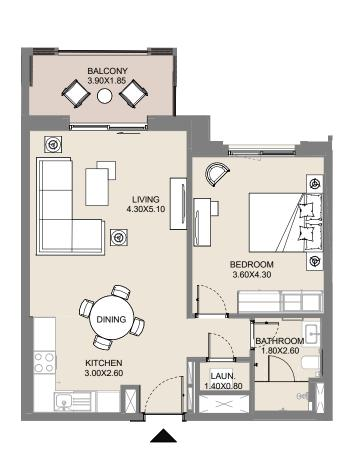


APARTMENT TYPE A1

LEVELS:7,8,9







UNIT No.	SUITE	AREA	BALCONY AREA		TOTAL AREA		
	SQM	SQFT	SQM	SQFT		SQM	SQFT
702-802-902	61.05	657.14	7.84	84.39	Min.	68.89	741.53
	61.07	657.35	7.85	84.50	Max.	68.92	741.85

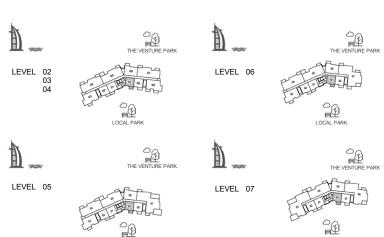


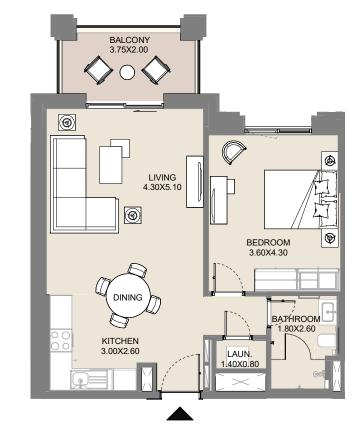
1 BEDROOM

APARTMENT TYPE A1

LEVELS:2,3,4,5,6,7









UNIT No.	SUITE	AREA	BALCON	IY AREA	TOTAL AREA		
210-310-410 509-609-708	SQM	SQFT	SQM SQFT		SQM	SQFT	
	60.31	649.21	8.19	88.11	68.50	737.32	

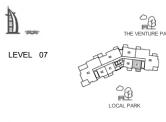


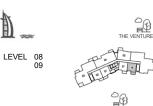


APARTMENT TYPE A1

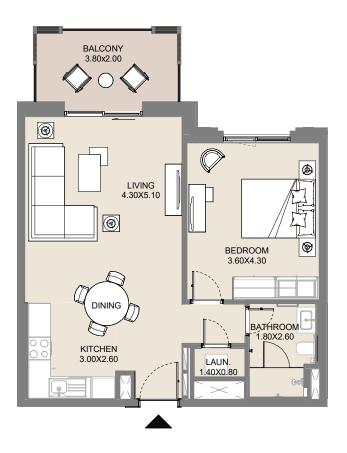
LEVELS:7,8,9











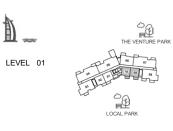
UNIT No.	SUITE AREA		BALCONY AREA		TOTAL AREA		
	SQM	SQFT	SQM	SQFT		SQM	SQFT
707-806-906	61.15	658.21	8.39	90.31	Min.	69.54	748.52
	61.24	659.18	8.39	90.31	Max.	69.63	749.49

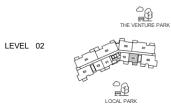


APARTMENT TYPE A1

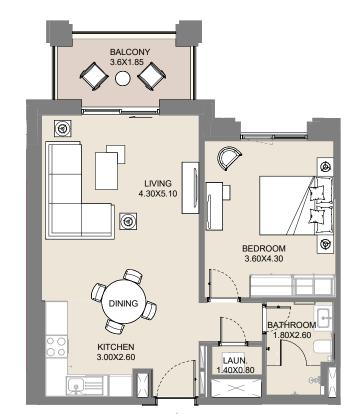
LEVELS:1,2





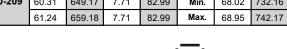






UNIT No.	SUITE AREA		BALCONY AREA		TOTAL AREA		
	SQM	SQFT	SQM	SQFT		SQM	SQFT
109-110-209	60.31	649.17	7.71	82.99	Min.	68.02	732.16
	61.24	659.18	7.71	82.99	Max.	68.95	742.17

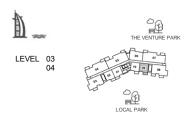




APARTMENT TYPE A1

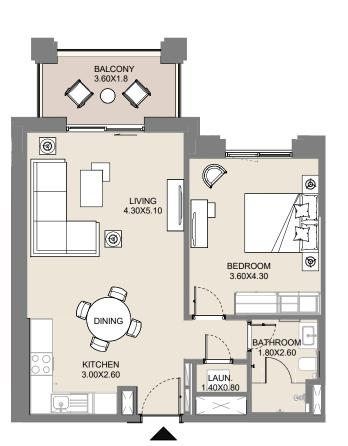
LEVELS:3,4,5,6











UNIT No.	SUITE	AREA	BALCON	IY AREA	TOTAL AREA		
309-409-508-608	SQM	SQFT	SQM	SQFT	SQM	SQFT	
309-409-306-606	61.24	659.18	8.19	88.16	69.43	747.34	



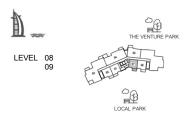
Lamaa

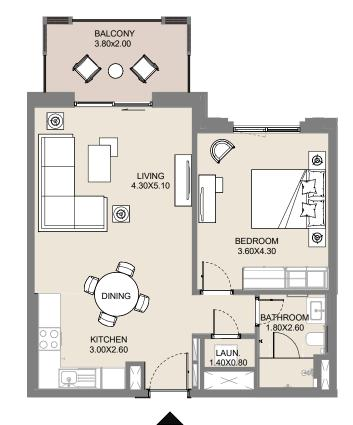
1 BEDROOM

APARTMENT TYPE A1

LEVELS:8,9







UNIT No.	SUITE AREA		BALCON	IY AREA	T	ΕA	
	SQM	SQFT	SQM	SQFT		SQM	SQFT
807-907	60.31	649.17	8.39	90.31	Min.	68.70	739.48
	60.45	650.68	8.39	90.31	Max.	68.84	740.99

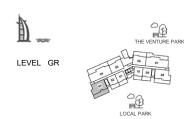


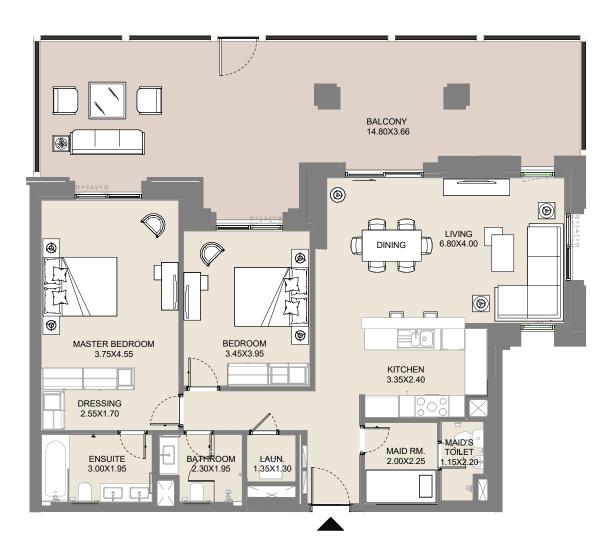




APARTMENT TYPE B1 LEVELS:GR







UNIT No.	SUITE	AREA	BALCON	IY AREA	TOTAL AREA		
G03	SQM	SQFT	SQM	SQFT	SQM	SQFT	
	111.86	1204.05	58.43	628.94	170.29	1832.99	

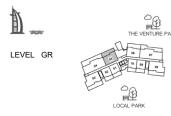


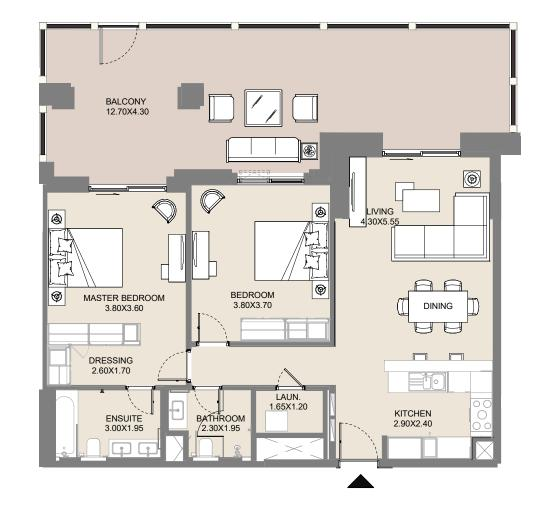
Lamaa

2 BEDROOM

APARTMENT TYPE A7 LEVELS:GR







UNIT No.	SUITE	AREA	BALCON	IY AREA	TOTAL AREA		
G05	SQM	SQFT	SQM	SQFT	SQM	SQFT	
G03	94.85	1020.96	48.02	516.88	142.87	1537.84	

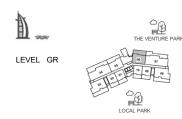


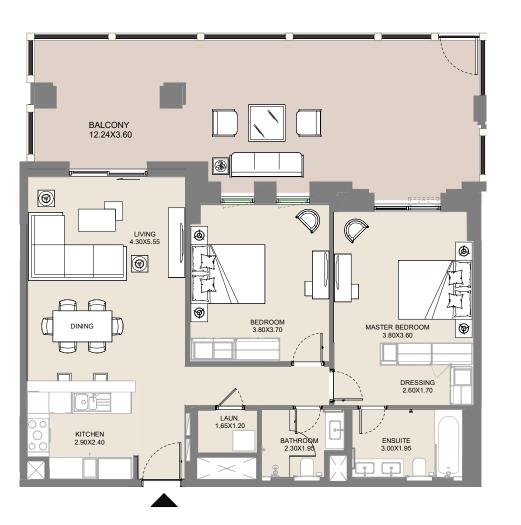


APARTMENT TYPE A1

LEVELS:GR







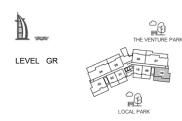
	UNIT No.	SUITE	AREA	BALCON	IY AREA	TOTAL AREA		
	G06	SQM	SQFT	SQM	SQFT	SQM	SQFT	
l	G06	95.26	1025.37	49.47	532.49	144.73	1557.86	

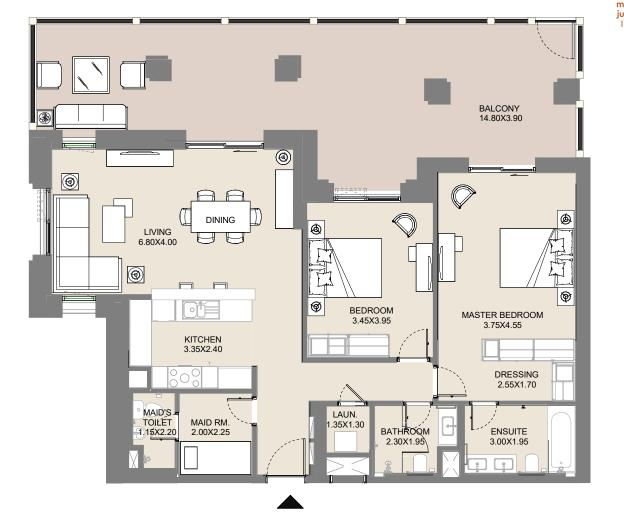


2 BEDROOM

APARTMENT TYPE B2 LEVELS:GR







UNIT No.	SUITE	AREA	BALCON	IY AREA	TOTAL AREA		
G08	SQM	SQFT	SQM	SQFT	SQM	SQFT	
	111.52	1200.39	54.42	585.77	165.94	1786.16	

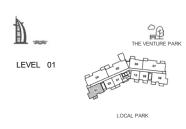


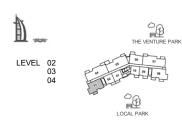


APARTMENT TYPE B1

LEVELS:1,2,3,4

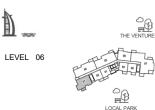








UNIT No.	SUITE AREA		BALCONY AREA		TOTAL AREA		ΕA
400.000	SQM	SQFT	SQM	SQFT		SQM	SQFT
103-203 303-403	111.90	1204.48	7.59	81.70	Min.	119.49	1286.18
	111.92	1204.67	8.06	86.76	Max.	119.98	1291.43

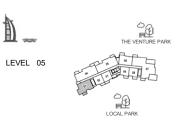


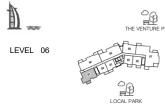
2 BEDROOM

APARTMENT TYPE B1

LEVELS:5,6









UNIT No.	SUITE AREA		BALCON	IY AREA	TOTAL AREA		
503-603	SQM	SQFT	SQM	SQFT	SQM	SQFT	
	111.91	1204.59	8.25	88.80	120.16	1293.39	

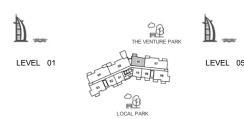




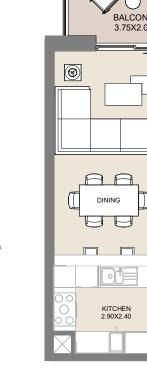
APARTMENT TYPE A1

LEVELS:1,2,3,4,5,6











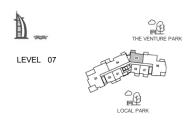
UNIT No.	SUITE AREA		BALCONY AREA		TOTAL ARE		ĒΑ
	SQM	SQFT	SQM	SQFT		SQM	SQFT
106-206-306 406-506-606	95.27	1025.48	7.71	82.99	Min.	102.98	1108.47
	95.27	1025.48	8.18	88.05	Max.	103.45	1113.53

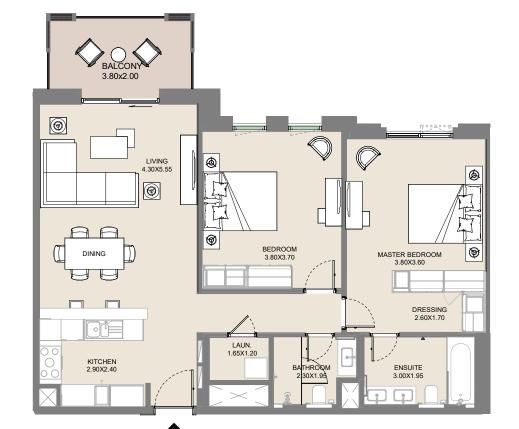


APARTMENT TYPE A1

LEVELS:7







	UNIT No.	SUITE AREA		BALCONY AREA		TOTAL AREA	
	705	SQM	SQFT	r SQM SQFT		SQM	SQFT
		95.23	1025.05	8.38	90.20	103.61	1115.25



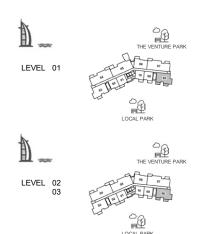
Lamaa



APARTMENT TYPE B2

LEVELS:1,2,3







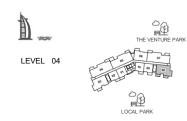
UNIT No.	SUITE AREA		BALCON	IY AREA	TOTAL AREA		
	SQM	SQFT	SQM	SQFT		SQM	SQFT
108-208-308	111.52	1200.39	15.57	167.59	Min.	127.09	1367.99
	111.53	1200.50	16.05	172.76	Max.	127.58	1373.26

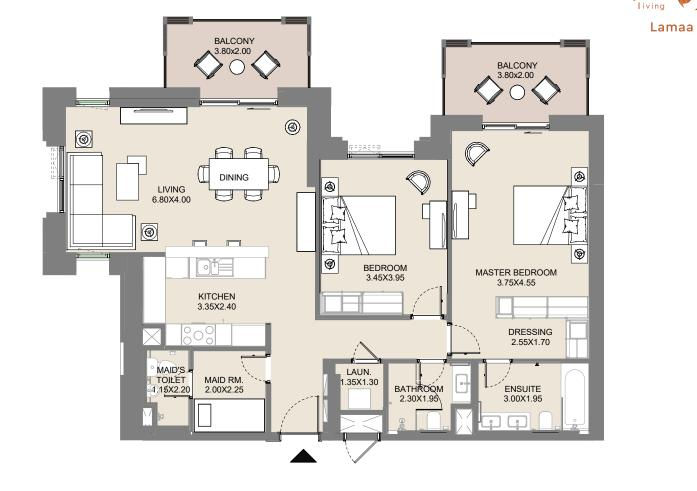


APARTMENT TYPE B2

LEVELS:4







UNIT No.	SUITE	AREA	BALCON	IY AREA	TOTAL AREA	
408	SQM	SQFT	SQM	SQFT	SQM	SQFT
	111.81	1203.53	16.42	176.85	128.24	1380.38

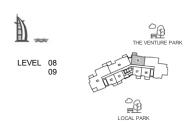




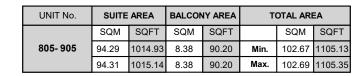
APARTMENT TYPE A1

LEVELS:8,9











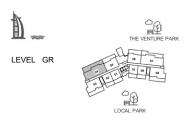
3 BEDROOM

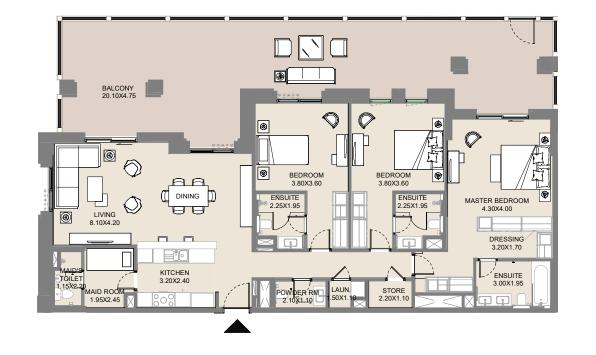
APARTMENT TYPE A1

LEVELS:GR









	UNIT No.	SUITE	AREA	BALCON	IY AREA	TOTAL AREA	
	G04	SQM	SQFT	SQM	SQFT	SQM	SQFT
		153.83	1655.81	79.92	860.25	233.75	2515.06





APARTMENT TYPE A1

LEVELS:GR



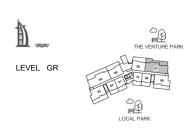
3 BEDROOM

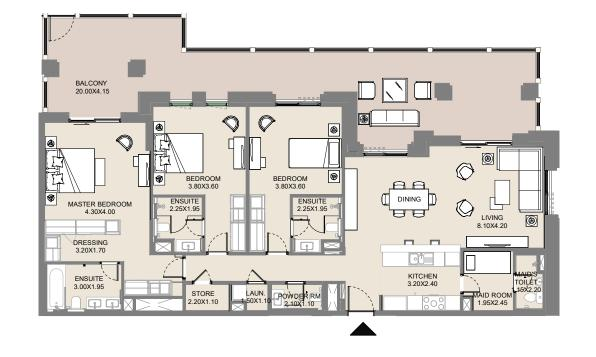
APARTMENT TYPE A1

LEVELS:3,4

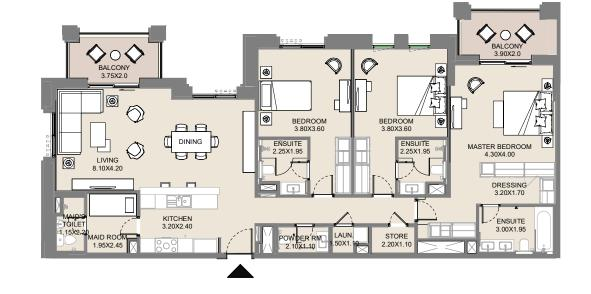












	UNIT No.	SUITE	AREA	BALCON	IY AREA	TOTAL AREA		
	G07	SQM	SQFT	SQM	SQFT	SQM	SQFT	
		153.82	1655.70	63.97	688.57	217.79	2344.27	



UNIT No.	SUITE AREA		BALCONY AREA		TOTAL AREA		
	SQM	SQFT	SQM	SQFT		SQM	SQFT
304-404	153.83	1655.81	16.95	182.45	Min.	170.78	1838.26
	153.83	1655.76	16.97	182.65	Max.	170.79	1838.41









APARTMENT TYPE A1 LEVELS:5,6

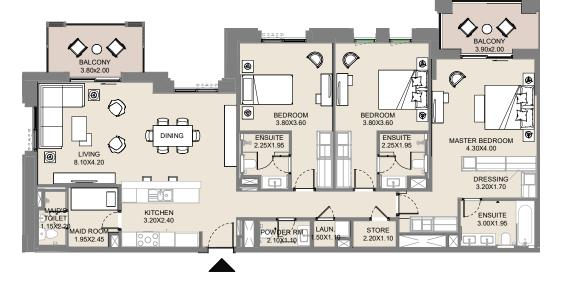












	UNIT No.	SUITE	AREA	BALCON	IY AREA	TOTAL AREA		
	-	SQM	SQFT	SQM	SQFT		SQM	SQFT
		153.79	1655.38	17.17	184.82	Min.	170.96	1840.20
		153.89	1656.46	17.17	184.82	Max.	171.06	1841.27

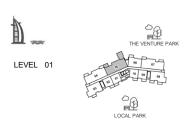
|III| MERAAS

3 BEDROOM

APARTMENT TYPE B1

LEVELS:1







	UNIT No.	SUITE	AREA	BALCON	IY AREA	TOTAL AREA	
	105	SQM	SQFT	SQM	SQFT	SQM	SQFT
		154.55	1663.56	43.02	463.06	197.57	2126.63



APARTMENT TYPE B1

LEVELS:2,3,4,5,6



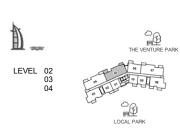


APARTMENT TYPE B1

LEVELS:7

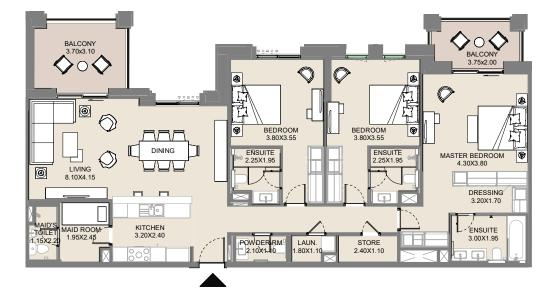








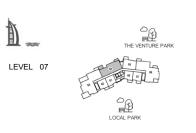


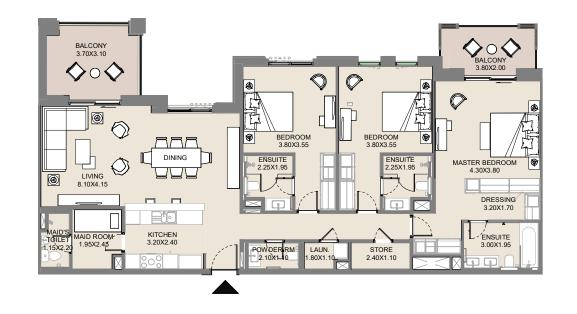




UNIT No.	SUITE	SUITE AREA		BALCONY AREA		TOTAL AREA		
	SQM	SQFT	SQM	SQFT		SQM	SQFT	
205-305-405 505-605	154.54	1663.45	19.53	210.22	Min.	174.07	1873.67	
303-003	154.56	1663.69	20.04	215.81	Max.	174.61	1879.50	







	UNIT No.	SUITE	AREA	BALCON	IY AREA	TOTAL AREA	
	704	SQM	SQFT	SQM	SQFT	SQM	SQFT
		154.56	1663.66	20.34	218.93	174.90	1882.60



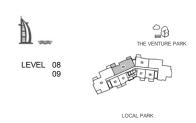


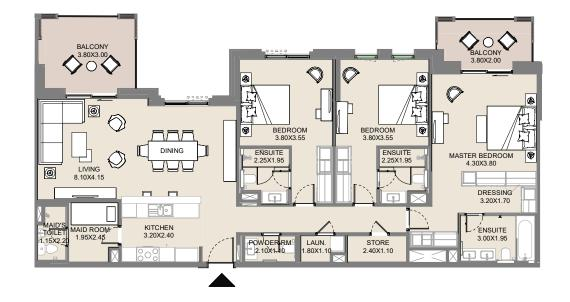
APARTMENT TYPE B1

LEVELS:8,9









	UNIT No.	SUITE	AREA	BALCONY AREA		TOTAL AREA		
		SQM	SQFT	SQM	SQFT		SQM	SQFT
	-	154.16	1659.36	19.99	215.17	Min.	174.15	1874.53
		154.55	1663.56	19.99	215.17	Max.	174.54	1878.73



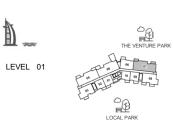
3 BEDROOM

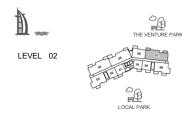
APARTMENT TYPE A1

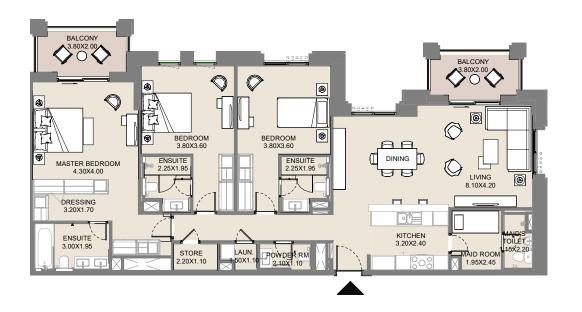
LEVELS:1,2











UNIT No.			BALCONY AREA		TOTAL AREA		
	SQM	SQFT	SQM	SQFT		SQM	SQFT
107-207	153.72	1654.63	15.32	164.90	Min.	169.04	1819.53
	153.72	1654.63	15.80	170.07	Max.	169.52	1824.70



APARTMENT TYPE A1

LEVELS:4



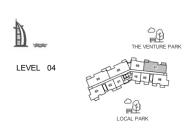


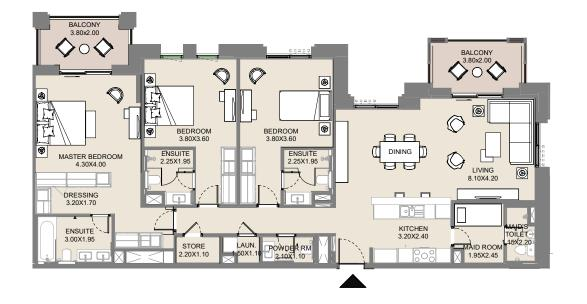
3 BEDROOMS APARTMENT TYPE A1

LEVELS:1,2





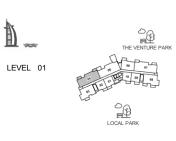


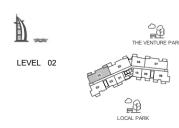


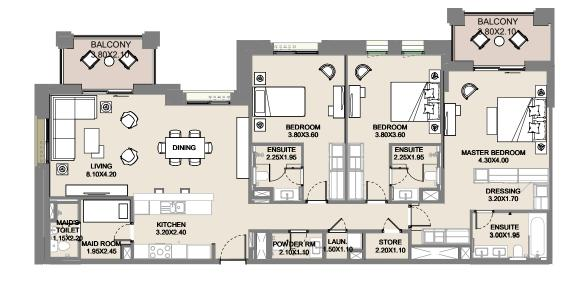
	UNIT No.	SUITE	AREA	BALCON	IY AREA	TOTAL AREA		
	407	SQM	SQFT	SQM	SQFT	SQM	SQFT	
ı		153.72	1654.66	16.44	177.02	170.17	1831.68	











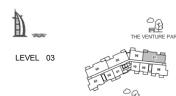
UNIT No.	SUITE	SUITE AREA		IY AREA	TOTAL AREA		
	SQM	SQFT	SQM	SQFT		SQM	SQFT
104-204	153.83	1655.81	15.95	171.68	Min.	169.78	1827.50
	153.82	1655.70	16.42	176.74	Max.	170.24	1832.45

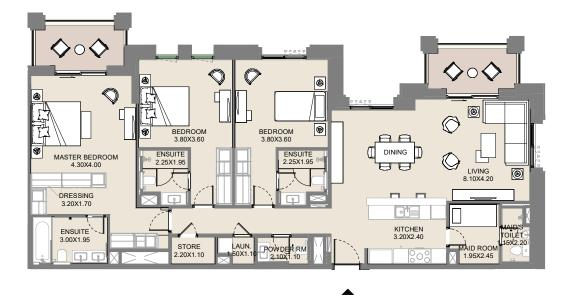


APARTMENT TYPE A1

LEVELS:3







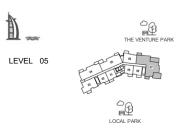
	UNIT No.	SUITE	AREA	BALCON	IY AREA	TOTAL AREA		
	307	SQM	SQFT	SQM	SQFT	SQM	SQFT	
		153.76	1655.06	16.27	175.13	170.03	1830.19	

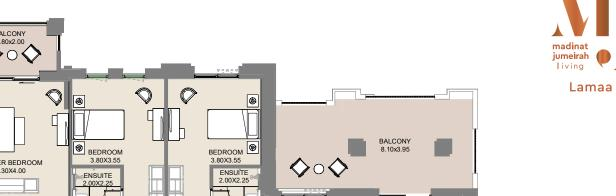


4 BEDROOM

APARTMENT TYPE A2 LEVELS:5













APARTMENT TYPE A2 LEVELS:6







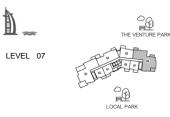


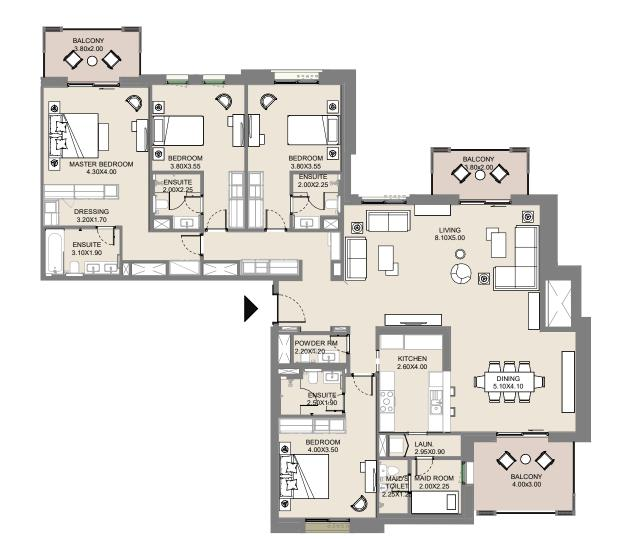
UNIT No. SUITE AREA BALCONY AREA TOTAL AREA SQM SQFT SQM SQFT SQM SQFT 220.27 2370.97 39.38 423.88 259.65 2794.85

4 BEDROOM

APARTMENT TYPE A1 LEVELS:7







	UNIT No.	SUITE	AREA	BALCON	IY AREA	TOTAL AREA	
	706	SQM	SQFT	SQM	SQFT	SQM	SQFT
		220.04	2368.49	29.34	315.81	249.38	2684.30



Lamaa



APARTMENT TYPE A1

LEVELS:7







Lamaa

MASTER BEDROOM

DRESSING 3.20X1.70

ENSUITE 3.10X1.90

UNIT No.

SQM

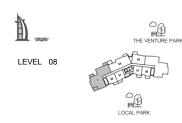
4.30X4.00

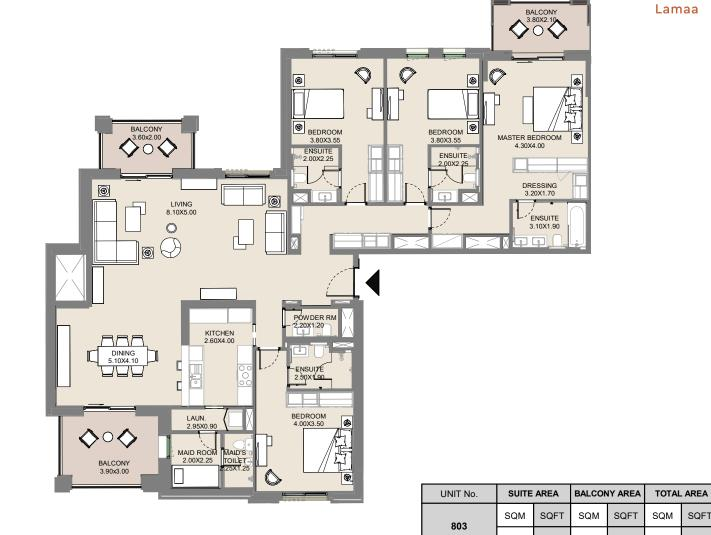
4 BEDROOM

APARTMENT TYPE A1

LEVELS:8









SUITE AREA BALCONY AREA TOTAL AREA





APARTMENT TYPE A1

LEVELS:9













UNIT No.	SUITE	AREA	BALCON	IY AREA	TOTAL AREA		
903	SQM	SQFT	SQM	SQFT	SQM	SQFT	
	220.66	2375.16	30.14	324.42	250.80	2699.59	

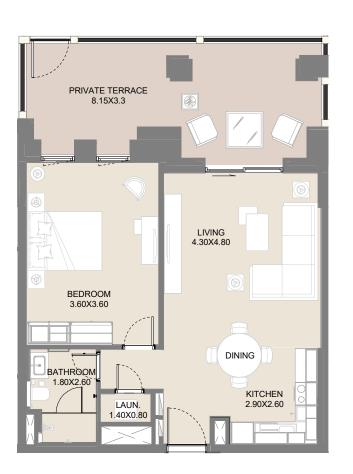


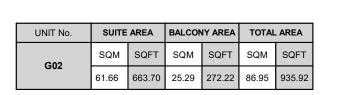


APARTMENT TYPE B1

LEVELS:GR







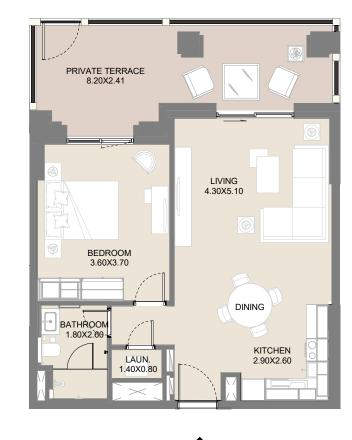


1BEDROOM

APARTMENT TYPE A1

LEVELS:GR





	UNIT No.	SUITE	AREA	BALCON	IY AREA	TOTAL AREA	
	G05	SQM	SQFT	SQM	SQFT	SQM	SQFT
		60.45	650.68	21.72 233.79		82.17 884.47	



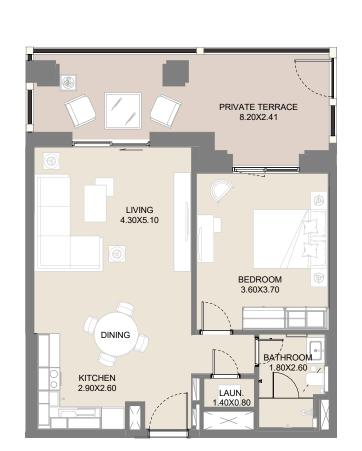




APARTMENT TYPE A1

LEVELS:GR





	UNIT No.	SUITE	AREA	BALCON	IY AREA	TOTAL AREA		
	G06	SQM	SQFT	SQM	SQFT	SQM	SQFT	
		61.07	657.30	21.76	234.22	82.83	891.57	



1BEDROOM

APARTMENT TYPE A1

LEVELS:GR





	UNIT No.	SUITE	AREA	BALCON	IY AREA	TOTAL AREA		
	G07	SQM	SQFT	SQM	SQFT	SQM	SQFT	
		61.07	657.35	20.63	222.04	81.70	879.41	



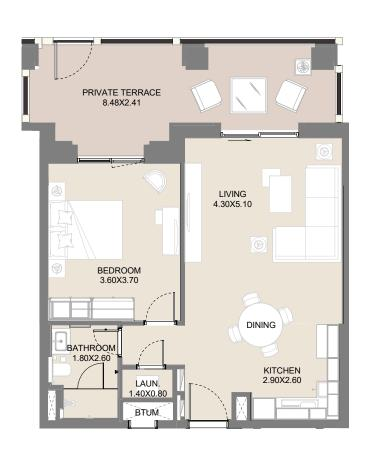




APARTMENT TYPE A1

LEVELS:GR





UNIT No.	SUITE	AREA	BALCON	IY AREA	TOTAL AREA		
G08	SQM	SQFT	SQM	SQFT	SQM	SQFT	
	60.45	650.62	22.32	240.23	82.77	890.85	



1BEDROOM

APARTMENT TYPE B1

LEVELS:GR

LEVELS GF





	UNIT No.	SUITE	AREA	BALCON	IY AREA	TOTAL AREA		
	G10	SQM	SQFT	SQM	SQFT	SQM	SQFT	
ı		61.68	663.92	29.12	313.41	90.80	977.36	
•								

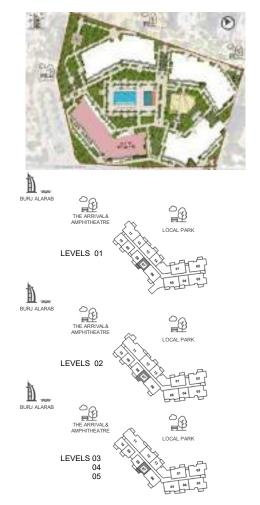


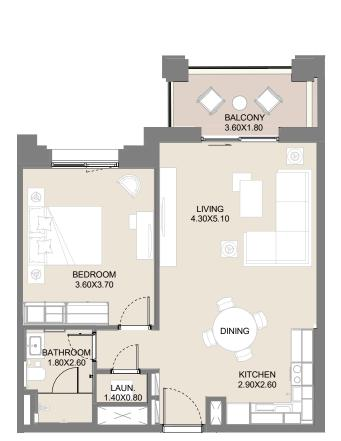




APARTMENT TYPE A1

LEVELS:1,2,3,4,5





UNIT No.	SUITE AREA		BALCON	BALCONY AREA		TOTAL AREA			
107-207-307 407-507	SQM	SQFT	SQM	SQFT		SQM	SQFT		
	60.45	650.68	7.44	80.08	Min.	67.89	730.76		
	60.45	650.68	7.96	85.68	Max.	68.41	736.36		

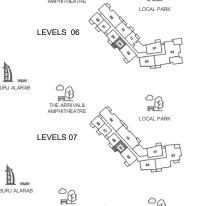


1BEDROOM

APARTMENT TYPE A1

LEVELS:6,7,8







KITCHEN 2.90X2.60

BEDROOM 3.60X3.70

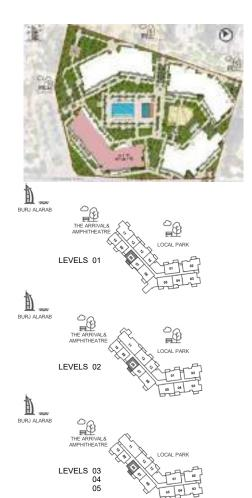
UNIT No.	SUITE AREA		BALCONY AREA		TOTAL AREA		
	SQM	SQFT	SQM	SQFT		SQM	SQFT
605-705-805	60.45	650.68	7.84	84.39	Min.	68.29	735.07
	60.49	651.11	7.86	84.60	Max.	68.35	735.71

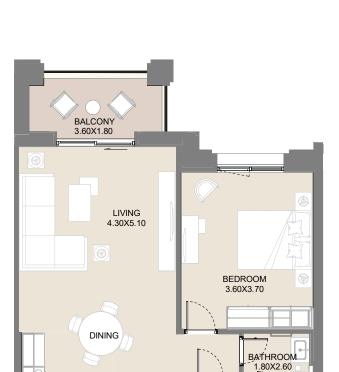




APARTMENT TYPE A1

LEVELS:1,2,3,4,5





KITCHEN 2.90X2.60

UNIT No.	SUITE AREA		BALCON	IY AREA	TOTAL AREA		
108-208-308 408-508	SQM	SQFT	SQM	SQFT		SQM	SQFT
	61.07	657.35	7.45	80.19	Min.	68.52	737.54
	61.06	657.24	7.96	85.68	Max.	69.02	742.93



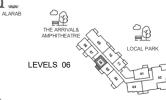
Lamaa

1BEDROOM

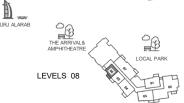
APARTMENT TYPE A1

LEVELS:6,7,8











BALCONY 3.81X1.95	
LIVING 4.30X5.10	
	The state of the s
	BEDROOM 3.60X3.70
DINING	
KITCHEN 2.90X2.60	BATHROOM 1.80X2.60 LAUN. 1.40X0.80

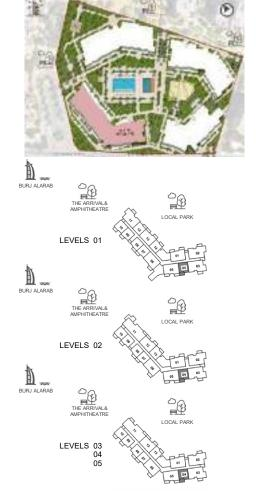
	UNIT No.	SUITE AREA		BALCONY AREA		TOTAL AREA		
		SQM	SQFT	SQM	SQFT		SQM	SQFT
	606-706-806	61.05	657.14	7.87	84.71	Min.	68.92	741.85
		61.06	657.24	7.87	84.71	Max.	68.93	741.96

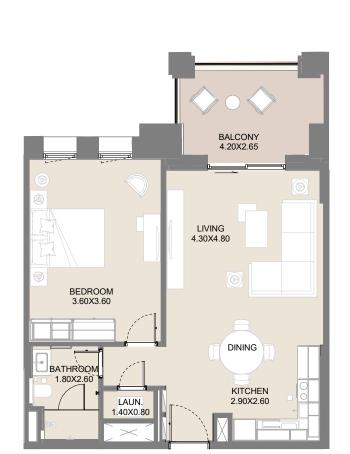




APARTMENT TYPE B1

LEVELS:1,2,3,4,5





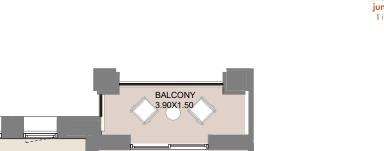
UNIT No.	SUITE	AREA	BALCONY AREA		TOTAL AREA		
404 004 004	SQM	SQFT	SQM	SQFT		SQM	SQFT
104-204-304 404-504	61.66	663.70	10.46	112.59	Min.	72.12	776.29
404-504	61.72	664.35	10.98	118.19	Max.	72.70	782.54



1BEDROOM

APARTMENT TYPE B1

LEVELS:1

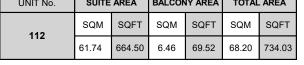






	UNIT No.	SUITE	AREA	BALCON	IY AREA	TOTAL AREA		
	112	SQM	SQFT	SQM	SQFT	SQM	SQFT	
		61.74	664.50	6.46	69.52	68.20	734.03	

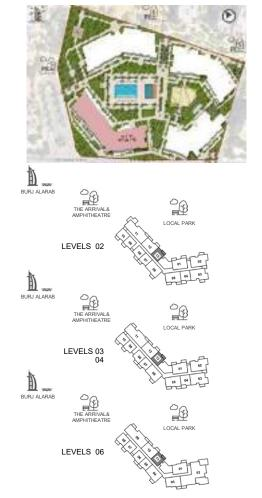






APARTMENT TYPE B2

LEVELS:2,3,4,6





UNIT No.	SUITE AREA		BALCONY AREA		TO	ĒΑ	
213-313- 413-611	SQM	SQFT	SQM	SQFT		SQM	SQFT
	64.00	688.89	6.86	73.84	Min.	70.86	762.73
	64.00	688.89	7.24	77.93	Max.	71.24	766.82



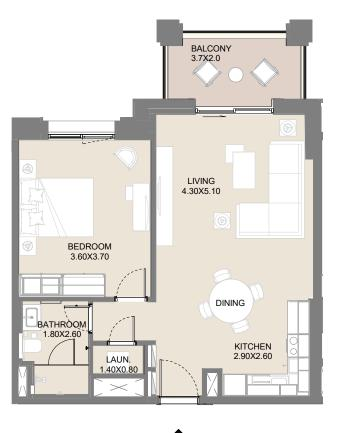
Lamaa

1 BEDROOM

APARTMENT TYPE A1

LEVELS:1,2,3,4,5





UNIT No.	SUITE	AREA	BALCON	IY AREA			
109-110-209	SQM	SQFT	SQM	SQFT		SQM	SQFT
210-309-310	60.45	650.68	7.70	82.88	Min.	68.15	733.56
409-410 509	61.06	657.24	8.18	88.05	Max.	69.24	745.29



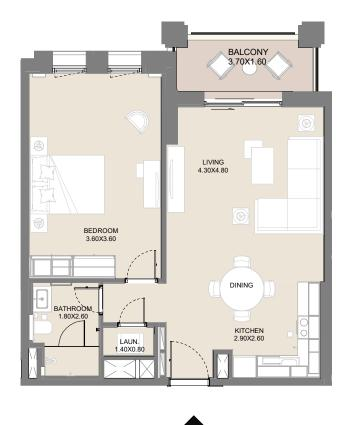




APARTMENT TYPE B2

LEVELS:5





UNIT No.	SUITE AREA		BALCON	IY AREA	TOTAL AREA		
513	SQM	SQFT	SQM	SQFT	SQM	SQFT	
	64.00	688.83	7.30	78.56	71.30	767.40	



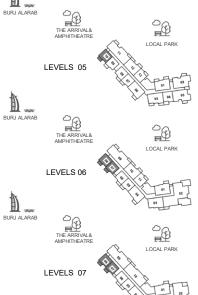
Lamaa

1 BEDROOM

APARTMENT TYPE A1

LEVELS:5,6,7







KITCHEN 2.90X2.60

BEDROOM 3.60X3.70

	UNIT No.	SUITE AREA		BALCONY AREA		TOTAL AREA		
	510-607-608 707-708	SQM	SQFT	SQM	SQFT		SQM	SQFT
		60.45	650.68	8.38	90.20	Min.	68.83	740.88
		61.06	657.24	8.38	90.20	Max.	69.44	747.45

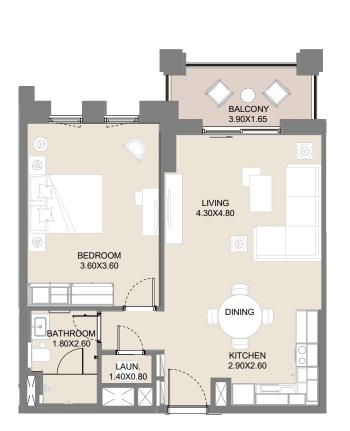




APARTMENT TYPE B1

LEVELS:1





UNIT No.	SUITE	AREA	BALCON	IY AREA	TOTAL AREA		
114	SQM	SQFT	SQM	SQFT	SQM	SQFT	
	61.75	664.67	6.61	71.15	68.36	735.82	



2 BEDROOM

APARTMENT TYPE A5

LEVELS:GR





UNIT No.	SUITE	AREA	BALCON	IY AREA	TOTAL AREA	
G01	SQM	SQFT	SQM	SQFT	SQM	SQFT
GUI	96.42	1037.86	32.95	354.67	129.37	1392.53





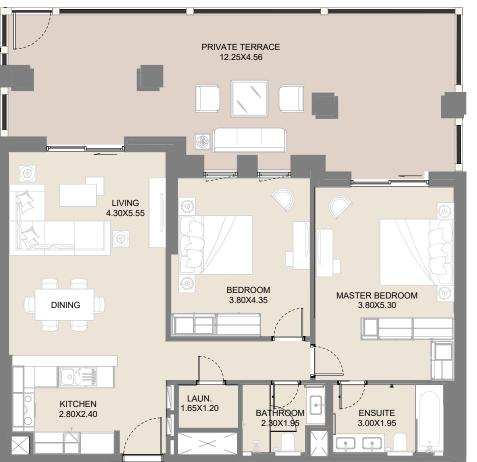


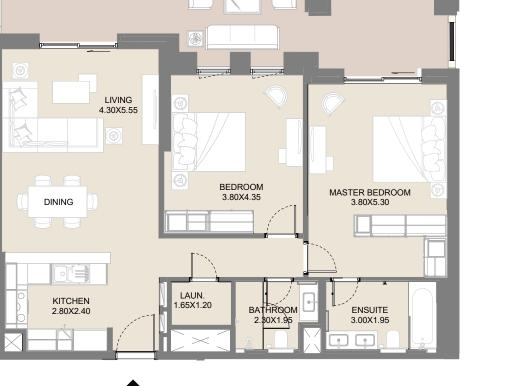
APARTMENT TYPE A6

LEVELS:GR

LEVELS GF







	UNIT No.	SUITE	AREA	BALCON	IY AREA	TOTAL AREA		
	G03	SQM	SQFT	SQM	SQFT	SQM	SQFT	
		94.63	1018.59	50.04	538.63	144.67	1557.21	



Lamaa

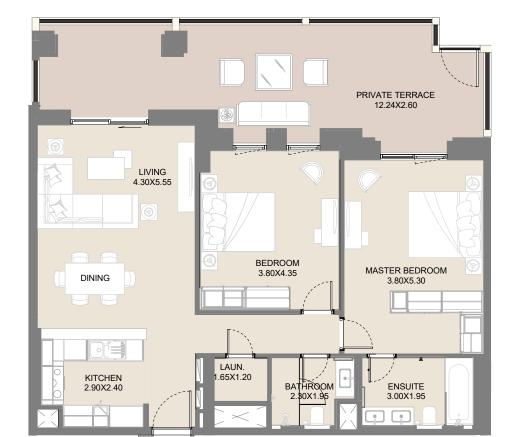
2BEDROOM

APARTMENT TYPE A2

LEVELS:GR

LEVELS GF





UNIT No.	SUITE	AREA	BALCON	IY AREA	TOTAL AREA		
G04	SQM SQFT		SQM	SQFT	SQM	SQFT	
G04	95.36	1026.45	36.17	389.33	131.53	1415.78	



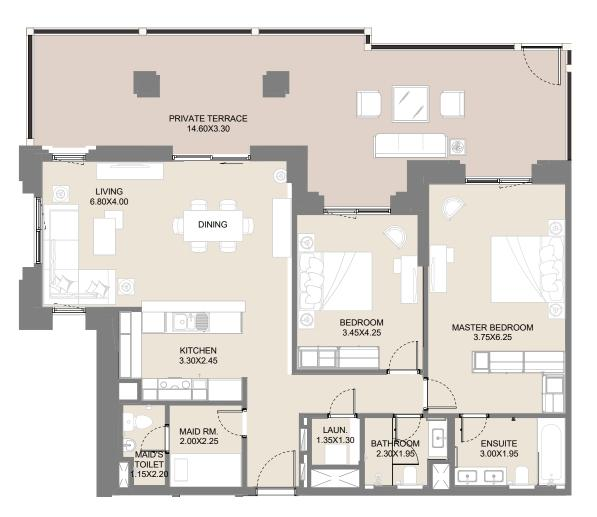


APARTMENT TYPE B1

LEVELS:GR

LEVELS GF





	UNIT No.	SUITE	AREA	BALCON	IY AREA	TOTAL AREA		
	G09	SQM	SQFT	SQM	SQFT	SQM	SQFT	
		111.08	1195.66	51.94	559.03	163.02	1754.73	



Lamaa

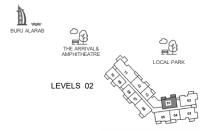
2BEDROOM

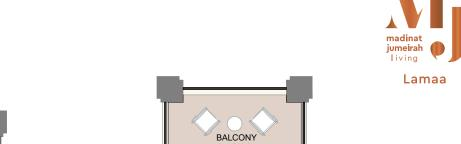
APARTMENT TYPE A5

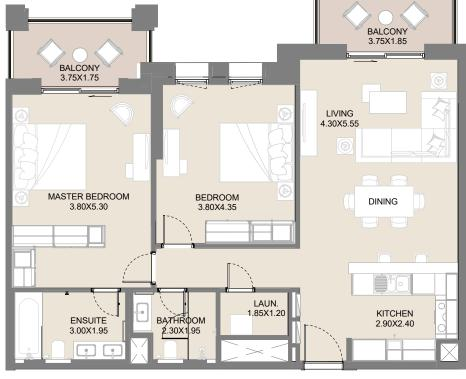
LEVELS:1,2











UNIT No.	SUITE	SUITE AREA BALCO		IY AREA	T	OTAL ARI	ĒΑ
	SQM	SQFT	SQM	SQFT		SQM	SQFT
101-201	96.33	1036.89	13.73	147.79	Min.	110.06	1184.68
	96.32	1036.78	13.88	149.40	Max.	110.20	1186.18





APARTMENT TYPE A5

LEVELS:7,8,9





	UNIT No.	SUITE AREA		BALCONY AREA		TOTAL AREA		
	701-801-901	SQM	SQFT	SQM	SQFT		SQM	SQFT
		96.20	1035.49	7.71	82.99	Min.	103.91	1118.48
		96.28	1036.35	7.72	83.10	Max.	104.00	0.00



APARTMENT TYPE B1

LEVELS:1

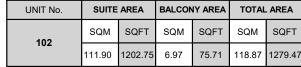


LEVELS 01



UNIT No.	SUITE	AREA	BALCON	IY AREA	TOTAL AREA	
102	SQM	SQFT	SQM	SQFT	SQM	SQFT
	111.90	1202.75	6.97	75.71	118.87	1279.47







Lamaa









DISCLAIMER: PLANS, DETAILS AND UNIT ORIENTATION INCLUDED ARE INDICATIVE ONLY AND ARE SUBJECT TO CHANGE BY THE DEVELOPER/SELLER AT ITS SOLE DISCRETION WITHOUT NOTICE AND/OR LIABILITY. ALL IMAGES, INCLUDING FEATURES, FINISHES, FURNISHINGS, VIEW AND SCALE ARE ILLUSTRATIVE ONLY. FINAL AREAS, ORIENTATION, DIMENSIONS, LAYOUT AND MATERIALS MAY DIFFER FROM THOSE STATED.

APARTMENT TYPE B1

LEVELS:4,5







	UNIT No.	SUITE	AREA	BALCON	IY AREA	TOTAL AREA		
	402-502	SQM	SQFT	SQM	SQFT	SQM	SQFT	
		111.88	1204.27	8.00	86.11	119.88	1290.38	

2BEDROOM

APARTMENT TYPE B1

LEVELS:1





UNIT No.	SUITE	AREA	BALCON	IY AREA	T	OTAL ARI	ĒΑ
	SQM	SQFT	SQM	SQFT		SQM	SQFT
103-111	111.18	1196.73	7.33	78.90	Min.	118.51	1275.63
	110.96	1194.36	7.71	82.99	Max.	118.67	1277.35





APARTMENT TYPE B1

LEVELS:5





UNIT No.	SUITE	AREA	BALCON	IY AREA	TOTAL AREA		
503	SQM	SQFT	SQM	SQFT	SQM	SQFT	
	111.14	1195.86	8.38	90.16	119.52	1286.03	

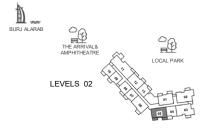


APARTMENT TYPE A6

LEVELS:1,2











UNIT No.	SUITE	AREA	BALCONY AREA		T	OTAL ARI	ĒΑ
	SQM	SQFT	SQM	SQFT		SQM	SQFT
105-205	94.92	1021.71	15.05	162.00	Min.	109.97	1183.71
	94.93	1021.82	15.05	162.00	Max.	109.98	1183.81





APARTMENT TYPE A6

LEVELS:4,5





UNIT No.	SUITE	AREA	BALCON	IY AREA	TOTAL AREA		
405-505	SQM	SQFT	SQM	SQFT	SQM	SQFT	
405-505	94.93	1021.44	16.22	174.52	111.15	1195.97	



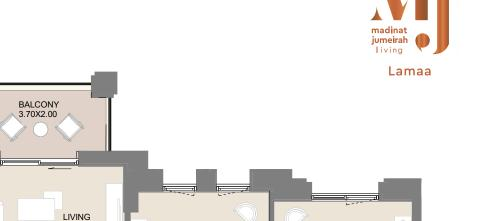
Lamaa

2BEDROOM

APARTMENT TYPE A1

LEVELS:1,2,3,4,5,6





BEDROOM

3.80X4.35

BATHROOM

4.30X5.55

DINING

KITCHEN 2.90X2.40

UNIT No.	SUITE AREA		BALCON	BALCONY AREA		TOTAL AREA	
400 000 000	SQM	SQFT	SQM	SQFT	SQFT		SQFT
106-206-306 406-506-604	95.34	1026.23	7.71	82.99	Min.	103.05	1109.22
	95.43	1027.20	8.18	88.05	Max.	103.61	0.00

MASTER BEDROOM

3.80X5.30



APARTMENT TYPE A1

LEVELS:7,8,9



LEVELS 09



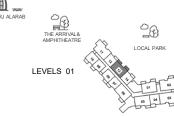
UNIT No.	SUITE AREA		BALCON	IY AREA	TOTAL AREA			
	SQM	SQFT	SQM	SQFT	QFT S		SQFT	
703- 803 903	94.72	1019.56	7.87	84.71	Min.	102.59	1104.27	
	94.83	1020.74	7.87	84.71	Max.	102.70	1105.45	



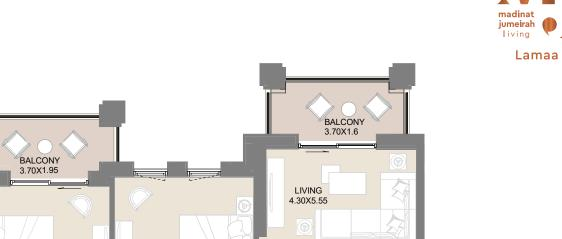
APARTMENT TYPE A3

LEVELS:1,2









BEDROOM

UNIT No.	SUITE AREA		BALCONY AREA		TOTAL AREA		
	SQM	SQFT	SQM	SQFT		SQM	SQFT
113-212	95.28	1025.59	13.11	141.11	Min.	108.39	1166.70
	95.29	1025.69	13.93	149.94	Max.	109.22	1175.63

DINING

KITCHEN

2.90X2.40





MASTER BEDROOM 3.80X3.60

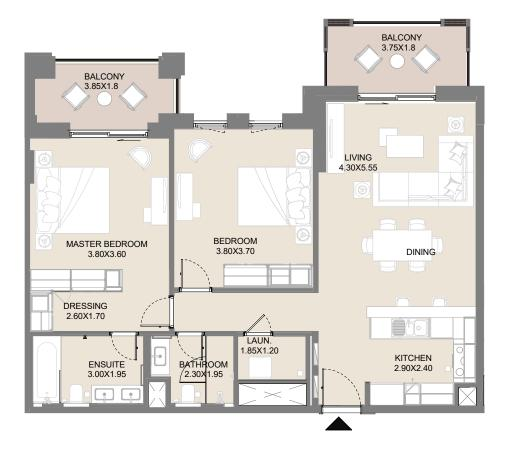
ENSUITE

DRESSING 2.60X1.70

APARTMENT TYPE A3

LEVELS:6





	UNIT No.	SUITE	AREA	BALCON	IY AREA	TOTAL AREA		
	610	SQM	SQFT	SQM	SQFT	SQM	SQFT	
		95.26	1024.99	15.03	161.72	110.29	1186.72	



Lamaa



APARTMENT TYPE A5

LEVELS:4





UNIT No.	SUITE	AREA	BALCON	IY AREA	TOTAL	AREA
401	SQM	SQFT	SQM	SQFT	SQM	SQFT
	96.33	1036.89	15.17	163.29	111.15	1200.18



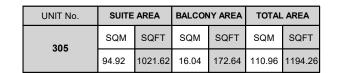


APARTMENT TYPE A6

LEVELS:3









2 BEDROOMS

APARTMENT TYPE A3

LEVELS:LEVELS:4,5





UNIT No.	SUITE	AREA	BALCON	IY AREA	T	OTAL ARI	ΞA
	SQM	SQFT	SQM	SQFT		SQM	SQFT
412-512	95.29	1025.69	14.81	159.41	Min.	110.10	1185.11
	95.29	1025.69	14.96	161.03	Max.	110.25	1186.72







APARTMENT TYPE A1

LEVELS:6







2 BEDROOM

APARTMENT TYPE A5

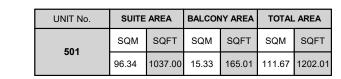
LEVELS:5





UNIT No.	SUITE AREA		BALCON	IY AREA	TOTAL AREA		
603	SQM	SQFT	SQM	SQFT	SQM	SQFT	
603	94.68	1019.13	7.96	85.68	102.64	1104.81	





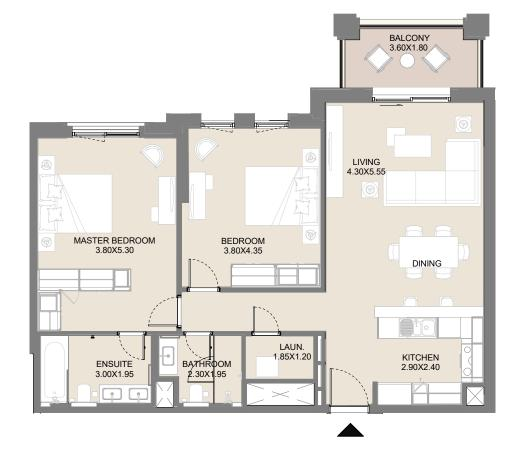




APARTMENT TYPE A5

LEVELS:6





UNIT No.	SUITE AREA		BALCON	IY AREA	TOTAL AREA		
601	SQM	SQFT	SQM	SQFT	SQM	SQFT	
	96.32	1036.78	7.13	76.75	103.45	1113.53	



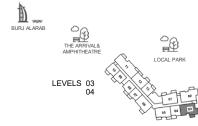
2 BEDROOM

APARTEMNT TYPE B1

LEVELS:2,3,4











	UNIT No. SUITE		AREA	BALCONY AREA		TOTAL AREA		
		SQM	SQFT	SQM	SQFT		SQM	SQFT
		111.14	1196.30	8.18	88.05	Min.	119.32	1284.35
		111.17	1196.62	8.19	88.16	Max.	119.36	1284.78





APARTMENT TYPE B1

LEVELS:2,3





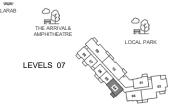
L	INIT No.	SUITE AREA		BALCON	IY AREA	TOTAL AREA		
		SQM	SQFT	SQM	SQFT		SQM	SQFT
2	202-302	111.88	1204.27	7.82	84.17	Min.	119.70	1288.44
		111.91	1204.59	7.81	84.07	Max.	119.72	1288.66

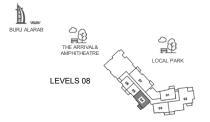
2BEDROOM

APARTMENT TYPE A1

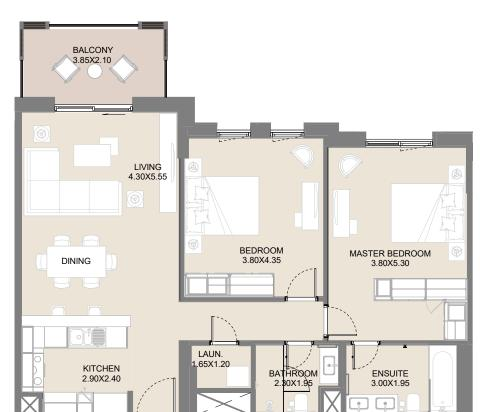
LEVELS:7,8





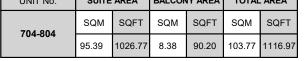






	UNIT No.	SUITE	AREA	BALCON	IY AREA	TOTAL AREA		
	704-804	SQM	SQFT	SQM	SQFT	SQM	SQFT	
		95.39	1026.77	8.38	90.20	103.77	1116.97	







APARTMENT TYPE A5

LEVELS:3





UNIT No.	SUITE AREA		BALCON	IY AREA	TOTAL AREA		
204	SQM	SQFT	SQM	SQFT	SQM	SQFT	
301	96.32	1036.78	14.61	157.26	110.93	1194.04	



2 BEDROOM

APARTMENT TYPE A3

LEVELS:3





UNIT No.	SUITE AREA		BALCON	IY AREA	TOTAL AREA	
242	SQM	SQFT	SQM	SQFT	SQM	SQFT
312	95.29	1025.69	14.87	160.06	110.16	1185.75





APARTMENT TYPE D1

LEVELS:GR







	UNIT No.	SUITE	AREA	BALCON	IY AREA	TOTAL AREA	
Ī	G11	SQM	SQFT	SQM	SQFT	SQM	SQFT
	G11	157.22	1692.30	66.03	710.74	223.25	2403.04



Lamaa

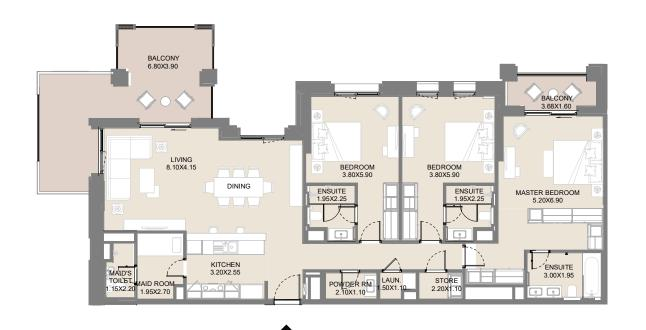
3BEDROOM

APARTMENT TYPE A3

LEVELS:2







UNIT No.	SUITE AREA		BALCON	IY AREA	TOTAL AREA	
244	SQM	SQFT	SQM	SQFT	SQM	SQFT
211	154.08	1657.90	34.83	374.91	188.91	2033.41



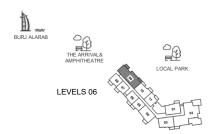
APARTMENT TYPE A3

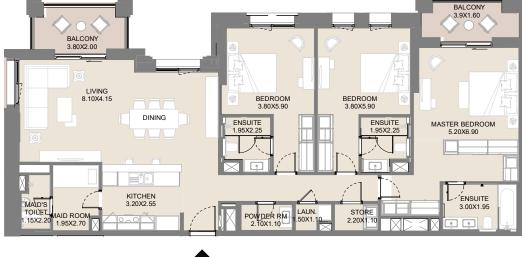
LEVELS:3,4,5,6











UNIT No.	SUITE AREA		BALCON	IY AREA	TOTAL AREA		
	SQM	SQFT	SQM	SQFT		SQM	SQFT
311-411- 511 609	154.12	1658.93	14.77	158.98	Min.	168.89	1817.92
	154.10	1658.72	14.94	160.81	Max.	169.04	1819.53

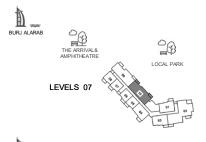
3BEDROOM

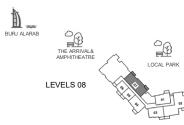
APARTMENT TYPE A4

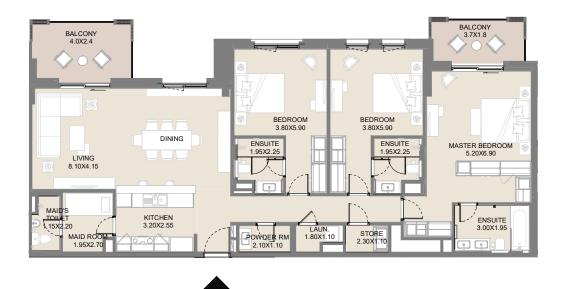
LEVELS:7,8





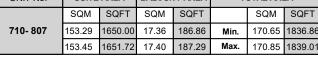






UNIT No.	SUITE AREA		BALCONY AREA		TOTAL AREA		
	SQM	SQFT	SQM	SQFT		SQM	SQFT
710- 807	153.29	1650.00	17.36	186.86	Min.	170.65	1836.86
	153.45	1651.72	17.40	187.29	Max.	170.85	1839.01

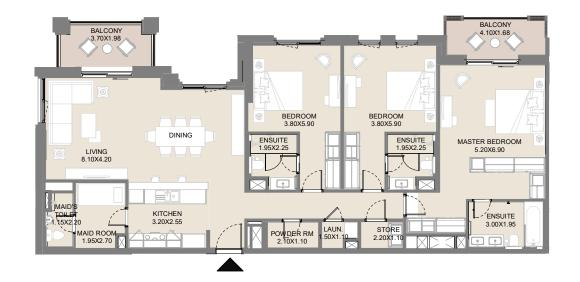




APARTMENT TYPE A3

LEVELS:7





UNIT No.	SUITE AREA		BALCON	IY AREA	TOTAL AREA	
709	SQM	SQFT	SQM	SQFT	SQM	SQFT
	154.18	1659.58	14.76	158.88	168.94	1818.46



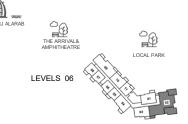
Lamaa

4BEDROOM

APARTMENT TYPE B1

LEVELS:6









BEDROOM 3.80X5.90

MASTER BEDROOM 4.30X6.20

ENSUITE 3.10X1.90

SQM SQFT 222.48 2393.88





APARTMENT TYPE B1

LEVELS:7





4BEDROOM

LEVELS 08

APARTMENT TYPE B1

LEVELS:8








-	BEDROOM	BEDROOM
BALCONY	3.80X5.90 ENSUITE 2.00X2.25	3.80X5.90 ENSUIT 2.00X2.2
3.8X2.0		
LIVING 9.30X12.10		
	POWDER RM	I
KITCHEN 2.60X4.00	2.20X1.20	
DINING 4.10X5.10	ENSUITE 2:50X1.90	
LAUN. 2.95X0.90	BEDROOM 4.00X5.80	
BALCONY 3.6X2.0 MAID ROOM ALCONY MAID'S FOILET		
3.6X2.0 2.20X1.20	₩	UNIT
		80





4.30X6.20

ENSUITE 3.10X1.90





APARTMENT TYPE B1

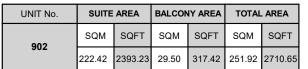
LEVELS:9













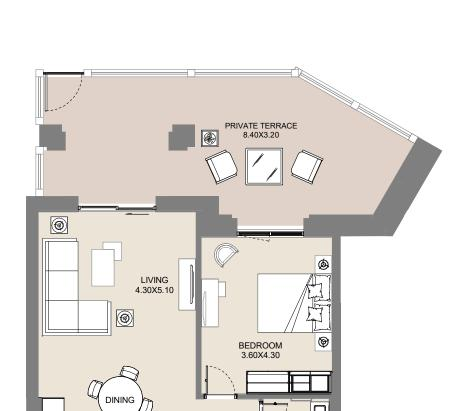


APARTMENT TYPE A1

LEVELS:GR







UNIT No.	SUITE AREA		TE AREA BALCONY AREA TOTAL A		AREA	
G01	SQM	SQFT	SQM	SQFT	SQM	SQFT
G01	61.17	658.43	34.92	375.88	96.09	1034.30



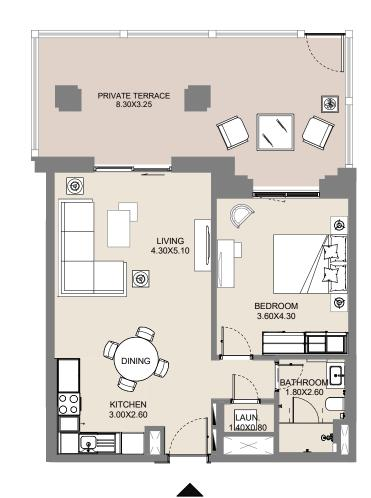
1 BEDROOM

APARTMENT TYPE A1 LEVELS:GR









	UNIT No.	SUITE AREA		BALCON	IY AREA	TOTAL AREA		
	G02	SQM SQFT		SQM	SQFT	SQM	SQFT	
		61.07	657.11	31.96	344.01	93.03	1001.37	

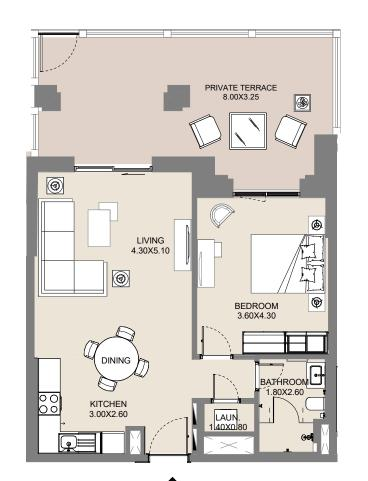


APARTMENT TYPE A1

LEVELS:GR







UNIT No.	SUITE AREA		BALCON	IY AREA	TOTAL AREA		
G06	SQM	SQFT	SQM	SQFT	SQM	SQFT	
G06	60.45	650.68	30.40	327.22	90.85	977.90	



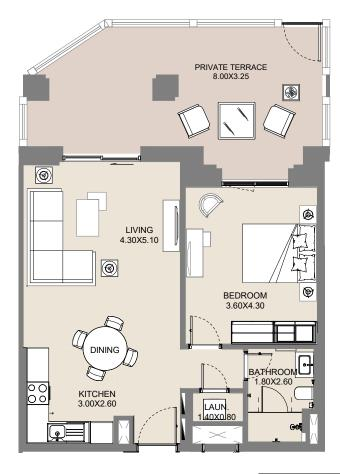
1 BEDROOM

APARTMENT TYPE A1 LEVELS:GR









UNIT No.	SUITE	AREA	BALCON	IY AREA	TOTAL AREA		
G07	SQM	SQFT	SQM	SQFT	SQM	SQFT	
G07	60.45	650.68	29.16	313.88	89.61	964.55	





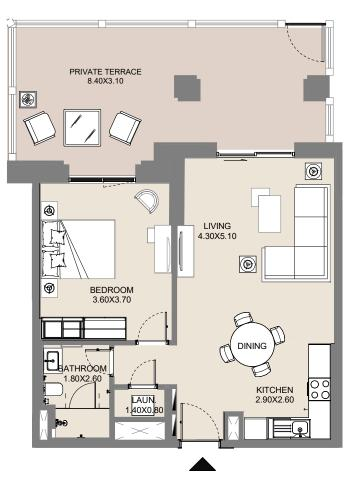
APARTMENT TYPE A1

LEVELS:GR









UNIT No.	SUITE AREA		BALCON	IY AREA	TOTAL AREA		
G09	SQM	SQFT	SQM	SQFT	SQM	SQFT	
G09	61.33	660.15	31.59 340.03		92.92	1000.18	

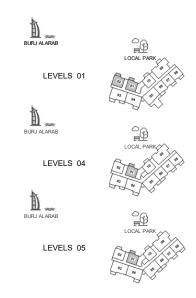


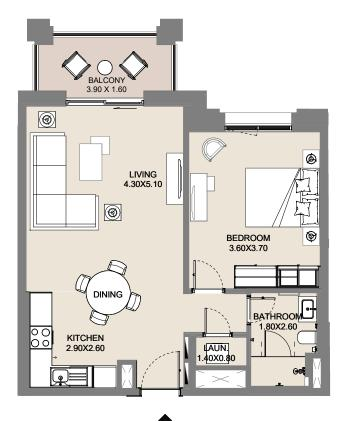
1 BEDROOM

APARTMENT TYPE A1

LEVELS:1,4,5







UNIT No.	SUITE AREA		BALCON	IY AREA	TOTAL AREA		
101-102 401-501	SQM	SQFT	SQM	SQFT		SQM	SQFT
	61.15	658.21	6.49	69.86	Min.	67.64	728.07
	61.15	658.21	6.85	73.73	Max.	68.00	731.95







APARTMENT TYPE A1

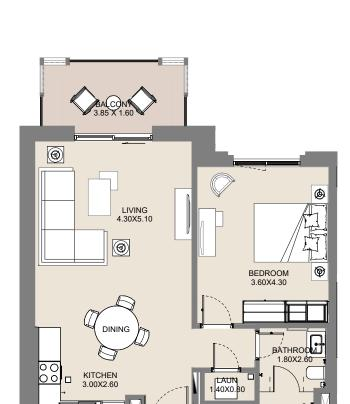
LEVELS:6,7,8











UNIT No.	SUITE	AREA	BALCON	IY AREA	TOTAL ARI		ĒΑ
	SQM	SQFT	SQM	SQFT		SQM	SQFT
601-701-801	61.15	658.21	7.64	82.24	Min.	68.79	740.45
	61.15	658.21	7.65	82.34	Max.	68.80	740.56



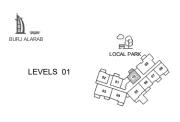
1 BEDROOM

APARTMENT TYPE A1

LEVELS:1,2,3,4,5,6,7







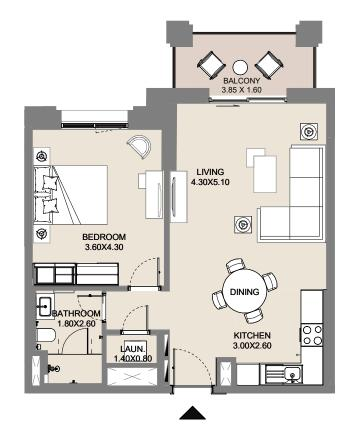












UNIT No.	SUITE AREA		BALCONY AREA		TO	EA	
110-210-310	SQM	SQFT	SQM	SQFT		SQM	SQFT
410-510-610-	61.38	660.69	6.25	67.27	Min.	67.63	727.96
708	61.43	661.23	6.95	74.81	Max.	68.38	736.04





APARTMENT TYPE B1

LEVELS:1













1 BEDROOM

APARTMENT TYPE A1

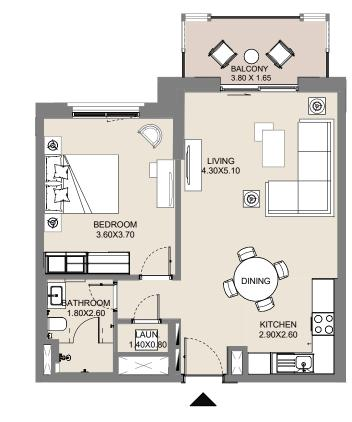
LEVELS:8,9



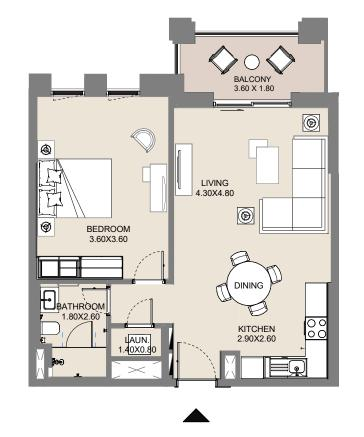








	UNIT No.	SUITE	AREA	BALCON	IY AREA	TO	TOTAL ARE	
	808-906	SQM	SQFT	SQM	SQFT		SQM	SQFT
		61.37	660.58	7.11	76.53	Min.	68.48	736.11
		61.51	662.09	7.11	76.53	Max.	68.62	738.62



UNIT No.	SUITE	AREA	BALCON	IY AREA	TOTAL AREA		
106	SQM	SQFT	SQM	SQFT	SQM	SQFT	
106	61.72	664.35	7.27	78.25	68.99	742.60	







APARTMENT TYPE B1

LEVELS:7









1 BEDROOM

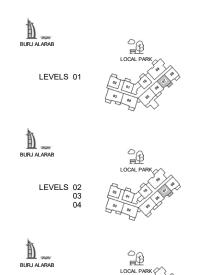
APARTMENT TYPE A1

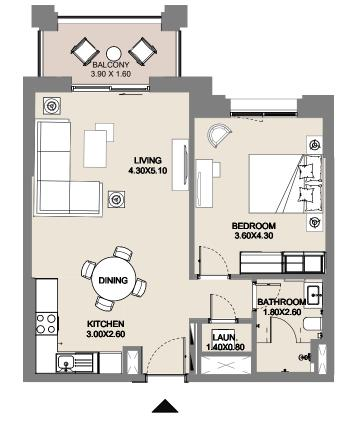
LEVELS:1,2,3,4,5,6












UNIT No.	SUITE	AREA	BALCON	IY AREA	T	TOTAL ARE	
40-00-00-	SQM	SQFT	SQM	SQFT		SQM	SQFT
107-207-307 407-507-607	60.45	650.68	6.95	74.81	Min.	67.40	725.49
	60.45	650.68	7.42	79.87	Max.	67.87	730.55



SUITE AREA BALCONY AREA TOTAL AREA



LIVING 4.30X4.80

UNIT No.

BEDROOM 3.60X3.60

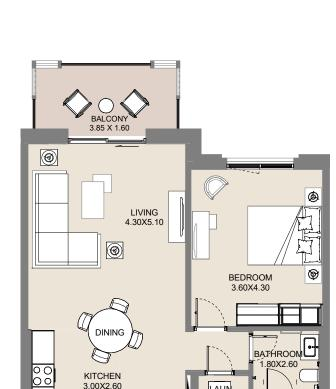
APARTMENT TYPE A1

LEVELS:07,08,09









UNIT No.	SUITE	AREA	BALCON	IY AREA	T	EA	
	SQM	SQFT	SQM	SQFT		SQM	SQFT
706-806-904	60.41	650.25	7.60	81.81	Min.	68.01	732.05
	60.44	650.57	7.60	81.81	Max.	68.04	732.38



Lamaa

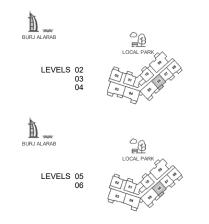
1 BEDROOM

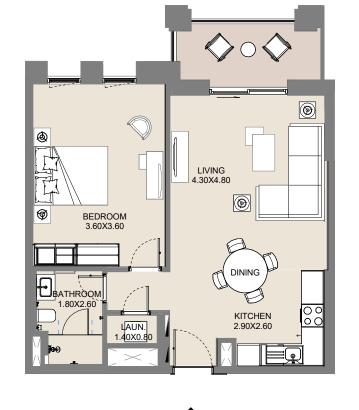
APARTMENT TYPE B1

LEVELS:2,3,4,5,6



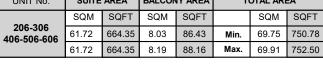






	UNIT No.	SUITE AREA		BALCONY AREA		TOTAL AREA		
		SQM	SQFT	SQM	SQFT		SQM	SQFT
	206-306 406-506-606	61.72	664.35	8.03	86.43	Min.	69.75	750.78
		61.72	664.35	8.19	88.16	Max.	69.91	752.50







APARTMENT TYPE A1

LEVELS:7,8









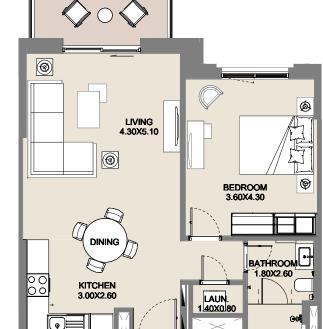
1 BEDROOM

APARTMENT TYPE A1

LEVELS:2,3,4

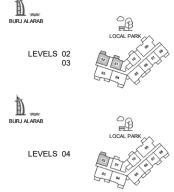


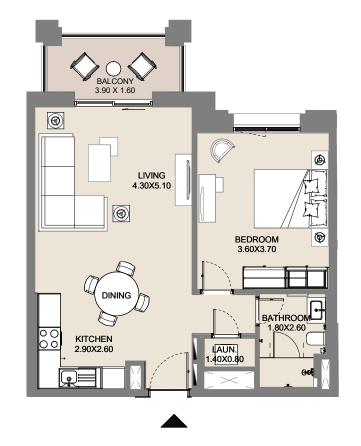




UNIT No.	SUITE	SUITE AREA		IY AREA	TOTAL AREA	
705 905	SQM	SQFT	SQM	SQFT	SQM	SQFT
705-805	60.45	650.68	7.42	79.87	67.87	730.55

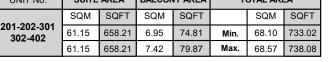






UNIT No.	SUITE AREA		BALCONY AREA		TOTAL AREA		
	SQM	SQFT	SQM	SQFT		SQM	SQFT
201-202-301 302-402	61.15	658.21	6.95	74.81	Min.	68.10	733.02
002 102	61.15	658.21	7.42	79.87	Max.	68.57	738.08







APARTMENT TYPE A1

LEVELS:9

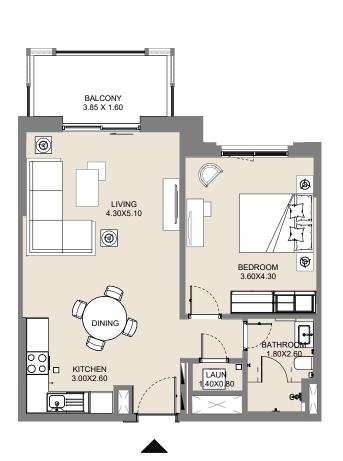




LEVELS 09







	UNIT No.	SUITE AREA		BALCON	IY AREA	TOTAL AREA	
	903	SQM	SQFT	SQM	SQFT	SQM	SQFT
		60.45	650.68	7.60	81.81	68.05	732.48



1 BEDROOM

APARTMENT TYPE B1

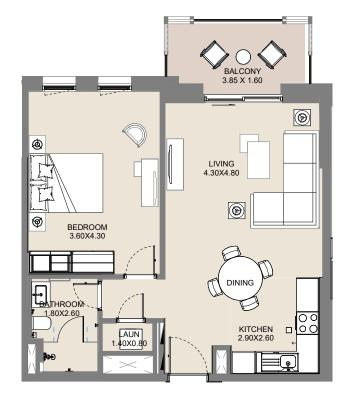
LEVELS:8,9











UNIT No.	SUITE	AREA	BALCON	NY AREA	TOTAL AREA			
	SQM	SQFT	SQM	SQFT		SQM	SQFT	
804-902	61.72	664.35	7.66	82.45	Min.	69.38	764.80	
	61.73	664.46	7.66	82.45	Max.	69.39	746.91	



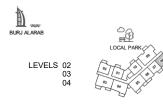


APARTMENT TYPE A1

LEVELS:1,2,3,4,5,6











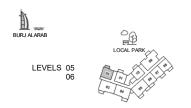


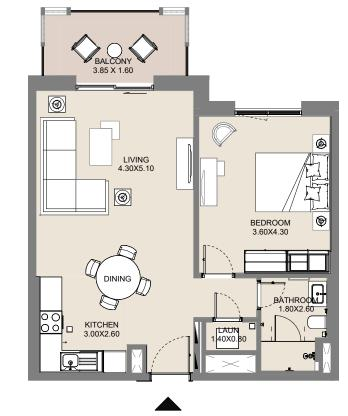
1 BEDROOM

APARTMENT TYPE A1

LEVELS:5,6







	UNIT No.	SUITE AREA		BALCON	IY AREA	TOTAL AREA	
	502-602	SQM	SQFT	SQM	SQFT	SQM	SQFT
		61.07	657.35	7.60	81.81	68.67	736.16

Lamaa



JITE	AREA	BALCON	IY AREA	TC	OTAL ARE	ĒΑ
M	SQFT	SQM	SQFT		SQM	SQFT
3	650.46	6.95	74.81	Min.	67.38	725.27
5	650.68	7.42	79.87	Max.	67.87	730.55





LIVING 4.30X5.10

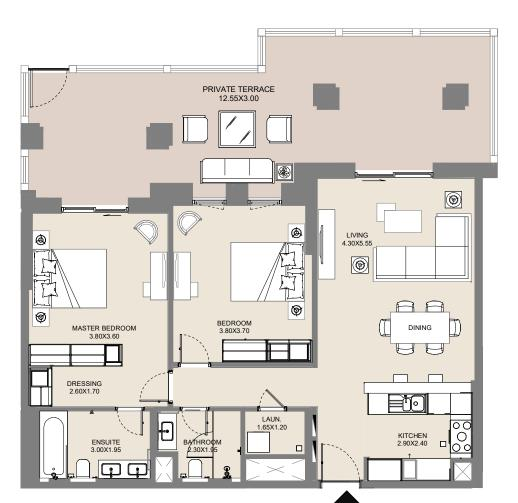
BEDROOM 3.60X4.30

APARTMENT TYPE A6

LEVELS:GR







UNIT No.	SUITE AREA		BALCONY AREA		TOTAL AREA	
G03	SQM	SQFT	SQM	SQFT	SQM	SQFT
G03	95.11	1023.76	46.73	503.00	141.84	1526.75

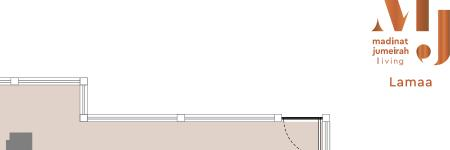


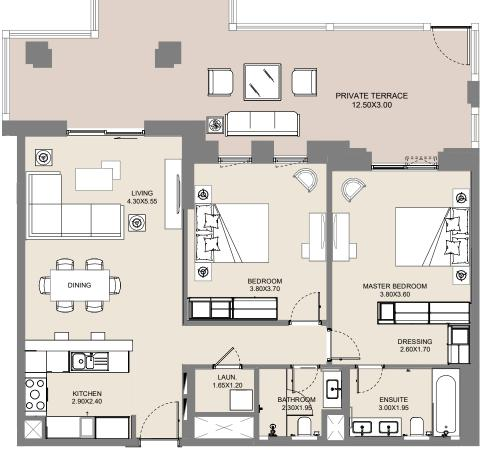
APARTMENT TYPE A1

LEVELS:GR



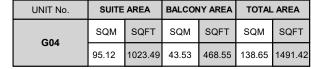






UNIT No.	SUITE AREA		BALCONY AREA		TOTAL AREA	
G04	SQM	SQFT	SQM	SQFT	SQM	SQFT
	95.12	1023.49	43.53	468.55	138.65	1491.42







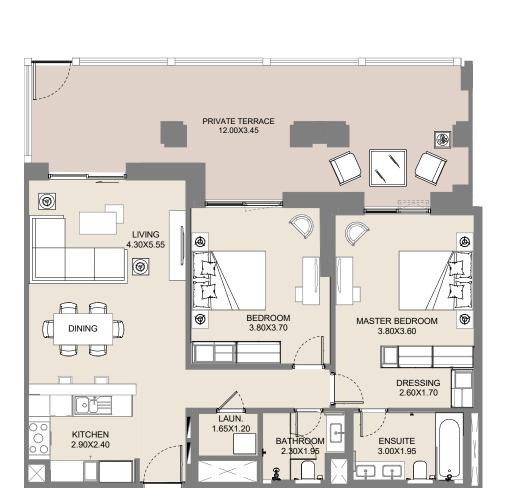


APARTMENT TYPE A1

LEVELS:GR







UNIT No.	SUITE	AREA	BALCON	IY AREA	TOTAL AREA	
G05	SQM	SQFT	SQM	SQFT	SQM	SQFT
	94.54	1017.62	41.54	447.13	136.08	1464.75



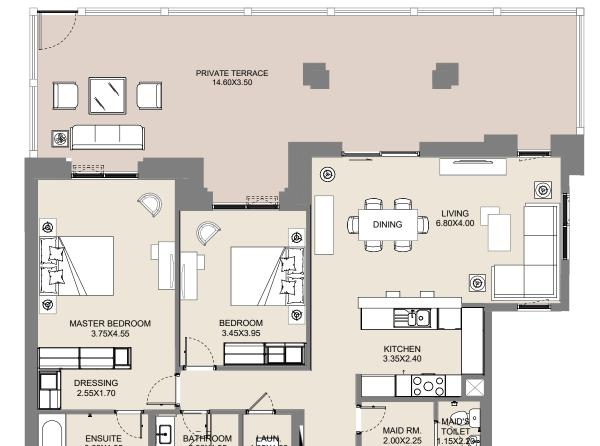
Lamaa

2 BEDROOM

APARTMENT TYPE B1 LEVELS:GR







UNIT No.	SUITE	AREA	BALCON	IY AREA	TOTAL AREA	
G08	SQM	SQFT	SQM	SQFT	SQM	SQFT
	112.07	1206.31	60.65	652.83	172.72	1859.14







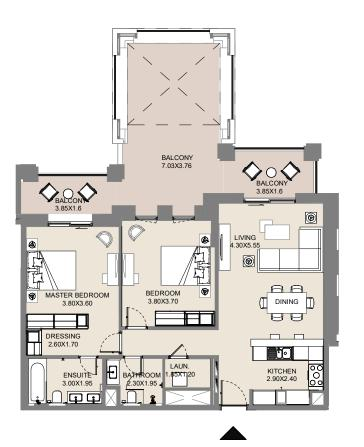
APARTMENT TYPE A5

LEVELS:1









	UNIT No.	SUITE AREA		BALCON	IY AREA	TOTAL AREA	
	105	SQM	SQFT	SQM	SQFT	SQM	SQFT
		95.11	1023.76	48.42	521.19	143.53	1544.94



2 BEDROOM

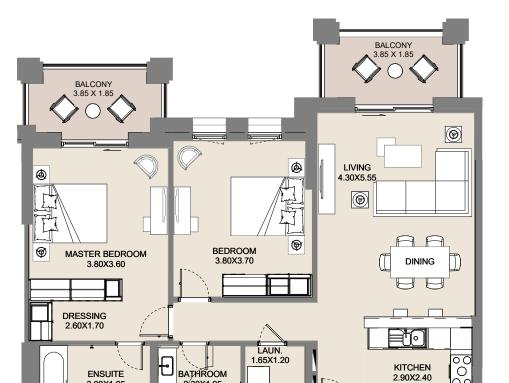
APARTMENT TYPE A6

LEVELS:1,2,3





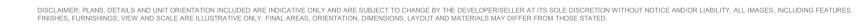




3.00X1.95

UNIT No.	SUITE AREA		BALCONY AREA		T	EA	
	SQM	SQFT	SQM	SQFT		SQM	SQFT
103-203-303	95.11	1023.76	15.14	162.97	Min.	110.25	1186.72
	95.11	1023.76	15.62	168.13	Max.	110.73	1191.89





APARTMENT TYPE A6

LEVELS:4







UNIT No.	SUITE AREA		BALCON	IY AREA	TOTAL AREA		
403	SQM	SQFT	SQM	SQFT	SQM	SQFT	
403	95.10	1023.65	15.78	169.85	110.88	1193.50	

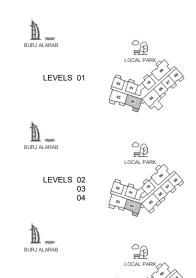


2 BEDROOM

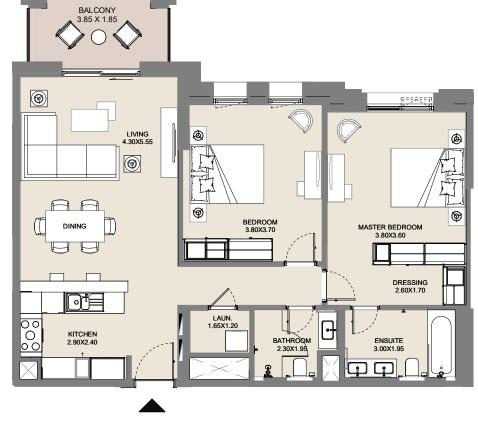
APARTMENT TYPE A1

LEVELS:1,2,3,4,5









UNIT No.	SUITE AREA		BALCONY AREA		TOTAL AREA		EA
104-204-304 404-504	SQM	SQFT	SQM	SQFT		SQM	SQFT
	95.12	1023.86	7.71	82.99	Min.	102.83	1106.85
	95.13	1023.97	8.18	88.05	Max.	103.31	1112.02





APARTMENT TYPE A1

LEVELS:6,7,8













UNIT No.	SUITE AREA		BALCONY AREA		T	OTAL ARI	EΑ
	SQM	SQFT	SQM	SQFT		SQM	SQFT
604-702-802	95.12	1023.86	8.38	90.20	Min.	103.50	1114.06
	95.13	1023.97	8.38	90.20	Max.	103.51	1114.17

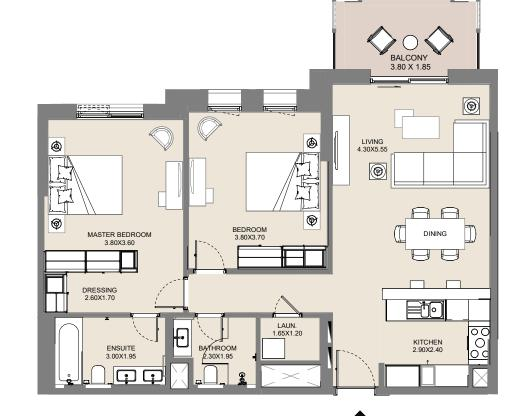


APARTMENT TYPE A1

LEVELS:5,6







	UNIT No.	SUITE AREA		BALCON	IY AREA	TOTAL AREA		
	503-603	SQM	SQFT	SQM	SQFT	SQM	SQFT	
		95.12	1023.86	8.38	90.20	103.50	1114.06	



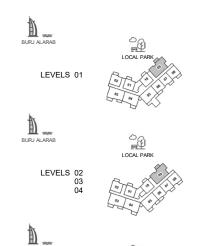




APARTMENT TYPE B1

LEVELS:1,2,3,4,5,6







	<u> </u>							
	UNIT No.	SUITE AREA		BALCONY AREA		TOTAL AREA		
	109-209-309 409-509-609	SQM	SQFT	SQM	SQFT		SQM	SQFT
		112.06	1206.20	7.62	82.02	Min.	119.68	1288.22
		111.94	1204.91	8.18	88.05	Max.	120.12	1292.96

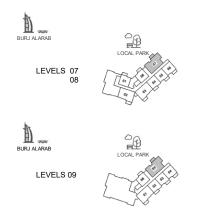
| III | MERAAS

2 - BEDROOM

APARTMENT TYPE B1

LEVELS:7,8,9







UNIT No.	SUITE AREA		BALCON	NY AREA	TOTAL AREA			
	SQM	SQFT	SQM	SQFT		SQM	SQFT	
	111.94	1204.91	8.38	90.20	Min.	120.32	1295.11	
	111.99	1205.45	8.38	90.20	Max.	120.37	1295.65	







APARTMENT TYPE A5

LEVELS:2,3,4







UNIT No.	SUITE	AREA	BALCON	IY AREA	TOTAL ARE		ĒΑ
	SQM	SQFT	SQM	SQFT		SQM	SQFT
205-305-405	95.18	1024.51	15.90	171.15	Min.	111.08	1195.66
	95.18	1024.51	16.00	172.22	Max.	111.18	1196.73



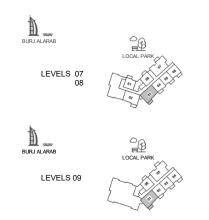
Lamaa

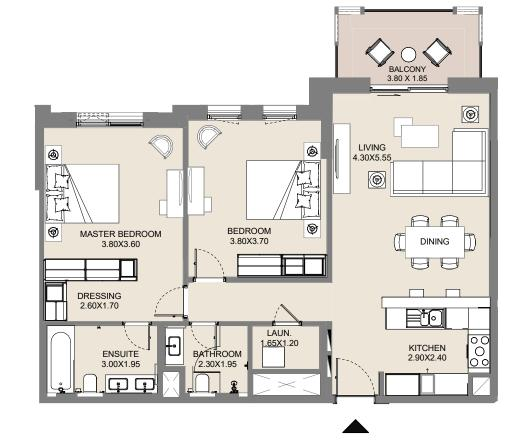
APARTMENT TYPE A4

LEVELS:7,8,9










UNIT No.	SUITE AREA		BALCON	IY AREA	TOTAL AREA		
702 902 004	SQM	SQFT	SQM	SQFT	SQM	SQFT	
703-803-901	94.94	1021.93	7.89	84.93	102.83	1106.85	





APARTMENT TYPE A5

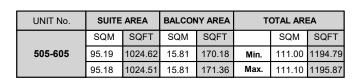
LEVELS:5,6















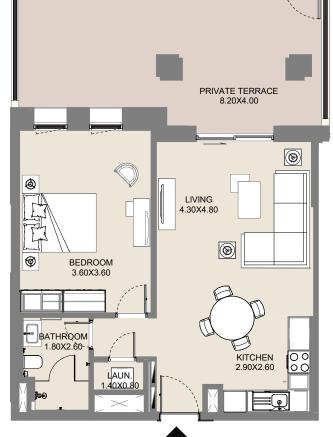
APARTMENT TYPE B1

LEVELS:GR











UNIT No.	SUITE AREA		BALCON	IY AREA	TOTAL AREA		
G01	SQM	SQFT	SQM	SQFT	SQM	SQFT	
GUI	62.26	670.16	33.13	356.61	95.39	1026.77	



Lamaa

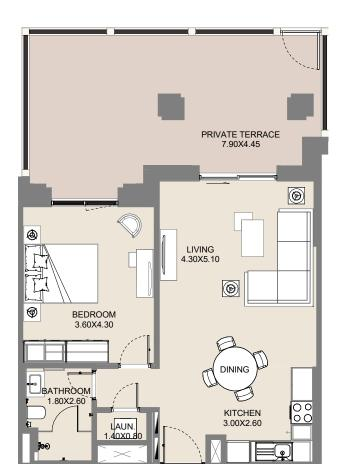
1 BEDROOM

APARTMENT TYPE A1

LEVELS:GR







UNIT No.	SUITE	AREA	BALCON	IY AREA	TOTAL AREA		
G02	SQM	SQFT	SQM	SQFT	SQM	SQFT	
G02	60.18	647.77	32.70	351.98	92.88	999.75	





APARTMENT TYPE A1

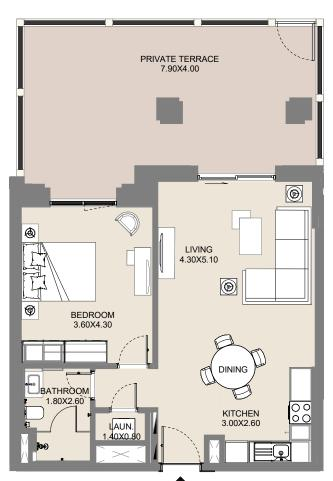
LEVELS:GR

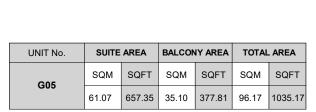




EVEL GR









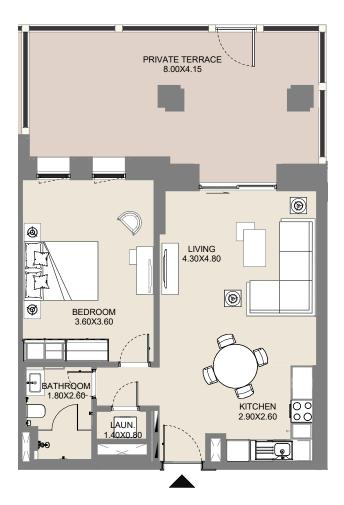
1 BEDROOM

APARTMENT TYPE B1

LEVELS:GR







UNIT No.	SUITE AREA		BALCONY AREA		TOTAL AREA	
G09	SQM	SQFT	SQM	SQFT	SQM	SQFT
909	62.41	671.78	31.54	339.49	93.95	1011.27

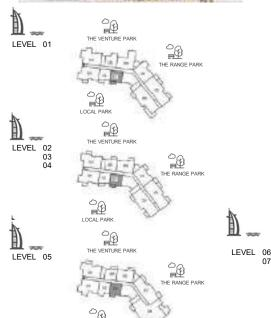


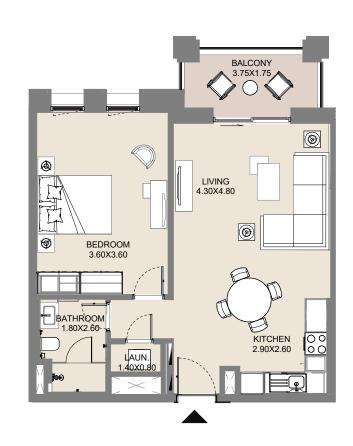


APARTMENT TYPE B1

LEVELS:1,2,3,4,5,6,7







UNIT No.	SUITE AREA		BALCONY AREA		TOTAL AREA		
101-201-301	SQM	SQFT	SQM	SQFT		SQM	SQFT
401-501-601	62.26	670.16	6.93	74.59	Min.	69.19	744.75
701	62.26	670.16	7.41	79.76	Max.	69.67	749.92



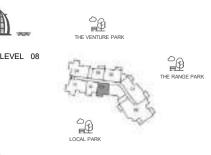
Lamaa

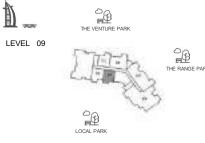
1 BEDROOM

APARTMENT TYPE B1

LEVELS:8,9









	BALCONY 3.80X1.90
BEDROOM 3.60X3.60 BATHROOM 1.80X2.60 1.40X0.80	LIVING 4.30X4.80 BINING KITCHEN 2.90X2.60
4	

UNIT No.	SUITE AREA		BALCONY AREA		TOTAL AREA		
	SQM	SQFT	SQM	SQFT		SQM	SQFT
801-901	62.13	668.76	7.58	81.59	Min.	69.71	750.35
	62.26	670.16	7.58	81.59	Max.	69.84	751.75

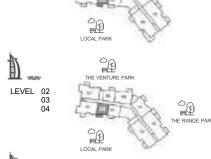


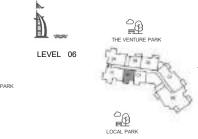
APARTMENT TYPE A1

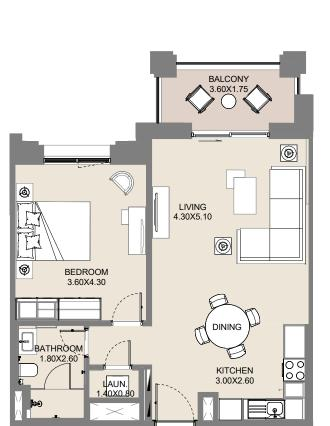
LEVELS:1,2,3,4,5,6,7

LEVEL 01











	UNIT No.	SUITE	AREA	BALCON	IY AREA	T	OTAL ARE	ĒΑ
	102-202-302 402-502-602	SQM	SQFT	SQM	SQFT		SQM	SQFT
		60.18	647.77	6.95	74.81	Min.	67.13	722.58
		60.32	649.28	7.42	79.87	Max.	67.74	729.15



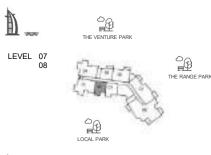
Lamaa

1 BEDROOM

APARTMENT TYPE A1

LEVELS:7,8,9









EIVING 4.30X5.10
BEDROOM 3.60X3.70 DINING
BATHROOM 1.80X2.60 LAUN 1.40X0.80 RITCHEN 2.90X2.60 O O

	UNIT No. SUIT		AREA	BALCONY AREA		TOTAL AREA		
	702-802-902	SQM	SQFT	SQM	SQFT		SQM	SQFT
		60.18	647.77	7.60	81.81	Min.	67.78	729.58
		60.45	650.68	7.60	81.81	Max.	68.05	732.48

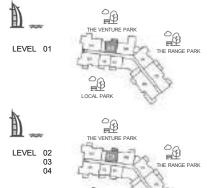




APARTMENT TYPE A1

LEVELS:1,2,3,4,5,6,7









UNIT No. SUITE AREA BALCONY AREA TOTAL AREA 105-205-305 405-505-605 705 61.07 657.35 7.04 7.578 Max. 68.11 7.33.13

4.30X5.10

BEDROOM 3.60X4.30

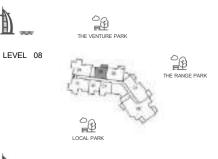


1 BEDROOM

APARTMENT TYPE A1

LEVELS:8,9









BeLgony 3.80X1.60
LIVING 4.30X5.10
3.60X3.70
DINING 1.80X2.60 1.80X2.60 1.40X0.80 1.40X0.80

UNIT No.	SUITE	AREA	BALCON	IY AREA	TOTAL AREA		
805-903	SQM	SQFT	SQM	SQFT	SQM	SQFT	
003-903	61.07	657.35	7.21	77.61	68.28	734.96	

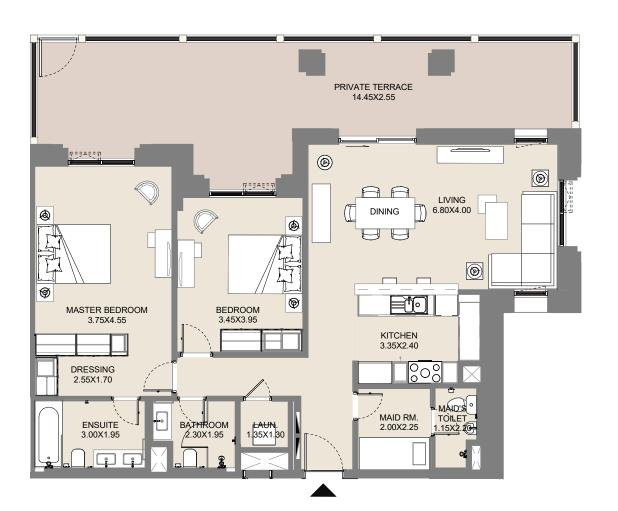


APARTMENT TYPE B1

LEVELS:GR







	UNIT No.	SUITE	AREA	BALCON	IY AREA	TOTAL AREA		
	G03	SQM	SQFT	SQM	SQFT	SQM	SQFT	
		111.41	1199.21	44.71	481.25	156.12	1680.46	



Lamaa

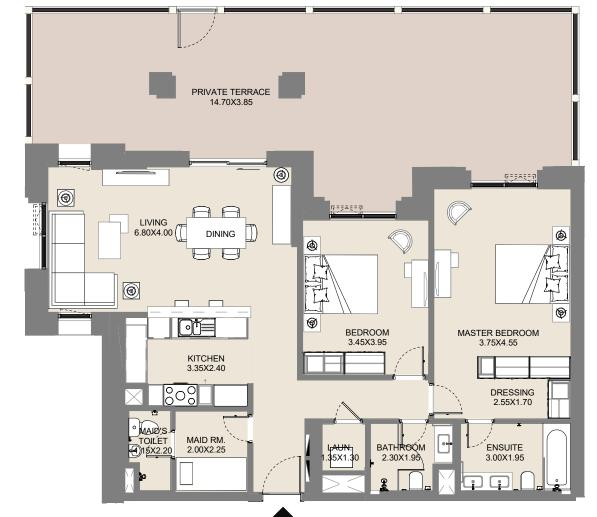
2 BEDROOM

APARTMENT TYPE B1

LEVELS:GR







	UNIT No.	SUITE	AREA	BALCON	IY AREA	TOTAL AREA		
	G04	SQM	SQFT	SQM	SQFT	SQM	SQFT	
		111.70	1202.33	65.49	704.93	177.19	1906.56	



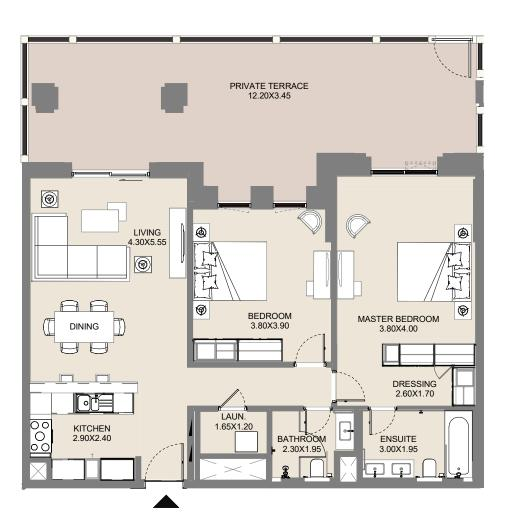


APARTMENT TYPE C1

LEVELS:GR







UNI	T No.	SUITE	AREA	BALCON	IY AREA	TOTAL AREA		
COS	SQM	SQFT	SQM	SQFT	SQM	SQFT		
	G06	98.50	1060.25	45.40	488.68	143.90	1548.93	



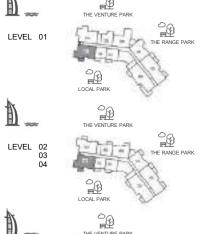
Lamaa

2 BEDROOM

APARTMENT TYPE B1

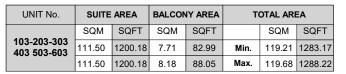
LEVELS:1,2,3,4,5,6











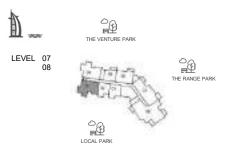


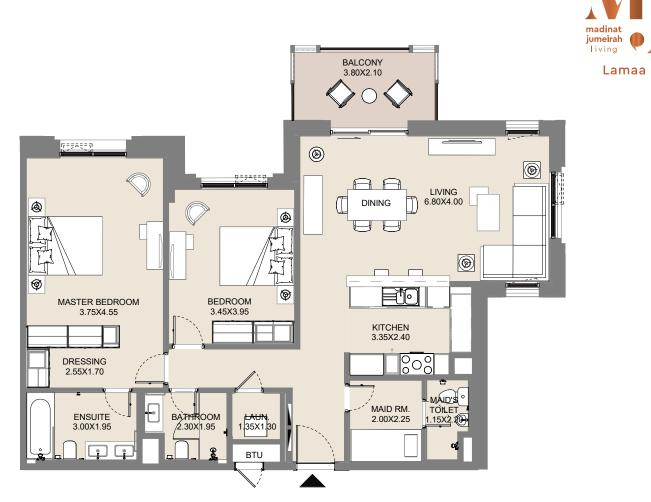


APARTMENT TYPE B1

LEVELS:7,8







	UNIT No.	SUITE AREA		BALCONY AREA		TOTAL AREA		
		SQM	SQFT	SQM	SQFT		SQM	SQFT
		111.38	1198.88	8.37	90.09	Min.	119.75	1288.98
		111.38	1198.88	8.38	90.20	Max.	119.76	1289.09

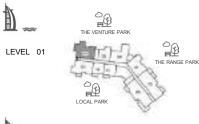


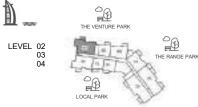
2 BEDROOM

APARTMENT TYPE B1

LEVELS:1,2,3,4,5,6

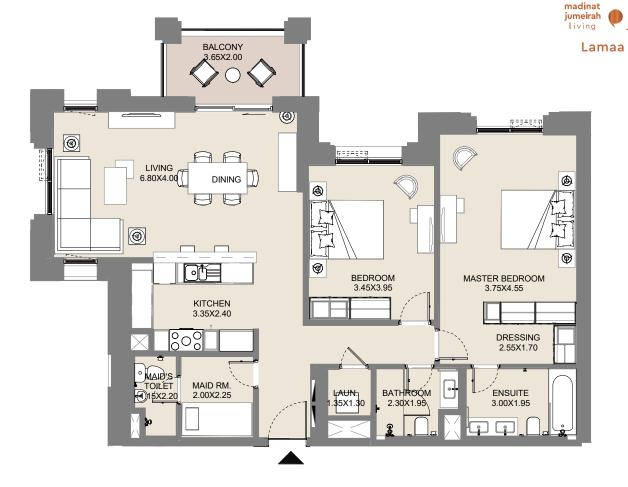












UNIT No.	SUITE AREA		BALCON	IY AREA	TOTAL AREA		
	SQM	SQFT	SQM	SQFT		SQM	SQFT
04-204-304 04-504-604	111.94	1204.91	7.71	82.99	Min.	119.65	1287.90
	111.77	1203.08	8.18	88.05	Max.	119.95	1291.13





APARTMENT TYPE B1

LEVELS:7,8





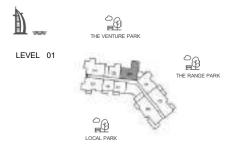


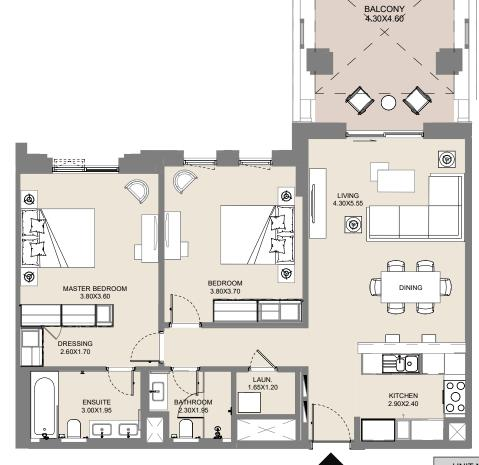
UNIT No.	SUITE AREA		BALCONY AREA		TOTAL AREA		
	SQM	SQFT	SQM	SQFT		SQM	SQFT
704-804	111.67	1202.01	8.38	90.20	Min.	120.05	1292.21
	111.74	1202.76	8.38	90.20	Max.	120.12	1292.96



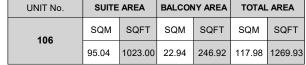
APARTMENT TYPE A1











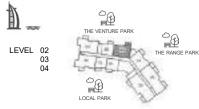




APARTMENT TYPE A1

LEVELS:2,3,4,5,6











AA MASTER BEDROOM 3.80X3.60 KITCHEN 2.90X2.40

UNIT No.	SUITE AREA		BALCONY AREA		TOTAL AREA		
	SQM	SQFT	SQM	SQFT		SQM	SQFT
206-306-406 506-606	94.98	1022.36	7.71	82.99	Min.	102.69	1105.35
	95.21	1024.83	7.71	82.99	Max.	102.92	1107.82



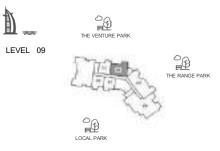
2 BEDROOM

APARTMENT TYPE A1

LEVELS:7,8,9









	BALCONY 3.60X1.92
MASTER BEDROOM 3.80X3.70 DRESSING 2.60X1.70 BATHROOM 2.30X1.95 LAUN. 1.65X1.20 BATHROOM 2.30X1.95	LIVING 4.30X5.55 DINING KITCHEN 2.90X2.40 O O

	UNIT No.	SUITE AREA		BALCON	IY AREA	TOTAL AREA		
		SQM	SQFT	SQM	SQFT		SQM	SQFT
	706-806-904	95.04	1023.00	7.89	84.93	Min.	102.93	1107.93
		95.14	1024.08	7.89	84.93	Max.	103.03	1109.01

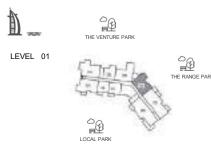




APARTMENT TYPE C1

LEVELS:1,2,3









LIVING 4.30X5.55 AA BEDROOM MASTER BEDROOM DINING 3.80X3.90 3.80X4.00 2.60X1.70 KITCHEN 2.90X2.40 3.00X1.95

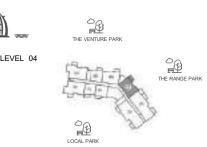
UNIT No.	SUITE AREA		BALCON	BALCONY AREA		TOTAL AREA		
	SQM	SQFT	SQM	SQFT		SQM	SQFT	
107-207-307	98.40	1059.17	7.72	83.10	Min.	106.12	1147.27	
	98.40	1059.17	8.20	88.26	Max.	106.60	1147.43	

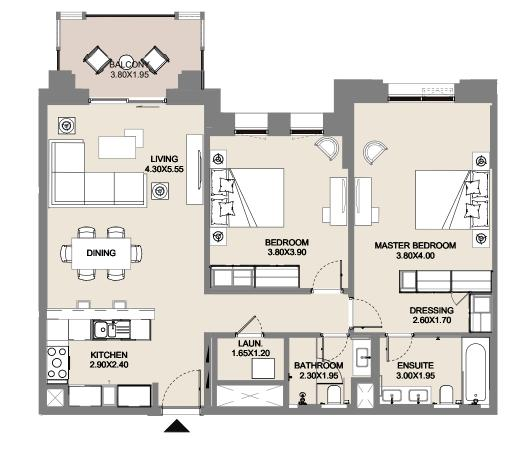


APARTMENT TYPE C1

LEVELS:4







UNIT No.	SUITE	AREA	BALCON	IY AREA	TOTAL AREA		
407	SQM	SQFT	SQM	SQFT	SQM	SQFT	
407	98.40	1059.17	8.08	86.97	106.48	1146.14	





APARTMENT TYPE B1

LEVELS:GR

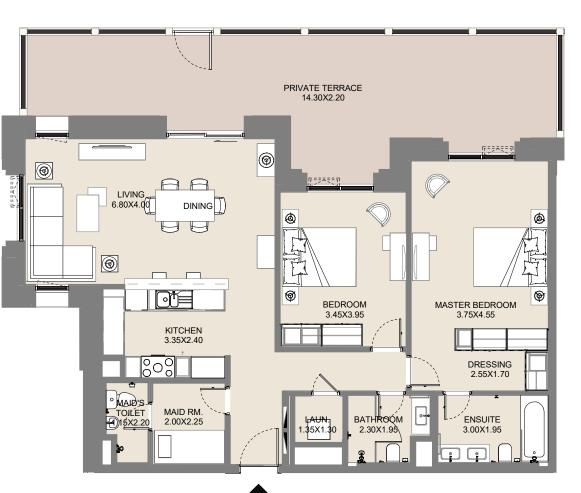












UNIT No.	SUITE AREA		BALCON	IY AREA	TOTAL AREA	
G08	SQM	SQFT	SQM	SQFT	SQM	SQFT
	111.36	1198.67	44.32	477.06	155.68	1675.7

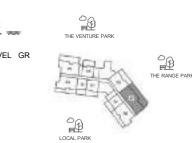
3 BEDROOM

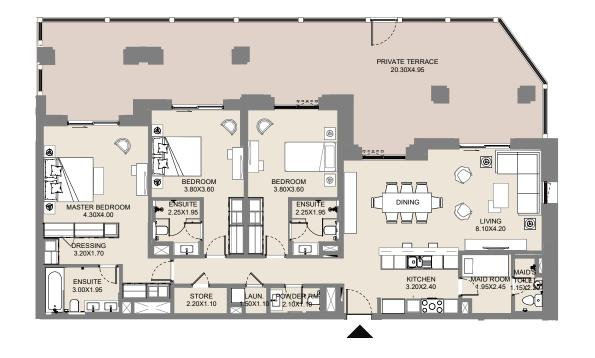
APARTMENT TYPE A2

LEVELS:GR










	UNIT No.	SUITE	AREA	BALCON	IY AREA	TOTAL AREA		
	G07	SQM	SQFT	SQM	SQFT	SQM	SQFT	
		154.01	1657.75	83.67	900.62	237.68	2558.37	



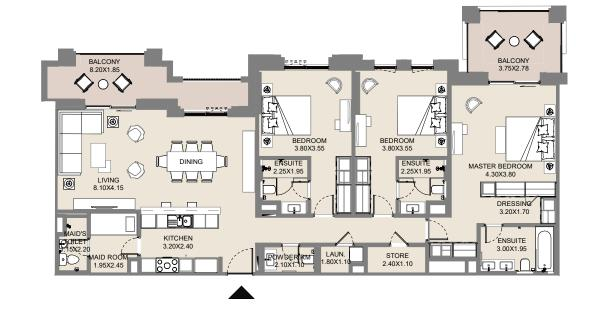


APARTMENT TYPE B1

LEVELS:5







	UNIT No.	SUITE AREA		BALCON	IY AREA	TOTAL AREA		
	507	SQM	SQFT	SQM	SQFT	SQM	SQFT	
		154.30	1660.87	24.77	266.62	179.07	1926.49	



Lamaa

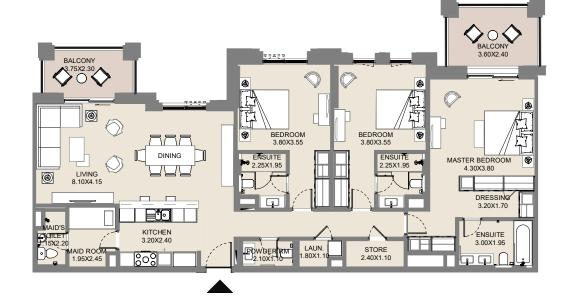
3 BEDROOM

APARTMENT TYPE B1









	UNIT No.	SUITE AREA		BALCON	IY AREA	TOTAL AREA		
	607	SQM	SQFT	SQM	SQFT	SQM	SQFT	
		154.27	1660.55	18.28	196.76	172.55	1857.31	



APARTMENT TYPE C1

LEVELS:1



3 BEDROOM

APARTMENT TYPE C1

LEVELS:2,3

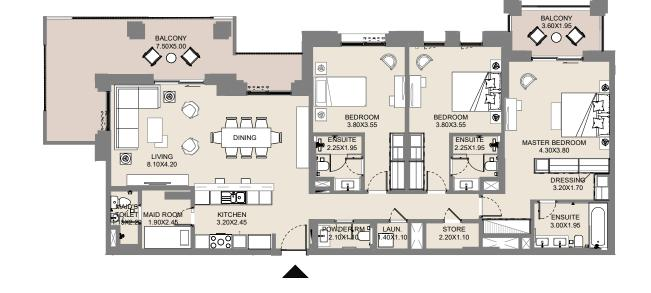






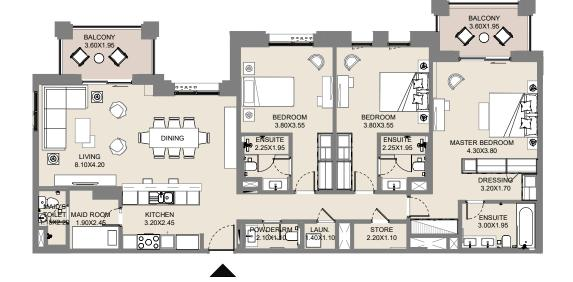












UNIT No.	SUITE AREA		BALCON	IY AREA	TOTAL AREA		
100	SQM	SQFT	SQM	SQFT	SQM	SQFT	
109	154.53	1663.35	37.16	399.99	191.69	2063.33	



UNIT No.	SUITE AREA		BALCON	IY AREA	TOTAL AREA	
209-309	SQM	SQFT	SQM	SQFT	SQM	SQFT
209-309	154.43	1662.27	16.32	175.67	170.75	1837.94



APARTMENT TYPE C1

LEVELS:4



3 BEDROOM

APARTMENT TYPE B1

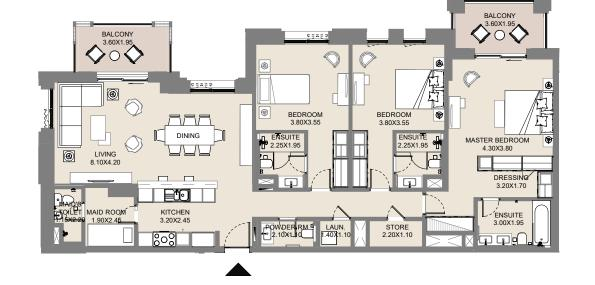






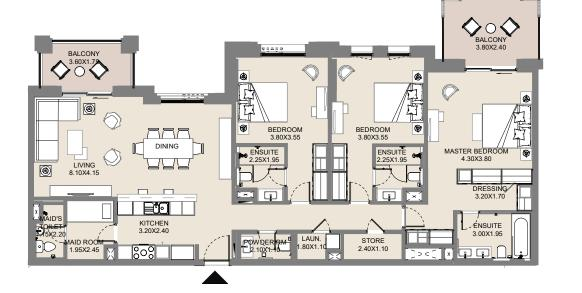












UNIT No.	SUITE AREA		BALCON	IY AREA	TOTAL AREA		
400	SQM	SQFT	SQM	SQFT	SQM	SQFT	
409	154.43	1662.27	16.52	177.82	170.95	1840.09	



	UNIT No.	SUITE	SUITE AREA		IY AREA	TOTAL AREA	
	707	SQM	SQFT	SQM	SQFT	SQM	SQFT
		154.27	1660.55	18.54	199.56	172.81	1860.1

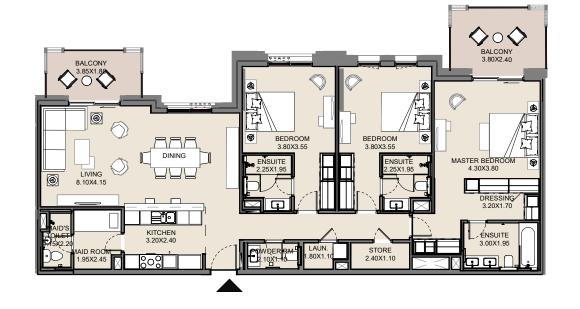


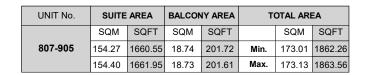
APARTMENT TYPE B1

LEVELS:8,9











Lamaa

4 BEDROOM

APARTMENT TYPE A2









	UNIT No.	SUITE AREA		BALCON	IY AREA	TOTAL AREA	
	108	SQM	SQFT	SQM	SQFT	SQM	SQFT
		154.01	1657.75	26.54	285.67	180.55	1943.42



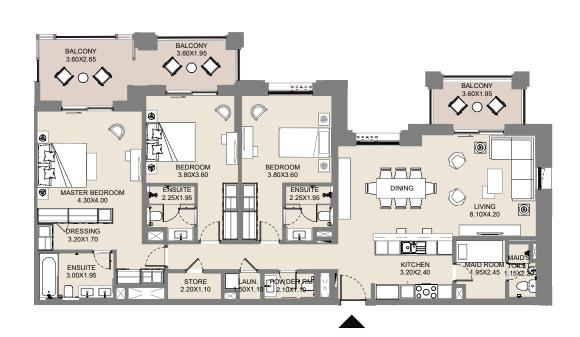


APARTMENT TYPE A2

LEVELS:4







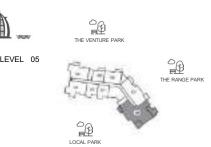
	UNIT No.	SUITE AREA		BALCON	IY AREA	TOTAL AREA		
	408	SQM	SQFT	SQM	SQFT	SQM	SQFT	
		154.01	1657.75	27.83	299.56	181.84	1957.31	



APARTMENT TYPE D1

LEVELS:5













APARTMENT TYPE D1

LEVELS:6,7







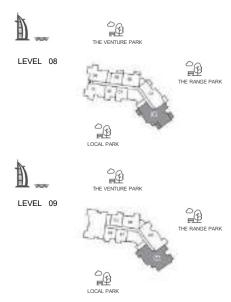
SUITE AREA BALCONY AREA TOTAL AREA SQM SQFT SQM SQFT 232.33 | 2500.78 | 26.65 | 286.86 | Min. 258.98 2787.64 232.67 | 2504.44 | 26.54 | 285.67 | **Max.** | 259.21 | 2790.1

4 BEDROOM

APARTMENT TYPE D1

LEVELS:8,9









Lamaa



TOTAL AREA

Max. 259.26 2790.65

SQM SQFT



APARTMENT TYPE A2

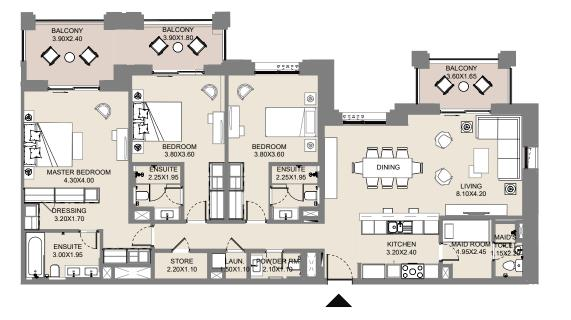
LEVELS:2,3











UNIT No.	SUITE AREA		BALCONY AREA		TOTAL AREA		
	SQM	SQFT	SQM	SQFT		SQM	SQFT
208-308	154.01	1657.75	27.58	296.87	Min.	181.59	1954.62
	154.01	1657.75	28.05	301.93	Max.	182.06	1959.68



